PRACTICAL ORGANIC CHEMISTRY

Β¥

JULIUS B. COHEN, PH.D., B.Sc.

PROFESSOR OF ORCANIC CHEMISTRY, THE UNIVERSITY, LEEDS AND ASSOCIATE OF THE OWENS COLLEGE

MACMILLAN AND CO., LIMITED ST. MARTIN'S STREET, LONDON R:CHARD CLAY AND SONS, LIMITED, ENEAD STREET HILL, E.C., AND BUNGAY, SUFFOLK.

> First Edition, 1900. Reprinted 1904, 1907. Second Edition, 1908, 1910.

PREFACE TO THE FIRST EDITION

THE present volume is an enlarged edition of that published in 1887, and has been completely rewritten. The preparations have all been carefully revised, some of the former ones omitted and many new ones introduced. The chief additions are the introductory chapters on organic analysis and molecular weight determinations, and an extension of the appendix.

The book does not aim at being a complete laboratory guide, but is intended to provide a systematic course of practical instruction, illustrating a great variety of reactions and processes with a very moderate outlay in materials and apparatus.

The objection may be raised that the detailed description of processes makes no demand upon a student's resourcefulness or ingenuity. It must be remembered, however, that the manipulative part of organic chemistry is so unfamiliar to the elementary student that he requires minute directions in order to avoid waste of time and material. Until he has acquired considerable practical skill he cannot accomplish the experimental work requisite for research, and repeated failures will be apt to destroy his confidence in himself.

To satisfy, to a legitimate extent, the prejudices of certain examining bodies, who still adhere to the old system of testing a student's knowledge of practical organic chemistry by means of the qualitative analysis of certain meaningless mixtures, the special tests for some of the more common organic substances have been inserted. At the same time, an attempt has been made at the end of the appendix to systematise the analysis of organic substances on a broader and therefore more rational basis.

The present occasion seems opportune to direct attention to the fact that one of the most familiar, most readily procurable and most cheaply produced of all organic inaterials is placed beyond the reach of many students by the heavy duty levied upon it. May I, in the name of teachers of organic chemistry, appeal to the Board of Inland Revenue, on behalf of scientific and technical education, to provide institutions for higher education in science with a limited quantity of pure alcohol free of duty, thereby placing schools of chemistry in this country in the same position as those on the Continent?

In conclusion I desire to thank Dr. J. McCrae, who has written the section on Ethyl Tartrate and the use of the Polarimeter, Dr. T. S. Patterson, who has been kind enough to look over the proofs, and Mr. H. D. Dakin, who has given me substantial assistance in the practical work of revision.

J. B. COHEN.

THE YORKSHIRE COLLEGE,

October, 1900.

PREFACE TO THE SECOND EDITION

IN the former edition attention was drawn to certain drawbacks which accompanied the study of practical organic chemistry, among which the heavy duty on alcohol and the unsatisfactory nature of the practical tests demanded by public examining bodies were specially emphasised.

Teachers and students alike must welcome the changes which have since taken place. An excise duty on alcohol used in the laboratory is no longer exacted from students of science, and substantial reforms have been introduced into practical examinations.

One important feature in some of the new examination regulations is the recognition of the candidate's signed record of laboratory work. We are, in fact, beginning to discover an inherent defect in practical chemistry as an examination subject, namely, its resistance to compression into a compact and convenient examination form.

The old and drastic method by which chemistry was made to fit into a syllabus consisted in cutting out the core of the subject, or in other words, in removing all the processes which demanded time, skill, and some intelligence, and in reducing the examination to a set of exercises in a kind of legerdemain. This process has been to a large extent abandoned, but a residuum of it still remains. It is to be hoped that the kind of practical examination in organic chemistry, which consists in allotting a few hours to the identification of a substance selected from a particular list, will in time be superseded or accompanied by a scheme encouraging candidates to show, in addition to their note-books, evidence of skill and originality, as, for example, in submitting specimens of new or rare preparations, or in presenting an account of some small investigation.

The present edition is much enlarged and contains new preparations, reactions and quantitative methods, all of which have been carefully revised. My object has been not to follow any particular syllabus, but to present a variety of processes from which a selection may be made to suit the special needs of different students.

My thanks are due to Mr. Joseph Marshall, B.Sc., and several of my senior students, for their assistance in the work of revision.

J. B. COHEN

THE UNIVERSITY, LEEDS. July, 1908.

viii

CONTENTS

.

ORGANIC ANALYSIS—					PAGE
Qualitative examination					I
Carbon and Hydrogen			4		I
Nitrogen					2
The Halogens					3
Sulphur,		4			3
Phosphorus					3
Quantitative estimation					4
Carbon and Hydrogen					4
Nitrogen					13
The Halogens					22
Sulphur					28
Determination of molecular weight .					28
Vapour density method					29
Cryoscopic or Freezing-point metho					32
Ebullioscopic or Boiling-point meth					37
Molecular weight of acids ,					43
Molecular weight of bases					46
PREPARATIONS-					
General remarks					47
Purification of spirit					48
Ethyl alcohol					
Potassium ethyl sulphate					
Crystallisation					52
Ethyl bromide					

|--|

Preparations-	PAGE
Dehydration of liquids	56
Determination of specific gravity	56
, boiling-point	58
Ether	59
Purification of commercial ether	61
Ethylene bromide	63
Acetaldehyde	64
Methyl alcohol	67
Methyl iodide	68
Amyl alcohol	69
Amyl nitrite	69
Acetone	69
Chloroform	70
Acetoxime	71
Melting-point determination	72
Acetic acid	74
Acetyl chloride	74
Acetic anhydride	76
Acetamide	77
Heating under pressure	78
Acetonitrile	79
Methylamine hydrochloride (Hofmann's reaction)	80
Ethyl acetate	81
Ethyl acetoacetate	83
Distillation in vacuo	84
Monochloracetic acid	87
Monobromacetic acid	89
Glycocoll	90
Glycocoll ester hydrochloride	. 92
Preparation of hydrogen chloride	93
Diazoacetic ester	94
Diethyl malonate	96
Ethyl malonic acid	97
Chloral hydrate	99
Trichloracetic acid	99
Oxalic acid	≹00

CONTENI	гS
---------	----

PREPARATIONS-	
Methyl oxalate	IOI
Glyoxylic and Glycollic acids	102
	104
Glycerol	(06
	106
	(07
	100
	110
NL 1 1 1 1 1 1	111
	112
	113
	(14
	115
	116
· · · · · · · · · · · · · · · · · · ·	122
	123
Pyruvic acid	124
Citric acid	121
Citraconic and Mesaconic acid	125
Urea	126
Thiocarliamide	128
Uric acid	128
Alloxantin	129
Alloxan	GÓ
Caffeine	131
Creatine	(32
Tyrosine and Leucine (E. Fischer's ester method)	133
	135
Grape sugar	136
Purification of Benzene	136
Fractional distillation	136
Bromolienzene	140
Ethyl benzene	141
Nitrobenzene	:42
Azoxybenzene	143
Electrolytic reduction of Nitrobenzene	144

CONT	ΕN	ΓS
------	----	------------

.....

.....

PREPARATIONS-	¢A¢E
Azobenzene	145
Electrolytic reduction of Nitrobenzene	145
Hydrazobenzene	146
Benzidine.	148
Phenylhydroxylamine	148
Nitrosobenzene	149
p-Aminophenol	149
Aniline	149
Acetanilide	151
p-Bromacetanilide	152
p-Nitraniline	153
m-Dinitrobenzene	154
<i>m</i> -Nitraniline	I 54
<i>m</i> -Phenylenediamine	155
Dimethylaniline	156
p-Nitrosodimethylaniline	157
Thiocarbanilide	159
Phenyl thiocarbimide	160
Triphenylguanidine	100
Diazobenzene sulphate	101
	163
<i>p</i> -Cresol	164
p-Chlorotoluene	165
<i>p</i> -Chlorobenzoic acid	166
	167
	168
Tolyliodochloride	169
Iodosotoluene	169
p-Tolylcyanide	169
p-Toluic acid	170
Terephthalic acid	171
Diazoaminobenzene	171
Aminoazobenzene	172
Phenylhydrazine	173
Phenyl methyl pyrazolone (Knorr's reaction)	175
Sulphanilic acid	175

xii

CONTENTS

PREPARATIONS-	E
Methyl orange	
Potassium benzene sulphonate	7
Benzenesulphonic chloride	
Benzene sulphonamide	9
Phenol	-
Anisole	-
Hexahydrophenol (Sabatier and Senderens' reaction) . 18	Î
ρ - and p -Nitrophenol	
Picric acid	
Phenolphthalein	
Fluorescein and Eosin	
Salicylaldehyde and p-Hydroxybenzaldehyde (Reimer's	
reaction)	8
Salicylic acid (Kolbe's reaction)	S
Quinone and Quinol	
Benzyl chloride	4
Benzyl alcohol	•
Benzaldehyde	5
α - and β -Benzaldoximes	7
Benzoic acid	9
Nitro-, Amino-, and Hydroxy-benzoic acid	S
m-Bromobenzoic acid	I
Benzoin	2
Benzil	3
Benzilic acid	3
Cinnamic acid (Perkin's reaction)	4
Hydrocinnamic acid	4
Mandelic acid	5
Phenyl methyl carbinol (Grignard's reaction) 20	
Benzoyl chloride	8
Benzamide	9
Ethyl benzoate	9
Quantitative hydrolysis of ethyl benzoate 21	0
Acetophenone (Friedel-Crafts' reaction) 21	
Acetophenoneoxime	I
Acetophenonesemicarbazone	

.....

PREPARATIONS -	
Beckmann's reaction	
Benzoylacetone (Claisen's reaction	· · · ·
Diphenylmethane	,
Triphenylmethane	۰
Malachite green	
Naphthalene	
Phthalic acid	
8-Naphthalenesulphonate of sodium and a solution	11
β -Naphthol	11 a
Estimation of methoxyl (Zeisel's method)	•• 、
" " acctoxyl (A. G. Perkin's method	۰.
" "hydroxyl (Tschngaeti – method	
Naphthol yellow	
Anthraquinone	
Anthraquinone β -monosulphonate of soulous.	12.1
Alizarin	
Isatin from indigo	· · .
Quinoline	
Quinine sulphate from cinchona bark	• • • • •
Phenylmethyltriazole carboxybe as al	· ·
APPENDIX. Notes on the Preparations	۰ ز
Hints on the Investigaton of $\mathrm{Degane}(St_0)$ ($\mathrm{And}(St_0)$	
TABLES	÷
INDEX	

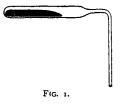
siv

ORGANIC ANALYSIS

Qualitative Examination.

Carbon and Hydrogen.-Carbon compounds are frequently inflammable, and when heated on platinum foil take fire or char and burn away. A safer test is to heat the substance with some easily reducible metallic oxide, the oxygen of which forms carbon dioxide with the carbon present. Take a piece of soft glass tube about 13 cm. (5 in.) long, and fuse it together at one end. Heat a gram or two of fine copper oxide in a

porcelain crucible for a few minutes to drive off the moisture, and let it cool in a desiccator. Mix it with about one-tenth of its bulk of powdered sugar in a mortar. Pour the mixture into the tube, the open end of which is now drawn out into a wide capillary and pen; at the same time into the form shown in Fig. 1. This is done by



shaking down the mixture to the closed end and revolving the tube in the blow-pipe flame about 21 cm. (I in.) beyond the mixture until it is thoroughly softened. The tube is then removed from the flame, drawn out gently and bent. Make a file scratch across the end of the capillary and break it. When the tube is cold tap it horizontally at the edge of the bench, so as to form a free channel above the mixture. Suspend it by a COHEN'S ADV. P. O. C.

copper wire to the ring of a retort stand, and let the open end dip into lime or baryta water. Heat the mixture gently with a small flame. The gas which bubbles through the lime water turns it milky. Moisture will also appear on the sides of the tube, which, provided that the copper oxide has been thoroughly dried beforeliand, indicates the presence of hydrogen in the compound. Gases, or volatile substances like ether and alcohol, cannot, of course, be examined in this way; but an apparatus must be arranged so that the gas or vapour is made to pass over a layer of red hot copper oxide and then through the lime water.

Nitrogen,-Many organic nitrogen compounds when strongly heated with soda-line give off their nitrogen in the form of ammonia. Grind up a fragment of cheese or a few crystals of urea with 5 to 6 times its weight of soda-lime, pour the mixture into a small test-tube (preferably of hard glass) and cover it with an equally thick layer of soda-lime. Heat strongly, beginning at the top layer. Ammonia is evolved and can be detected by the smell, or by holding a piece of moistened red litmus paper at the mouth of the tube. When nitrogen is present in direct combination with oxygen, as in the nitro- and azoxy-compounds, aminonia is not evolved. The following general method is applicable to all compounds and is therefore more reliable. The compound is heated with metallic potassium or sodium when potassium or sodium cyanide is formed. The subsequent test is the same as for cyanides. Pour about 10 c.c. of distilled water into a small beaker. Place a fragment of the substance in a small test-tube along with a piece of metallic potassium or sodium the size of a coffee bean, and heat them at first gently until the reaction subsides, and then strongly until the glass is nearly red-hot. Then place the hot end of the tube in the small beaker of water. The glass crumbles away, and any residual potassium is decomposed with a bright flash, all the cyanide rapidly goes into solution, whilst a quantity of carbon remains suspended in the liquid. Filter through a small filter into a testtube. Add to the clear solution a few drops of ferrous sulphate solution, and a drop of ferric chloride, hoil up for a minute, cool under the tap, and acidify with dilute hydrochloric acid. A precipitate of Prussian blue indicate; the

2

presence of nitrogen. If the liquid has a blue colour, let it stand for an hour and examine it again for a precipitate. If no precipitate appears and the solution remains of a clear yellowish-green colour, no nitrogen is present.

If sulphur is present, an excess of alkali metal must be used to prevent the formation of sulphocyanide.

The Halogens.-Many halogen compounds impart a green fringe to the outer zone of the non-luminous flame. A more delicate test is to heat the substance with copper oxide (Beilstein). Heat a fragment of copper oxide, held in the loop of a platinum wire, in the outer mantle of the non-luminous flame until it ceases to colour the flame green. Let it cool down a little and then dust on some halogen compound (bromacetanilide will serve this purpose, see Prep. 55, p. 152). Now heat again. A bright green flame, accompanied by a blue zone immediately round the oxide, indicates the presence of a halogen. The halogen in the majority of organic compounds is not directly precipitated by silver nitrate. Only those compounds which, like the hydracids and their metallic salts, dissociate in solution into free ions give this reaction. If. however, the organic compound is first destroyed, and the halogen converted into a soluble metallic salt, the test may be applied. Heat the substance with a fragment of metallic sodium or potassium as in the test for nitrogen, p. 2. The test-tube whilst hot is placed in cold water, the alkaline solution filtered, acidified with dilute nitric acid and silver nitrate solution added. A curdy, white or yellow precipitate (provided no cyanide is present), indicates a halogen. If a cyanide is present, boil with nitric acid until the hydrogen cyanide is expelled and add silver nitrate.

Sulphur.—The presence of sulphur in organic compounds may be detected by heating the substance with a little metallic sodium or potassium. The alkaline sulphide, when dissolved in water, gives a violet colouration with a solution of sodium nitroprusside. Heat a fragment of gelatine with a small piece of potassium in a test-tube until the bottom of the tube is red hot, and place it in a small heaker of water as described in the test for nitrogen (p. 2). Filter the liquid and add a few drops of sodium nitroprusside solution.

Phosphorus.—The presence of phosphorus is ascertained

by heating the substance strongly with magnesium powder and moistening the cold product with water. Magnesium phosphide is formed and is decomposed by the water, giving phosphine which is readily detected by its smell.

Quantitative Estimation.

Carbon and Hydrogen.—The principle of the method is that described under *qualitative examination*, but the substance and the products of combustion, viz., carbon dioxide and water, are weighed. The following apparatus is required.

I. An Erlenmeyer or other form of Combustion Furnace.— The usual length is 80–90 cm. (31–35 in.), and it is provided with 30 to 35 burners. Flat flame burners are undesirable.

2. A Drying Apparatus.—A form of drying apparatus which is easily fitted together is shown in Fig. 2. It consists of four

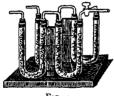
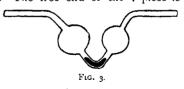


FIG. 2.

large U-tubes arranged side hy side in pairs. The U-tubes are mounted upon a wooden stand with two uprights, to which the two pairs of tubes are wired. The first of each pair is filled with soda-lime, and the second with pumice soaked in concentrated sulphuric acid. Each soda-lime tube is connected with a sulphuric acid tube

by well-fitting rubber corks and a bent glass tube. The two other limbs of the sulphuric acid U-tubes are joined by a threeway-tap forming a T-piece. The free end of the T-piece is

attached to a small bulb tube, Fig. 3, containing a drop of concentrated sulphuric acid to mark the rate at which the bubbles are passing through the drong, apparatus. The



bally tube is connected with the combustion tube by a short piece of rubber tubing and a short glass tube, which passes through a rubber cork fixed in the end of the combustion tule. The rubber 'tubing carries a screw-clip. The open ends of the soda-lime U-tubes are closed with rubber corks, through which pass bent glass tubes. One of these glass tubes is connected by rubber tubing to an oxygen gas-holder or to a cylinder of compressed oxygen, which must be furnished with an automatic regulating valve, and the other glass tube is attached to a gas-holder containing air. By turning the threeway tap, either oxygen or air may be supplied to the combustion tube.

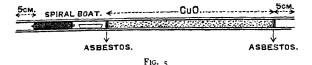
3. A Combustion Tube of Hard Glass.—It should be about 13 mm. inside diameter, and the walls not more than 1.5 mm. thick. Its length should be such that it projects at least 5 cm. (2 in.) beyond the furnace at either end. After cutting the required length, the ends of the tube are carefully heated in the flame until the sharp edges are just rounded. The tube is filled as follows. Push in a loose asbestos plug about 5 cm. (2 in.) from




one end. This end, to which the calcium chloride tube and potash apparatus are subsequently attached, may be called the front end. Pour in coarse copper oxide at the opposite end and shake it down to the plug until there is a layer about two-thirds the length of the tube. Keep the oxide in position by another plug of asbestos ; see that the plugs are not rammed too tight. Make a roll of copper gauze about 13 cm. (5 in.) long to slide easily into the back end of the combustion tube. This is done by rolling the gauze tightly round a stout copper wire until the requisite thickness is obtained. The projecting ends of the wire are then bent over into hooks as shown in Fig. 4. This roll, or spiral, as it is usually called, is subsequently oxidised. It is pushed into the tube or withdrawn as occasion requires by a piece of hooked wire. The combustion tube is placed on a layer of asbestos in the iron trough of the furnace. The arrangement of the tube with boat and spiral is shown in Fig. 5.

4. A Straight Calcium Chloride Tube.—It is inserted through a rubber cork and fixed in the front end of the combustion tube when the latter is not in use, as copper oxide is very hygroscopic, and it is necessary to protect it from the moisture in the air.

5. A Potash Apparatus.—Several forms of potash apparatus are made; that of Geissler (Fig. 6), and Classen (Fig. 7) being perhaps most commonly employed. The latter has the advantage of being very light. The removable side tube is filled with granulated calcium chloride or soda-lime, with a plug of cotton wool at each end. The bulbs of the apparatus are filled



with a strong solution of caustic potash containing 25 grams of potash to 50 c.c. of water. This is done as follows. Remove the soda-lime tube and attach in its place a piece of rubber tubing. This serves as a mouthpiece. Pour the potash solution into a basin and dip the other end of the potash apparatus under the liquid. Suck at the rubber tube until the quantity appears sufficient to fill the bulbs. Remove the potash solution and continue to suck until the solution is transferred to the bulbs. The bulbs should be nearly filled. In the case of Classen's apparatus, the liquid should stand half an inch deep in the bottom of the apparatus outside the lowest bulb.



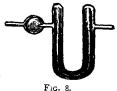
Wipe the potash solution from the outside and inside of the inlet tube of the apparatus with filter paper. Smear a thin film of vaseline on the ground end of the soda-lime tube before replacing it, and fit to the open ends of the apparatus, stoppers of rubber and glass rod, which are not removed, except when the apparatus is in use. As the potash apparatus has to be

6

refilled after every two combustions, it is advisable to keep a little stock of solution in a bottle fitted with an ordinary cork.

6. A Calcium Chloride \bigcup -Tube.—The form of calcium chloride tube is shown in Fig. 8. It is fitted with sieved calcium chloride to within $2\frac{1}{2}$ cm. (1 in.) of the

side pieces, and then with coarser pieces to within $\frac{1}{2}$ cm. ($\frac{1}{4}$ in.). Place a small plug of cotton wool in both limbs above the chloride to keep it in position. Two well-fitting corks, cut off level with the glass and coated with sealing-wax, produce an effective air-tight stopper to the open limbs, but it is preferable to seal



them in the blow-pipe flame. The sealing requires a little skill. Carefully wipe off any chloride dust which may have adhered to the open ends of the two limbs. Cork up one limb and stopper one of the side tubes. Attach a short piece of rubber tubing to the other side tube to serve as a mouthpiece. Now soften the end of the open limb in a small blow-pipe flame, and at the same time heat the end of a short piece of glass rod. With the hot end of the rod gather up the edges of the open limb, and whilst rotating the limb backwards and forwards in the flame, draw it out and seal it up. If successful, the appearance of the tube is that shown in Fig. 9. The blob of glass is heated in a small flame, and, by gently blowing and re-heating



and blowing again, the blob can be removed, and, finally, by using a rather larger flame, heating and blowing alternately, the end is neatly rounded.

7. A Porcelain or, preferably, a Platinum Boat.—See that it slips easily into the combustion tube. The boat is kept in a desiccator

on a flat cork or support made of glass rod when not in use.

Preparation of the Tube.—Before starting the combustion it is necessary to clean and dry the combustion tube. This is effected by heating the whole length of the tube containing the copper oxide and spiral graduaily to a dull red heat, and passing through it a slow stream of dry oxygen from the gas-holder or cylinder. As soon as a glowing chip is ignited at the front end and the moisture, which at first collects there, has disappeared, the gas jets are turned down and finally extinguished. The oxygen is then stopped, and the straight calcium chloride tube inserted into the open end of the tube.

Preliminary Operations.-Grind up a little pure oxalic acid, and carefully weigh out 0'15 to 0'2 gram (not more) in the boat. Weigh also the calcium chloride tube and potash apparatus without stoppers or other accessories. The side tube of the calcium chloride tube, which carries the bulb, is attached directly to the combustion tube with a rubber cork. This cork should be carefully selected, and should exactly fit the combustion tube. The bore hole should be small and smooth and it is advisable to dust it with graphite or coat it with a film of vaseline to prevent the rubber from clinging to the glass, a matter of frequent occurrence unless this precaution is taken. The cork should be kept exclusively for the comhustion. Push the side tube of the calcium chloride tube through the hole until it is flush with the opposite surface, and squeeze the cork tightly into the combustion tube. Attach the potash apparatus to the other limb of the calcium chloride tube by a well-fitting piece of rubber tubing about 3 cm. (11/2 in.) long, and bring the ends of the glass as closely as possible together. It should be unnecessary to wind wire round the joint if the rubber is of the right diameter. A little vaseline may be used here with advantage, but only in the thinnest film. The potash apparatus will require to be supported upon a block or stand. Remove the copper spiral from the back of the tube. Introduce the boat and push it into position against the asbestos plug by means of the spiral which is placed behind it. Replace the rubber cork connected with the drying apparatus. The apparatus will present the appearance shown in Fig. 10.

It must now be tested to see that it is air-tight. For this purpose, close the open end of the potash apparatus with a tight stopper and turn on the full pressure from either gasholder. After the first few bubbles of air have passed through the bubbs of the potash apparatus no further movement of bubbles should appear *in any part* of the apparatus. If it withstands this test, the combustion may proceed. Release the pressure by closing the tap of the gas-holder, screwing up the

s

QUANTITATIVE ESTIMATION

ġ

clip at the back of the combustion tube, and cautiously removing the stopper from the potash apparatus. Then, the three way tap from its socket for a moment.

The Combustion.— Turn on the oxygen and adjust the rate of flow through the apparatus by means of the screw-clip so that 2 or 3 bubbles a second pass through the potash bulbs. Throw back the tiles if closed, and light the burners under the front layer of copper oxide to within 10 cm. (4 in.) of the boat and also 2 or 3 burners under the spiral behind the boat, but not within 5 cm. (2 in.) of the boat. Turn up the gas slowly to avoid cracking the tube and in a minute or two, when the tube is thoroughly warmed, close the tiles over the lighted burners and heat to a dull red heat. A vivid red heat during the combustion is not only unnecessary, but undesirable, as the glass is apt to soften and be distorted and even to blow out and



FIG. 10.

become perforated. A combustion tupe carefully handled should last indefinitely. When the copper oxide is red hot, turn on the burners very gradually from the spiral towards the looat, but do not close the two pairs of tiles over the boat until the comhustion is nearly terminated and the burners are all lighted. The first indication of the substance burning is the appearance of a film of moisture at the front end of the combustion tube and an increase in the speed of the bubbles passing through the potash apparatus. The front end of the tube, which should project 4 to 5 cm. (11/2 to 2 in.) from the furnace, must be kept sufficiently hot to prevent moisture permanently condensing there ; but it must never be allowed to become so hot that there is any risk of the cork being burnt, and it should always be possible to place the finger and thumb Found the part of the tube where the cork is inserted. A screen made from a square piece of asbestos board, with a slit in it

slipped over the tube at the end of the furnace, may be used with advantage.

The speed of the bubbles is the best indication of the progress of the combustion. If the rate increases so that the bubbles passing through the last bulb cannot easily be counted, a burneror burners must be lowered or extinguished until the spece slackens. After a time, when the air has been displaced and carbon dioxide largely fills the tube, the gas is nearly all als_ sorbed in the first potash hulb. When this occurs, the current of oxygen may be increased until the hubbles appear synchronously in the bulbs, when the current is again checked. If some copper oxide has been reduced in the first stages of the process, the bubbles in the potash apparatus may entirely coase for a time, but will reappear when the copper has been reoxidised. Here again an increased current of oxygen will hastern the process. The comhustion is complete when a glowing chine held at the end of the potash apparatus is rekindled. All the moisture must by now have been driven over into the calcing chloride tube. If this is not the case, warm the end of the tube cautiously with a small flame, or hy means of a hot tile helel near the tube The time required to complete the combustion is about one-half to three-quarters of an hour from the time the front of the tube is red hot, but more volatile substances, which must be heated more cautiously, will naturally take longer.

The combustion being complete, gradually turn down, and irr a few minutes extinguish, the burners. Whilst the fornace coolss the oxygen is replaced by a slow current of air. To do this the oxygen supply is stopped and the three-way tap is turned through 180°, so as to connect the tube with the air reservoir, the tap of which is then opened and the stream of air regulated by the screw clip.

Let the air pass through for 20 minutes whilst the furnace is cooling down. Then remove and stopper the potash apparatus and the calcium chloride tube, and after allowing them to stand by the balance case for half-an-hour, weigh.

The results are calculated in percentages of carbon and hydrogen as follows :

w is the weight of substance taken. a is the increase in weight of the potash apparatus.

ю

b is the increase in weight of the calcium chloride tube.

$$\frac{12 \times a \times 100}{44 \times w} = \text{per cent. of carbon.}$$
$$\frac{2 \times b \times 100}{18 \times w} = \text{per cent. of hydrogen.}$$

Example.—0.15(0 gram of oxalic acid gave 0.1055 gram of CO_2 and 0.068 gram of H_2O .

$$\frac{12 \times 0.1055 \times (00)}{44 \times 0.1510} = 19.05 \text{ per cent. of carbon.}$$
$$\frac{2 \times 0.068 \times 100}{18 \times 0.1510} = 5.00 \text{ per cent. of hydrogen.}$$

Calculated for $C_2H_6O_6$: C = 19'04 per cent.; H = 4'76 per cent.

As a nile, the carbon is a little too low through loss of moisture from the potash apparatus, whilst the hydrogen is too high, probably through incomplete drying of the air and oxygen from the gas holders. The discrepancy should not exceed o'2 per cent. of the theoretical amount. If the substance burns with difficulty it should be mixed with fine copper oxide in the manner described under quantitative estimation of nitrogen.

The Combustion of Volatile and Hygroscopic Substances.—If the substance is a non-volatile liquid it may be weighed in a hoat like a solid; if it is hygroscopic the hoat must be enclosed and weighed in a stoppered tube. If it is a volatile liquid a glass bulb or tube, drawn out into a neck as

shown in Fig. 11, must be used. The bulb is first weighed, and the liquid is introduced by warming the bulb gently to expand the air and then inverting the open neck under the



FIG II.

liquid. The operation may require repeating. The tube is then sealed and weighed again. Before introducing the bulb into the tube the neck is nicked with a file and broken off. It is then placed in the boat and pushed into the combustion tube. In the combustion of a substance like naphthalene, which is moderately volatile, the greater part is vaporised by the heat of the copper oxide spiral in contact with the boat. The burners are therefore not lighted under the boat until towards the close of the combustion. In the case of a highly volatile compound like ether, a combustion tube is used, which projects at least 15 cm. (6 in.) beyond the back of the furnare. The bulb containing the substance is then placed just outside the furnace, and then the spiral in contact with it. A small bursen flame is placed under the end of the spiral away from the substance, the heat from which is sufficient to completely volatilise the substance at a convenient speed.

The Combustion of Organic Substances containing Nitrogen.-The following modification must be introduced in cases where the organic substances contain nitrogen. As the nitrogen may be liberated in the form of one or other of its oxides, which are liable to he absorbed in the potash apparatus, a source of error is introduced, which may be eliminated in the following way. A spiral of metallic copper is brought into the front end of the combustion tube, which, when red hot, reduces the oxides of nitrogen. The free nitrogen then passes through unabsorbed. About 13 to 15 cm. (5 to 6 in.) of coarse copper oxide is removed from the front end of the tobe, and after inserting an asbestos plug, the space left by the oxide is filled with a roll of copper gauze 13 to 15 cm. (5 to 6 in.) long. The copper spiral must have a clean metallic surface, which is easily produced in the following way. Take a large test-tube or boiling tube, an inch or so longer than the spiral, and push down to the bottom a small pad of asbestos. Poor in about 5 c.c. of pure methyl alcohol.

Have a cork at hand which fits loosely into the month of the test-tube. Wrap the tube round with a doster. Hold the copper spiral with the crucible tongs in a large blow-pipe thme multi it is red hot throughout and slide it quickly into the test-tobe. The methyl alcohol reduces the film of oxide on the copper and is at the same time oxidised to formaldehyde, the vapours of which attack the eyes if the tube is brought too near the face. The alcohol takes fire at the mouth of the test-tube. When the flame dies down insert the loose cork and let the tube cool. The spiral, which has now a bright surface, is withdrawn, and the excess of alcohol removed by shaking it. It must now be thoroughly dried. Place the spiral in a bard glass tube a few inches longer than the spiral and fitted at each end with a cork,

12 -

nto which short, narrow glass tubes are inserted. Attach one and of the tube to an apparatus for evolving carbon dioxide, which is thoroughly dried by passing it through concentrated sulphuric acid. When the air is expelled from the tube, heat it rently until the alcohol is removed. Then let the tube cool while the gas is passing through. The spiral is then removed and placed in the front of the combustion tube. The combustion s carried out in the manner already described, but a current of air is substituted for oxygen until all the hydrogen has been expelled, i.c., until water ceases to condense in the front of the ulie. The humers under the metallic copper are then gradually extinguished, and the spiral allowed to cool whilst the current of air is replaced by oxygen. By the time the oxygen reaches he spiral, the latter should have so far cooled that it remains unoxidised. The current of oxygen is continued until a glowing thip is kindled at the end of the potash apparatus and the operation is completed by turning on the air as previously d_scribed.

A convenient substance to use for analysis is acetanilide, see Preparation 54, p. 151.

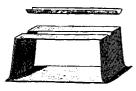
Combustion of Organic Compounds containing Halogens and Sulphur.--When the halogens or sulphur are present in an organic compound, they are liable to be alsorbed either in the free state or in combination with oxygen in the potash apparatus. In this case, fused lead chromate broken up into small pieces must replace the coarse copper oxide in the combustion tube. The halogens and sulphur are retained by the lead, the former as the halide salt, and the latter as lead sulphate Special care must be taken in using lead chromate, that the temperature of the furnace is not too high, as otherwise the chromate fuses to the glass, and the combustion tube then cracks on cooling.

Nitrogen (Dumas).—According to this method, a weighed quantity of the substance is heated with copper oxide in a tube filled with carbon dioxide. The carbon and hydrogen form respectively carbon dioxide and water, and the nitrogen which is liberated in the form of gas is collected over caustic potash (which absorbs the carbon dioxide) and measured.

The following apparatus is required :---

I. A combustion furnace of the ordinary form.

2. A short furnace of simple construction, such as used in Turner's method for estimating carbon in steel (Fig. 12). It





should carry an iron trough about 30 cm. (12 in.) long, fixed at such a height that it can be heated by an ordinary Bunsen borner.


3. *A combustion tube*, which may be rather longer than that used in the estimation of carbon and hydrogen.

4. A short hard glass tube, 25-

28 cm. (10-11 in.) long, and closed at one end.

5. *A bent tube with a bulb*, blown in the centre, as shown at *a*, Fig. 13. This is attached by rubber corks to the ends of the long and short combustion tubes.

6. A graduated Schiff's Azotometer, Fig. 13.—A small quantity of mercury is first poured into the bottom of the tobe so as to fill it 4-5 mm, above the lower side limb. A solution of potash (1KOH : $3H_3O$) is then poured into the glass reservoir, which is attached to the upper straight side limb by a rubber tube. By raising the reservoir and opening the tap the tube is filled, and remains so on closing the tap and lowering the reservoir. When the tube is filled with potash solution there should



Fic. 13.

he sufficient mercury at the hottom to seal off the potash solution from the hent limb, which connects with the combustion tube.

7. Two flasks, 200 c.c. and 300 c.c .- The necks are slightly

constricted in the blow-pipe flame, so that the end of the combustion tube sl_{1D5} in as far as the constriction (Fig. 14). The flasks are fitted with good corks.

8. A spiral of copper gause 15 cm. (6 in.) long, which is reduced in methyl alcohol as described on p. 12. The spiral should be reduced just before use when the tube is filled and ready. It is unnecessary to remove all the alcohol from the spiral by heating it in a current of carbon dioxide. It is sufficient to whisk it sharply through the air and shake off the excess of liquid.

9. A sufficience quantity of coarse copper oxide to fill the combustion tube two-thirds full and a further quantity of fine copper oxide to occupy 10-13 cm. (4-5) in.) of the tube.

10. Two sheallow tin dishes, 10-13 cm (4-5 in.) in diameter for roasting copper oxide. These dishes **can** be obtained from the ironmonger in different sizes and are useful in the laboratory for a variety of purposes, such as for oil, metal or sand-baths.

II. A square of copper gauze of moderate mesh of the area of the tin dish. It is turned



FIG. r4.

up at the edges and is used for sifting the coarse from the fine copper oxide after each combustion.

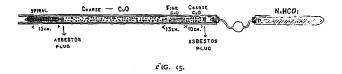
12. Pure so dizzem bicarbonate, NaHCO₃, in powder free from ammonia.

Filling the Combustion Tube. —A plug of asbestos is first pushed in from one end far enough to leave room for the copper spiral, which should lie well within the furnace. This end of the tube is subsequently attached to the azotometer and may be called the *front* end. The coarse copper oxide is heated over a Bunsen burner in one of the shallow tin dishes and the fine oxide in another. After about a quarter to half an hour the burners are extinguished and the oxides whilst still warm are introduced into their respective flasks with drawn-out necks, The flasks are closed with corks and allowed to cool. The back end of the coarse oxide flask and the oxide poured on to the plug by tilling the flask and tube. The tube is filled with oxide about two-thirds of its length. Into the flask containing the

15

tine oxide about 0.2 gram of powdered substance (acetanilide may be conveniently used, see Prep. 54, p. 151) is weighed out by difference from a sample tube, which should contain the approximate quantity. The substance is then well mixed with the oxide by shaking the flask. The contents of the flask are carefully poured into the tube above the coarse oxide in the manner described and the flask is rinsed out with coarse oxide, which is likewise poured into the tube until it is filled to the full length of the furnace. A loose plug of ashestos is pushed in to keep the materials in position and the tube is tapped horizontally on the bench in order to form a channel above the layer of fine copper oxide. The tube is now laid in the furnace, which is tilted a little forwards in order to collect the moisture The short closed tube is at the front end of the tube. well packed with powdered sodium bicarbonate and tapped horizontally so as to form a good channel above the whole length of the substance. It is laid in the small furnace, which is also tilted forwards to drain off the water which is formed. The bicarbonate and the comhustion tubes are connected by the bulb tube already described. The copper spiral is now reduced and pushed into the front of the tube up to the plug and facily the azotometer is attached by its hent tube. The arrangement of the tubes and their contents are shown in Figs. 13 and 15.

The Combustion.—The tap of the azotometer is opened and the reservoir lowered so as to empty as far as possible the



graduated tube. The joints of the apparatus being well secured, begin by cautiously heating the bicarbonate near the closed end of the tube with a good burner, and concentrate the heat by tiles placed on each side. A rapid stream of carbon dioxide is at once evolved. When it begins to slacken, push the burner on $\frac{1}{2}$ cm. or so in order to maintain a continuous and rapid stream. The quicker the stream of gas, the sooner is the

16

air expelled, for the gas then pushes the column of air before it like a piston, before the latter has time to diffuse. In about ten minutes, the row of burners beneath the spiral and the coarse oxide to within 10 cm. (4 in.) of the fine oxide may be lighted. In another fifteen minutes, the gas which is passing through the tube may be tested. The current is allowed to slow down a little, and the graduated tube of the azotometer is then filled with potash solution by raising the reservoir and closing the tap. On gradually lowering the reservoir, a few hubbles will pass up the graduated tube.

By the time they reach the top of the tube, the size of the hubbles should have become so minute that when collected at the ton they occupy no appreciable volume, but appear as a fine froth. If this is not the case, open the tap, run out the solution and continue as before to drive carbon dioxide through the tube. Repeat the test in another five minutes. Not more than half the bicarlionate should have been utilised in expelling the air. The air being removed, the combustion of the substance is commenced. The azotometer is filled with the potash solution, the tan closed, and the reservoir lowered as far as possible. The current of carlion dioxide is allowed to slacken, but it must not he completely stopped. The front portion of the combination tube will by this time have reached a dull red heat. A few more burners are now lighted on both sides of the fine oxide. Finally, the layer of fine oxide is gradually heated and the process conducted in much the same manner as that described under the estimation of carbon and hydrogen. The combustion is regulated by the speed of the hullilles passing up the azotometer tulie, which should enable them to be readily counted. The burners being all lighted and the tube red hot throughout, the tiles above the substance are closed. The current of gas will shortly slacken. The residual nitrogen is then exhelled from the tube hy moving on the flame beneath the bicarbonate and causing a fresh stream of carbon dioxide to sweep through the tube. Care must be taken that the stream of gas is not too rapid, as otherwise the potash solution may become saturated and driven completely into the reservoir. The burners may now be extinguished and a reading of the level in the azotometer taken every few minutes until it remains constant and the bubbles are completely alisorbed. Remove the COHEN'S ADV. P. O. C. С

azotometer by slipping out the cork from the front of the combustion tube, and hang a thermometer beside it. Do not, however, stop the flow of carbon dioxide until the tube is nearly cold. In this way, the copper spiral remains quite bright and may be used for a second determination without being reduced.

When the azotometer has stood for an hour in a cool place, adjust the level by raising the reservoir so that the liquid in the tube and reservoir stand at the same height. Read off the volume, and at the same time note the temperature and the barometric pressure.

The percentage of nitrogen may be calculated as follows :-

 τ is the observed volume of nitrogen.

B is the height of the barometer in mm.

/ is the temperature.

f is the vapour tension of the potash solution, which may be taken to be equal to that of water without serious error.

The volume corrected to o° and 760 mm, will be given by the following expression :—

$$\frac{\upsilon \times 273 \times (B-f)}{(273+t)760}.$$

As the weight of 1 c.c. of nitrogen at 0° and 760 mm is 0.00126 gram, the percentage weight of nitrogen will be given by the expression

 $\frac{\varpi \times 273 \times (B-f)}{(273+\ell)760} \times \frac{0.00126 \times 100}{\varpi},$

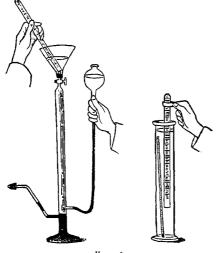
where ϖ is the weight of substance taken.

Example.—0.206 gram of acetanilide gave 18.8 c.c. of moist N at 17^{2} and 756 mm. [f at $17^{\circ} = 14.5$ mm.]

$$\frac{18.8 \times 273 \times (756 - 14.5) \times 0.126}{(273 + 17) \times 760 \times 0.206} = 10.56 \text{ per cent.}$$

Calculated for C₈H₉ON ; N = 10.37 per cent.

Instead of collecting the gas over dilute potash solution, it is often customary to use a very strong solution consisting of equal weights of potash and water. The vapour tension is practically *nil*. Or, again, the nitrogen may be transferred to a graduated tube standing over water, which gives a result free from any error arising from incorrect vapour tension. The manner of transferring the gas is shown in Fig. 16. The stem of a wide finance is cut off and attached by rubber to the top of the azotometer. This is then filled with water and the projecting end of the azotometer is also filled with water. A graduated tube is now brought over the end, and by opening the tap and raising



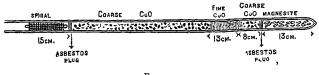
F1G. 16.

the reservoir the gas passes into the title. The end is now closed with the thumb and transferred to a cylinder of water.

The tube is held by a collar of paper, whilst the level is adjusted and the volume and sumperature noted.

Before commencing a second determination, the contents of the combustion tube are emptied on to the wire-gauze sieve, placed over one of the tin dishes, and the fine and coarse oxide separated. Both oxides are roasted in order to reoxidise any reduced copper, and transferred as hefore to their respective flasks. The sodium bicarbonate tube is emptied into a special bottle and then replenished with fresh material. Fresh caustic potash solution is also introduced into the azotometer, unless the stronger solution is used.

Estimation of Nitrogen, Second Method.—Another method which dispenses with the small furnace and bicarbonate tube may also be used. The long combustion tube is closed at one end and magnesite in small lumps is introduced into the tube and shaken down to the closed end until there is a layer of about 13-15 cm. (5-6 in.). This is kept in place by a plug of asbestos and the tube is filled successively with 5 cm. (2 in.) of coarse copper oxide, then fine copper oxide mixed with the substance, a further layer of coarse copper oxide, and finally the



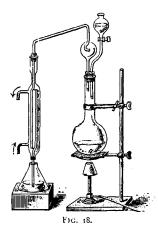
F(G. 17.

copper spiral. The contents of the tube are arranged as shown in Fig. 17.

The magnesite (MgCO₃), which evolves carbon dioxide on heating, takes the place of the sodium bicarbonate in the previous method. The air is displaced at the beginning by heating the magnesite near the closed end of the tube. The magnesite is again heated towards the end of the combustion to sweep out the last traces of nitrogen. The disadvantages of the method are that the magnesite requires to be heated much more strongly than the sodium bicarbonate before it evolves carbon dioxide, and the length of the layer of copper oxide is curtailed.

Kjeldahl's Method.—The organic compound is heated strongly with sulphuric acid, which oxidises the organic matter and converts the nitrogen into annonium sulphate. The annonia is then estimated volumetrically by distilling with caustic soda and collecting the gas in standard acid. About o'5 gram of substance is accurately weighed and introduced into a round Jena flask (500 c.c.), together with 15 c.c. of pure concentrated sulphuric acid and about 10 grams of anhydrous potassium sulphate. The object of the latter is to promote oxidation by raising the holing-point of the liquid. The flask is clamped over wire-gauze and the contents boiled briskly until the liquid, which first darkens in colour, becomes clear and colourless or faintly yellow. When the decomposition is complete $(\frac{1}{2}-1$ hour), the flask is left to cool and the contents then diluted with 2-3 volumes of water. The flask is now attached to the distilling apparatus shown in Fig. 18. It is furnished with a double-bored rubber cork, through one hole of which a bulb adapter is inserted (to re-

tain any alkali which may spirt upwards), the latter being connected with a condenser. The end of the condenser just dips below the surface of 25 c.c. of a half-normal solution of hydrochloric or sulphuric acid, contained in a flask or beaker. A tap-funnel with a bent leg, containing about 30 grams of caustic soda in 60 c.c. of water. is inserted through the second hole in the cork. A few pieces of porous earthenware or granulated zinc are introduced into the flask to prevent bumping. After the apparatus has been fitted together the caustic soda solution is run in slowly and



the flask shaken. The liquid is then boiled briskly until no more ammonia is evolved $(\frac{1}{2} - \frac{3}{4} + hour)$. This should be ascertained by testing a drop of the distillate with red litmus paper. If the operation is complete, the liquid is titrated with half-normal sodium carbonate solution, using methyl orange as indicator.

Example.—0.5151 gram acetanilide required 17.3 c.c. N/2 sodium carbonate :—

$$25 - 17.3 = 7.7$$
. $\frac{7.7 \times 0.007 \times 100}{0.5151} = 10.46$ per cent.

The Halogens (*Carius*).—The method of Carius, which is usually employed, consists in oxidising the substance with fuming nitric acid under pressure in presence of silver nitrate. The silver halide which is formed is then separated by filtration and weighed.

The following apparatus is required :--

c. A piece of thick-avalled soft tubing about 45-48 cm. (18-19 in.) long, and 12-13 mm. inside diameter, the walls being at least $2^{\circ}5-3$ mm. thick. Tubes of hard potash glass are also used, in which case the thickness of the walls may be rather less. The tube is carefully sealed at one end so that there is no thickening of the glass at any point into a bloh. If a blob is formed, it may be removed by heating it and blowing

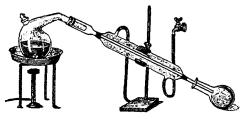


FIG. 19.

gently into the tube and repeating the operation if necessary. Tubes of soft or hard glass may be bought ready sealed at one end. The tube is washed out and dried before use.

2. A narrow weighing-tube, 8—10 cm. (3-4 in.) long and sealed at one end, which will slip easily into the thick-walled tube.

3. Pure fuming nitric acid of sp. gr. 15.—This is prepared by distilling equal volumes of concentrated nitric acid (150 c.c.), and concentrated sulphuric acid (150 c.c.) from a litre retort, the neck of which has been bent in the blow-pipe flame as in Fig. 19. The object of this bend is to prevent acid from spirting into the neck and being carried over mechanically into the receiver during distillation. The retort is placed on a sand-bath, and attached to a condenser. The acids are poured in through a funnel, and a few small bits of broken unglazed pot are dropped in to prevent bumping. The acid is distilled with a moderate flame until about 70 c.c. have collected in the receiver, when the operation is stopped. The distillate is then tested for halogens by diluting largely with distilled water, and adding silver nitrate solution. The liquid should remain perfectly clear. It should also be tested for the presence of sulphuric acid, in case it is required for sulphur estimations, by

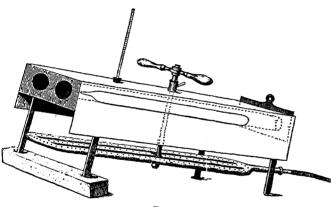


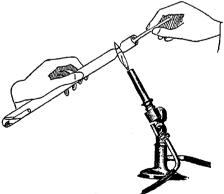
FIG. 20.

adding a few drops of barium chloride to a fresh portion of acid diluted as above. If pure, it is kept in a stoppered bottle. If it contains chlorine, it must he redistilled over a few crystals of silver nitrate. Fuming nitric acid has a sp. gr. of about 1.5 at 15°, boils at about 90°, and contains about 90 per cent. of HNO₃. Acid of this strength can be purchased. 4. A Tube Furnace.—Various forms of furnace are used.

4. A Tube Furnace.—Various forms of furnace are used. Those which are heated on the principle of the Lothar Meyer hot-air furnace liy a number of pin-hole gas jets are easily regulated, and can be raised to a high temperature. The Gattermann furnace, shown in the diagram (Fig. 20), is a very convenient form.

Filling and Sealing the Tube.-By means of a thistle funnel with a long stem, about 5 c.c. of funning nitric acid are first introduced, and the funnel carefully withdrawn so as not to wet the side of the tube. About 0.5 gram silver nitrate in crystals is dropped in, and finally the narrow weighing-tube containing 0.2-0.3 gram of substance is slipped to the bottom of the tube (see Fig. 2(). Bromacetanilide (see Prep. 55, p. 152) may be used for this estimation. The open end of the tulie is now sealed in the blow-pipe. This operation requires some care and a little skill. About two inches of the tube at the open end is very gradually heated by revolving it for several minutes in the smoky flanue of the blow-pipe. The tube is now grasped about the middle with the left hand, and inclined at an angle of FIG. DE. about 45°. The lilast is turned on slowly, and the end of the tube heated and revolved until the glass begins to suften.

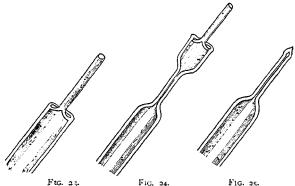
The end of a glass rod, about 13 cm. (5 in.) long, held in the right hand, is heated at the same time. The glass rod is then



FtG. 22.

used to press the edges of the glass tube together, as shown in Fig. 23. The subsequent operation depends upon whether soft or hard glass is to be manipulated. If soft glass is used,

the blow-pipe flame is made as hot as possible, but reduced in length to about 8 to 10 cm. (3 to 4 in.). It is directed at a point about 2 to 3 cm. (1 in.) below the open end to which the glass rod is attached, the glass rod now serving as a support whilst the tube is slowly rotated. The glass, if evenly heated and not drawn out, begins to thicken where the flame plays upon it, and the inside diameter of the tube contracts. When the apparent inside diameter of the tube is reduced to about 3 mm. $(\frac{1}{8}$ in.), the tube is quickly removed from the flame, and a capillary end formed by very slowly drawing out the thickened part of the tube (Fig. 24). When the capillary has so far cooled as to become rigid, it is sealed off. The tube will now have the



appearance shown in Fig. 25. The tube is kept in a vertical position until cold. If the tube is of hard glass, a somewhat different method of scaling is employed. As soon as the glass is sufficiently soft, it is not thickened, hut drawn out at once into a wide capillary, about $1\frac{1}{2}$ cm. long. By directing the flame below this constriction, and continuing to draw out, the capillary is further lengthened. When it has a length of 2 to 3 cm. (1 in.) it is thickened hy revolving it in the flame and then scaled off. Hard glass is much more easily manipulated in the oxy-coal gas flame. When cold, the tube is transferred to the metal cylinder of the tube furnace. The furnace, conveniently isolated in case of explosions, should stand on the floor, with the open end raised and facing a wall. The capillary point

should project a little beyond the open end of the metal cylinder in which the scaled tube is enclosed. The temperature, indicated by a thermometer fixed in the top of the furnace, is carefully regulated. It is advisable to commence the operation in the morning. The temperature is gradually raised from 150° to 200° , during four hours, and then to 230° for a further four hours. The gas is then extinguished, and the tube allowed to cool until the following morning.

Opening the Sealed Tube.-The tube is drawn a little way out of the iron casing, so that the capillary end projects 3 or 4 cm. The tip is then warmed cautiously in the Burnsen flame to expel the liquid which as a rule condenses there. The point is then heated until the glass softens, when the pressure inside perforates the glass and nitrous fumes are evolved. On no account must the tube be removed from the furnace before this operation is concluded. The tube is now taken away and opened. A deep file scratch is made in the wide part of the tube, about 3 cm. below the capillary. The end of a glass rod, heated to redness, is then held against the file mark, A crack is produced, which may be prolonged round the tube by touching the tube in front of the crack with the hot end of the glass rod. The top of the tube is now easily removed ; but in order to prevent fragments of glass from the hröken edge from dropping into the acid, the tube should be held horizontally and the end carefully broken off. Any bits of glass which become detached adhere to the side of the tube, near the open end, and can be easily wiped off. The contents of the tube containing the silver halide are now carefully diluted by adding water a few c.c. at a time, and then washed into a beaker. The mixture is heated to boiling, the silver compound transferred to a filter, and washed with hot water until free from silver nitrate. The filter paper is then dried in a steam oven and the silver salt weighed. A simpler and more accurate method for filtering and weighing the silver halide is to use a perforated or Gooch crucible. A disc of filter paper is cut with a cork cutter of suitable dimensions to fit the bottom of the crucible, which is dried with the crucible in a Victor Meyer air-bath (Fig. 26) heated to 140-150° until The air-bath consists of a jacketed copper vessel constant. fixed upon a tripod. A liquid of constant boiling-point is poured

into the outer jacket and the vapours are condensed by an apright condenser or tube which is attached to the outlet tube.


The crucible is placed within and covered with a metal lid. There is a small aperture to admit air from below into the inner vessel and a corresponding optlet in the lid. Aniline, b.p. 182°, may be used in the outer jacket in the present case. The Gooch crucible is weighed and fitted to a filter flask and the silver halide tiltered and washed at the pump. The crucible is then heated in the air-bath until the weight is constant (2 hour) and weighed. The result is calculated in percentage of halogen.

Example. - Bromacetanilide gave the following result :---

- o'i 51 gram gave o'i 34 gram AgBr. o'i $34 \times 80 \times 600_{\pm 0.37}$ 51 per cent.
 - 188 × 0. (21

Calculated for C_8H_8BrNO ; Br = 37'38 per cent.

Another Method (Piria and Schiff) .- There are some substances which are incompletely decomposed with faming nitric acid under the conditions described above, and the results are consequently too low. In such cases the following method may be employed. The substance is weighed into a very small platinum crucible, which is then filled up with a mixture of onhydrous sodium carbonate (Cpart) and pure powdered quickline (4 to 5 parts). The crucible is then inverted in a larger crucible, the space between the two being filled with the same mixture of sodium carbonate and lime. The large crucible is now heated, first with a small blow-pipe flame, and then more strongly until the mass is red hot. The contents are then allowed to cool, and dissolved in a large excess of dilute nitric acid. The substance must be added slowly and the acid kept cool. The halogen is then precipitated with silver nitrate and estimated in the usual way,



Sulphur (Carius).—The process is essentially the same as that described under the estimation of halogens (p. 22). The compound is oxidised in a sealed tube with funning nitric acid, but without the addition of silver nitrate. The resulting sulphuric acid is then precipitated and weighed as barium sulphate. The same quantities of acid and substance (diphenylthiourea may be used; see Prep. 61, p. 159) are taken, and the process of sealing up and heating, &c., are carried out in precisely the same way as for the halogens. The contents of the tube, after heating, are cautiously diluted with water and then washed out into a lieaker, and filtered, if necessary, from fragments of glass. The filter paper is then well washed with hot water and the filtrate diluted to at least 250 c.c. with water. The liquid is heated to boiling, and a few c.c. of barium chloride solution added. On continued heating over a small flame the liquid clears and the precipitate subsides. The addition of another drop of barium chloride will determine if the precipitation is complete. The liquid is then filtered through an ordinary funnel, the precipitate of barium sulphate washed with hot water, dried and weighed in the usual way.

Example .- Diphenylthiourea gave the following result :-

0'2518 gram gave 0'2638 gram BaSO₄.

 $\frac{0.2638 \times 32 \times 100}{233 \times 0.2518} = 14.39 \text{ per cent.}$ Calculated for C₁₃H₁₂N₂S; S = 14.05.

Determination of Molecular Weight

According to Avogadro's law, equal volumes of all gases under similar conditions contain the same number of molecules. Consequently the weights of equal volumes or the densities of gases will represent the ratio of their molecular weights. If the densities are compared with hydrogen as the unit, the ratio

$$\Delta = \frac{W_s}{W_h},$$

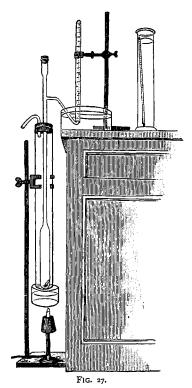
in which W_s and W_h are the weights of equal volumes of substance and hydrogen respectively, will give the molecular weight of the substance compared with the molecule or two atoms of hydrogen or half the molecular weight compared with

one atom of hydrogen. Consequently the observed density must be multiplied by two in order to obtain the molecular weight compared with one atom of hydrogen WGALOF

Vapour Density Method (Victor Meyer). This method, which is generally employed for substances which

volatilise without decomposition, is known as the air displacement method of Victor Meyer. It consists in rapidly vaporising a known weight of a substance at a constant temperature at least 40-50° above its boiling-point in a special form of apparatus, which admits of the displaced air being collected and measured. The volume occupied by a given weight of the substance under known conditions is thus ascertained and from these data the density is calculated. The following apparatus is required :---

I. A Victor Meyer Apparatus as shown in Fig. 27. It consists of an elongated glass bulb with a narrow stem, and a capillary side-tube. It is provided with a wellfitting rubber cork, which can be pressed easily and tightly into the open end



of the stem. The apparatus is clamped within an outer jacket of tin plate or copper, which holds the boiling liquid required to produce a constant temperature. It is represented as transparent in the Fig. 2. Hofmann Bottles.—The substance, if liquid, is introduced into a small stoppered glass bottle known as a Hofmann bottle (see Fig. 28). The dry bottle with the stopper is carefully

weighed and then filled with liquid through a tube drawn out into a wide capillary. The stopper is inserted and the hottle reweighed. It should hold about o'I gram of substance.

3. A narrow graduated tube holding 50 c.c. and divided into tenths of a c.c.

4. A large crystallising dish which serves as a gas Fig. 28. trough.

5. A long and wide cylinder in which the graduated tube can be submerged in water.

6. A Bunsen burner with chimney.

The apparatus is set up as shown in Fig. 27. The Victor Meyer apparatus is thoroughly dried by blowing air through by means of a long glass tube, which reaches to the bottom of the bulli. A small quantity of clean dry sand previously heated in a crucible or a pad of asbestos is placed at the bottom of the bulb to break the fall of the Hofmann bottle, when it is dropped The bulb of the outer jacket is filled two-thirds full of in. water and the displacement apparatus is clamped within it, so that it nearly touches the liquid. The apparatus and jacket must be adjusted at such a height that the capillary side limb dips under the water contained in the crystallising dish, placed on the bench. The graduated tube is filled with water and inverted under the water in the crystallising dish and clamped there until required. The burner protected from draughts by the chimney is lighted under the outer jacket and the displacement apparatus left open at the top. To avoid inconvenience arising from the steam, a split cork, into which a bent glass tube is inserted, is pushed loosely into the open end of the jacket.

Whilst the water is boiling steadily and not too violently, the substance is weighed. Chloroform, l.p. 61°, or pure and dry ether, b.p. 34'5° (see Prep. 3, p. 59), may be used for the experiment, as their boiling-points lie well below that of water. Before introducing the bottle and liquid, the apparatus must be tested to ascertain if the temperature is constant. As a rule $\frac{1}{4}$ hour's boiling suffices. Push in the rulher cork and note if within the next minute or two any bubbles escape. If



not, slip the graduated tube over the end of the side tube, and carefully remove the rubber cork so that no water enters the stem through the capillary. Remove the stopper of the Hofmann bottle before dropping it in, and at once jush in the cork. Very shortly a stream of air bubbles will ascend the graduated tube. When, in the course of a minute or two, the bubbles cease, remove the cork from the apparatus and extinguish the burner. The graduated tube is transferred to the large cylinder of water by closing the open end with the thumb. Leave the tube in the water with a thermometer beside it for $\frac{1}{4}$ hour. Lift the graduated tube, and whilst holding it by a collar of paper adjust the levels inside and out. Read off the volume and note the temperature and barometric pressure.

The density is calculated as follows :-

If v is the volume, t the temperature, B the barometric pressure, and f the vapour tension of water at t^{2} , then the corrected volume is given by the formula

$$\frac{v \times (B-f) \times 273}{760 \times (273+t)}$$

This multiplied by 0.00009, the weight of I c.c. of hydrogen, gives the weight of hydrogen occupying the same volume as the vaporised substance, from which the density $\Delta = \frac{W_s}{W_h}$ is obtained.

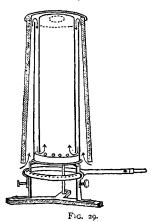
Example.—The following result was obtained with ether : 0.1146 gram of ether gave 36.3 c.c. at 11° and 752 mm. f = 10 mm. at 11°.

$$\frac{36\cdot3 \times (752 - 10) \times 273 \times 0.0009}{760 \times 284} = c.00306.$$

$$\frac{0.1146}{0.00306} = 37.4$$

Calculated for C₄H₁₀O; $\Delta = 37.$

If substances of higher boiling-point have to be vaporised, the water in the outer jacket is replaced by other liquids of correspondingly higher boiling-point, such as xylene, b.p. 140°, aniline, b.p. 182°, ethyl benzoate, b.p. 211°, amyl benzoate, b.p. 260°, diphenylamine, b.p. 310°, &c. A Lothar Meyer air-bath (Fig. 29) is, however, much more convenient for obtaining constant temperatures up to 600° . It consists of three concentric metal cylinders, the outer one being coated with non-conducting material. They are so arranged that the heated air from a



movable ring burner passes between the two outer cylinders (shown in section in the Fig.), and descends to the lottom of the central cylinder, into which it has access through a ring of circular holes. The hot air is thoroughly mixed by this zigzag flow, and the temperature is equalised. The bulb of the displacement apparatus is clamped in the interior cylinder, and a thermometer is fixed beside it.

The vapour density of freshly distilled aniline, b.p. 182°, may he determined, the temperature of the air-hath heing adjusted

to about 240°. The adjustment is made by raising or lowering the flame, or by altering the position of the movable ving burner.

Example.-0'1229 of aniline gave 31 c.c. at 7'5° and 750 min.

$$\Delta = 45.87.$$

Calculated for C_6H_7N ; $\Delta = 46.5$

The Cryoscopic or Freezing-point Method (Raoult). —This method depends upon the fact, first demonstrated by Raoult, and afterwards confirmed on theoretical grounds by van't Hoff, that the original freezing-point of a given quantity of liquid is lowered the same number of degrees by dissolving in it different substances whose weights are proportional to their molecular weights. This rule does not, however, apply to salts, acids, &c., which appear to dissociate in certain solvents, nor to substances which form molecular aggregates or *associate* in solution. Supposing the freezing point of 100 grams of a solvent to be lowered I° by dissolving I, 2, 3 and 4 grams respectively, of four different substances, the molecular weights of these substances will be in the ratio of I:2:3:4. In order to convert these ratios into true molecular weights, the numbers must be multiplied by a coefficient which depends upon the nature of the particular solvent selected, and may be determined empirically by means of substances of known molecular weight or by calculation from thermodynamical data.¹

If w is the weight of substance and W the weight of solvent, N the depression of the freezing-point, and k the coefficient for the solvent determined for the standard conditions, *i.e.*, for the weight of substance, which produces 1° depression in 100 grams of solvent, the molecular weight M is given by the following expression:—

$$M = \frac{100 \ kw.}{dW}$$

The values of k for some of the common solvents with their melting-points are given in the following table :—

				m.p.	k.
Water	•••			O	18.2
Nitrobenzene	•••		•••	5.3	70'0
Benzene	•••		•••	5.4	50.0
Acetic acid	•••		•••	17	39.0
Phenol	•••	••	•••	40	72.0
<i>p</i> ∙Toluidine	•••	•••		42.2	51.0

It should be remembered that nitrobenzene, phenol, and acetic acid are hygroscopic.

The following apparatus is required :-

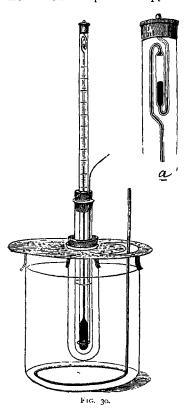
A Beckmann Freezing-point Apparatus.—The form of apparatus is shown in the accompanying Fig. 30. It consists of a glass jar standing on a metal tray and furnished with a stirrer. The cover of the jar has a wide slit to admit the stirrer, and a circular aperture with clips to hold a wide test-tube.

Within the wide test-tube is a narrower one, which is held in position by a cork. The narrow test-tube is sometimes

COHEN'S ADV. P. O. C.

¹ Vide van't Hoff, Ztschr. phys. Chem., i. p. 48r; Ostwald, Outlines of General Chemistry, chap. vi. p. 139; J. Walker, Introduction to Physical Chemistry, chap. xviii. p. 176.

furnished with a side tube, for introducing the substance, but it is not necessary. It is provided with a stirrer. A Beckmann thermometer completes the apparatus. This is fixed through a



cork so that the hulb nearly touches the bottom of the tube, a wide slit being cut in the side of the cork for moving the stirrer. The Beckmann thermometer is of special construction and requires explanation. As the inethod involves merely an accurate determination of small differences of temperature, it is not requisite to know the exact position on the thermometer scale. The Beckmann thermometer registers 6 degrees, which are divided into hundredths. The little glass reservoir at the top (a, Fig. 30)serves the purpose of adjusting the mercury column to different parts of the thermometer scale by adding or removing mercury from the bulli.

Freezing-point Determination. — In the example to be described, pure lienzene (see p. 136) is used as the solvent.

Carefully dry the inner tube. Fit it with a cork and weigh it together with the cork suspended by a wire to the arm of the balance. Introduce sufficient benzene to cover the hulb of the Beckmann thermometer when it is pushed nearly to the bottom of the tube. About 10 c.c. will be found to be sufficient. Insert

the cork and weigh the tube and benzene. Fill up the outer jar with water and small lumps of ice and stir from time to time. Whilst the lenzene is cooling in the apparatus the Beckmann thermometer may be adjusted.

Adjustment of the Beckmann Thermometer .-Determine first the value of the mercury thread in degrees between the top of the scale and the orifice of the reservoir. This may be done by warming the bulb in a water-bath along with an ordinary thermometer. As soon as sufficient mercury has collected at the orifice, the burner is removed, the water well stirred, and the little bead of mercury detached by gently tapping the head of the thermometer without removing the bulb from the water. The temperature on the ordinary thermometer is noted and is again read off when the inercury in the Beckmann thermometer has subsided to the top of the scale. Supposing, then, the value of the thread above the scale to have licen determined and equivalent to 2°, and the freezing-point of lienzene to be about 4°, the thermometer degrees may in this case be made to coincide with the Beckmann degrees, which will bring the thread of mercury well up the scale. The bulb of the thermometer will therefore require to be at a temperature of $6+2=8^{\circ}$ before removing the excess of mercury. It will, however, be necessary to introduce more mercury into the bulb. This is done by inverting the thermometer and tapping it gently on the palm of the hand, so as to detach a bead of mercury, which slips down to the orifice of the capillary. By warming the bulb the mercury is driven to the top and coalesces with that in the reservoir, so that on cooling the additional mercury runs into the hulb. When sufficient mercury has been added the thermometer is cooled to 8°, and the excess detached as described above The zero should now coincide approximately with that of icecold water. If the thermometer is to be adjusted to any other temperature it is placed in water and warmed to that temperature + the number of degrees on the scale above that point + the value of the thread above the scale. The excess of mercury is then detached. The thermometer being adjusted, insert it through the cork so that the bulb is well covered by the benzene, and let the benzene cool well below its freezing-point before stirring. Tap the head of the thermometer occasionally with a pencil. Now stir briskly for a moment. As soon

as crystals of the solvent begin to separate the inercury thread will shoot up. Keep stirring occasionally and tapping the thermometer, and read off the maximum point reached by means of a lens. This gives a rough indication of the freezing-point of the benzene. Take out the inner tube and melt the crystals by warming the tube in the hand, and replace it in the apparatus. Repeat the experiment, cooling the solvent not more than 0'2° below its freezing-point before stirring. Make two or three determinations in this way. The results should not differ by more than 0.01°. Fuse some naphthalene in a basin and break it up into small lumps or mould into pellets (p. 39). Weigh a piece of about o'I to o'2 gram on a watch-glass. Raise the cork of the inner tube and drop the naphthalene in. Let it dissolve and then determine the freezing-point of the benzene as before. Repeat the process by dropping one or two fresh pieces of naphthalene into the same solvent. At the end of the operation remove the thermometer and stirrer, and weigh the benzene in the inner tube with the cork. After deducting the weight of naphthalene, the weight of the henzene will be approximately the mean of the first and final weighings.

Example.—Using the same solvent and adding successively three lots of substance (naphthalene), the following results were obtained :—

	<i>w</i> ,	W.	а.	M. Mean.
I	0.0982	9.7	0.403	126
3	0.0729		0.305 0.486	123.2 126.8
3	0.1193	,,,	0.486	126.8

Calculated for $C_{10}H_8$; M = 128.

In determining the molecular weight of liquids the apparatus shown in Fig. 82 (p. 210) is convenient for weighing and transferring the liquid to the tube.

The Eykman Depressimeter.—For rapid but less accurate determinations the apparatus of Eykman may be used, which is shown in Fig. 31. It consists of a small vessel, into the neck of which a thermometer is ground. The thermometer is of the Beckmann type but divided into twentieths of degrees. Phenol, m.p. 42.5°, is usually employed as the solvent. The vessel and thermometer are dried and weighed. Phenol melted on the water-bath is poured in to within about 5 c.c. of the neck.

the thermometer inserted, and the apparatus weighed again. The melting-point of the phenol must now be ascertained. Warm the metal over a small flame on a sand-bath so as to melt the phenol, leaving, however, a few crystals floating in the liquid, and place the vessel in the cylinder, at the bottom of which is a wire spring or pad of cotton wool. A perforated cork at the top keeps the stem of the thermometer in position. Let the phenol cool down well below its freezing-point, and then shake the cylinder until solidification commences. This will give a first approximation to the freezing-

with give a first approximation to the freezingpoint. The phenol is now warmed gently as before until only a few crystals remain unmelted. The vessel is replaced in the cylinder and the liquid cooled o'5° to 1° below the point previously ascertained. It is now shaken until crystallisation sets in, and then occasionally until the maximum point is reached. The operation is repeated as often as requisite. The substance is now introduced, a sufficient quantity being taken to produce a depression of at least o'5°. In order to effect this the phenol is melted and the neck warmed with a small flame until the thermometer is loosened and can be withdrawn. As much phenol as possible is allowed to drain off the neck and off the thermometer, and the weighed quantity of substance

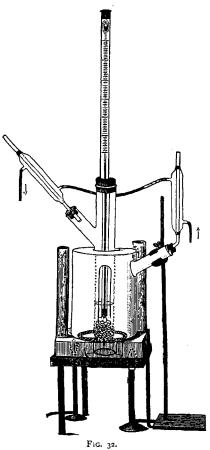


introduced. The thermometer is replaced, and any phenol which may have run out is wiped off from the outside of the vessel, which is then re-weighed. The freezing-point is determined as before.

The Ebullioscopic or Boiling-point Method (Raoult).—The boiling-point of a liquid is found to he affected by the presence of a dissolved substance in a similar manner to the freezing-point, that is, the boiling-point of a given quantity of a liquid is *raised* the same number of degrees by dissolving in it the same number of molecules of different substances, or, in other words, such weights of these substances as represent the ratio of their molecular weights. These facts were first clearly demonstrated by Raoult.

Statical Method.—The most convenient form of apparatus for determining molecular weight by this method is Beckmann's boiling-point apparatus shown in Fig. 32.

of which a It consists of a boiling-tube, through the bottom to conduct stout platinum wire is sealed, which is intended



neat to the external form and liquid bubone bles al Point. wire the Above is a layer, about an inch B-Iziss beads. deep, of object $\mathbf{f}o$ The the beads is to break up the bubbles and so prevent super la catin & and irregular Doiling. To the side Iinaba reflux condenser is attached to condense the vapours given off during the boiling. A Beckmann the runnometer is through the inserted of the mouth tube. This thurmometer is similar in construction to that used for freezcleterminaing-point it has a tions, but Dull. smaller The hoiling-tube is placed in the central Cavity of a hollow glass or porcelain jacket, which contains the same the boilingliquid as tube and is also provided with a condenser. This jacket prevents radiation from the boil-It is pro-

vided with two windows of mica. The jacket is clamped on a gauze ring supported on a square tray of asbestos placed upon a

ing-tube.

tripol. In the figure the lower part of the porcelain jacket and the asbestos tray are made transparent to show the position of the humers and the concentric rings of asbestos below the tray. The asbestos has a circular hole in the centre, which admits the lower end of the hoiling-tube. Two asbestos chimneys are fixed upright at the diagonal corners of the tray to carry off heated air and two burners are placed below theother two corners. The hoiling-point of the solvent is first ascertained. For this purpose henzene may be used. The Beckmann thermometer must be adjusted so that, when in the boiling liquid, the thread occupies the lower half of the scale. In order to adjust it, the hulb must be placed in water warmed gradually 6^2-7^2 alove the boiling-point of benzene, and the bead then detached as already explained in the description of the freezingpoint method.

The boiling-tube is carefully dried and weighed with the Sufficient henzene is poured in to cover the bulb of the fieads. thermometer, which is pushed down a little way into the beads, The condenser is attached to the side limb. A layer of 1-2 cm. of henzene is poured into the outer jacket, and the condenser fixed in position. The same water supply may be made to traverse both condensers. The two burners under the tray are lighted and the temperature regulated so that the benzene in the onter jacket boils briskly, whilst at the same time sufficient heat finds its way to the boiling-tube, through the gauze ring outside the concentric screens of asbestos below the tray, to keep the benzene in the state of steady ebullition. In about $\frac{1}{4}$ hour from the time the benzene boils in the inner tube the first reading may be made, and a fresh reading every five minutes until the temperature is constant, *i.e.*, does not vary more than 0'01°. As the atmospheric pressure may produce considerable variations in the reading, it is important to observe the barometer occasionally during the experiment, and to make a correction, which is about 0.043' for every 1 mm. below 760.

The temperature being constant, a pellet (0⁻1-0⁻2 gram) of fused naphthalene is carefully weighed and dropped into the boiling-tube through the condenser without interrupting the boiling. These pellets are conveniently made in a small bullet-mould.

The boiling-point will rise and after a few minutes will remain stationary. The temperature is noted. A second and third

determination may be made by introducing fresh pellets of naphthalene.

When the observations are complete, the apparatus is allowed to cool and the weight of benzene ascertained by weighing the boiling-tube and benzene.

As in the freezing-point method, the molecular weight is calculated from the weight of substance required to raise the boiling-point of 1 ∞ grams of solvent 1°, and the result multiplied by a coefficient which depends upon the nature of the solvent. The following is a list of solvents commonly employed and their coefficients and boiling-points :—

	j b.p.	<i>A</i> .	b p. k.
Ether	··· 35°	21.1 i Ethyl alcohol	78° 11.5
Acelone	56°	17.1 Benzene	79° 26.1
Chloroform	61°	36.6 Water	IOO° 5.2
Methyl alcohol	66°	8.8 Acetic acid	I18° 25'3
Ethyl acetate	··· 7 7°	26.8 Aniline	184° 32.2

The molecular weight is determined from the formula

$$M = \frac{100 \ kw}{dW}$$

in which w is the weight of substance, W that of the solvent, d the rise of boiling-point, and k the coefficient.

Example.—Using the same solvent and adding successively four pellets of naphthalene, the following results were obtained :—

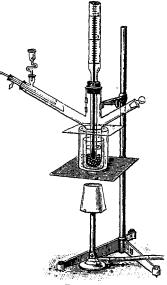
	w	W.	d	M.	Mean.
I	0 1866	21.313	0.185	126.6)
2	0.1893	,,	0.182	1283	128.3
3	0.1860	,,	0.185	126.0	120 3
4	0.1001		0.180	132.4	J
Calculated for $C_{10}H_8$: M = 128.					

A simpler and more convenient form of Beckmann apparatus, requiring much less solvent and giving equally accurate results, is shown in Fig. 33. It consists of a boiling-tube furnished with two side pieces, one of which is stoppered and serves to introduce the substance and the other acts as a condenser. The boiling-tube stands on an asbestos pad and is surrounded by two short concentric glass cylinders surmounted by a mica plate. The other parts of the apparatus are similar to those in the older form and the process is conducted in the same way. *Example*—Ten c.c. of benzene were used and two pellets of naphthalene were added.

	20.	<i>W</i> .	d.	MI.	Mean.
1	0.5025	8'74 8'74	0'483	I3I.I	<u>)</u>
2	0.2072	8.74	0°483 0°485	127.6	} 129.3

Dynamical Method.-- A third, somewhat different and less accurate, method for determining the boiling-point is one devised by Sakurai and

modified by Landsberger and later by Walker and Lumsden. The apparatus of Walker and Lumsden is shown in Fig. 34, and consists of three vessels, a boiling flask, A, a tulie, B, graduated, in c.c. and an outer jacket of glass, C. The boiling flask is provided with a safety tube, D, and a bent tube, F, which is connected with another bent tube, F, passing through a cork to the bottom of the graduated tube, B. A thermometer graduated in inserted tenths is through a second hole



FLG. 33.

in the same cork. There is a small hole at G in the graduated tube below the cork through which the vapour of the boiling liquid escapes into the outside jacket, and is condensed by a condenser not shown in the diagram. The outer jacket, C, is attached by a cork surrounding B. A small quantity of solvent (5-10 c.c.) is introduced into the tube B and a larger quantity of the same solvent into the boiling flask, A. The vapour from A passes into B and raises it to the boiling-point, which is read off. The excess of liquid which has condensed is poured out. The weighed

4I

substance is introduced and the boiling continued. When a steady temperature is reached, the new boiling-point is determined; the tube is immediately disconnected from the flask, the flame removed, and the volume of the solvent is read off as accurately as possible. By repeating the process,

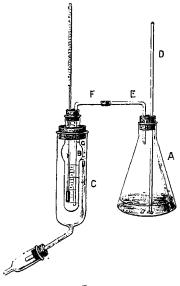


Fig. 34.

several determinations may be carried out with the same solvent and the same material. The weighing of solvent for fresh each estimation of new portions of substance is also avoided. The main precautions to be taken are (1) to ensure steady boiling in the flask, Λ , by introducing fragments of porous pot, and (2) to conduct the boiling at such a rate that the drops fall slowly and regularly from the condenser. The inaccuracies of the

method arise from constant change of concentration throughout the operation and from impurity in the solvent, the boiling-point of which will have a tendency to rise as the distillation proceeds. *Examples.*—

	- 7U.	Volume of soluent. ¹	d.	M. Mean.
I	0.8109 grm. (urea) 0.8109 ,,	17.5 c.c. (alcohol)	I '04°	69 69
2	0.8109 ,	33.1 ,,	0.25	65 1 07
	Calculate	d for CON ₂ H ₄ ; M	=60.	

1 The constants for liquids at the boiling-point (= constant divided by the specific gravity of the solvent at the boiling-point) are as follows :-

Alcohol	•••		15.60	Acetone		32.30
Ether	•••	••	30,30			26'00
Waler	•••	•1	5'40	Benzene	•••	3≎.80

Although the boiling-point method is able to dispose of a greater number of convenient solvents than are suitable for freezing-point determinations, it is never so accurate, mainly on account of the difficulty of avoiding fluctuations in the boiling-point, due to radiation, to the dripping of cold liquid from the condenser, to impure solvent, and to barometric fluctuations.

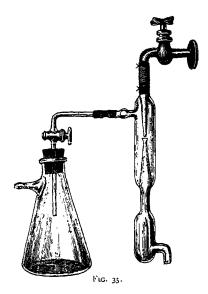
Molecular Weight of Organic Acids

Determination by means of the Silver Salt.-The basicity of an organic acid being known, the molecular weight can be determined by estimating the amount of metal in one of its normal salts. The ratio of metal to salt will be that of the atomic weight of the metal to the molecular weight of the salt. The silver salts are usually selected for these determinations. since they are, as a rule, normal, *i.e.* neither acid nor basic ; they are only slightly soluble in water, and are consequently readily obtained by precipitation, and finally they rarely contain water of crystallisation. On the other hand they are very unstable, being quickly discoloured when exposed to light, and often decomposing with slight explosion when heated. Silver benzoate may be prepared by way of illustration. Weigh out roughly 2-3 grams of benzoic acid into a flask, and add about 20 c.c. of water and an excess of dilute ammonia. Boil the solution until the escaping steam has nearly lost the smell of ammonia, and then test the liquid from time to time until it is neutral to litmus. Cool the flask under the tap, and add an excess of silver nitrate solution $(3-4 \text{ grams AgNO}_2)$. Filter with the filter-pump.

Filtration under Reduced Pressure.—A filter-pump is an essential part of a laboratory fitting. It consists of a good water-jet aspirator (see Fig. 35), which is fixed to the water-tap by a stout piece of ruliher tubing well wired at both ends. The joint is wrapped round with cloth or leather wired on to the rubber. The side tube of the aspirator is connected by *pump tubing* to an empty filter flask or hottle by means of a glass tap. A second glass tube or side piece is put in connection with the filter flask by means of ruliber tubing. The object of inserting a vessel between the pump and the filter flask is to prevent

water running back when the aspirator is stopped. Before stopping the pump, close the glass tap. Turn off the water, and then lift the tap out of its socket for a moment to equalise the pressure.

Use a porcelain funnel and filter flask, different sizes of which are shown in Fig. 36. The bottom of the funnel is covered with a disc of filter paper. After filtering, wash three or four times



with a little cold water, press the precipitate well down and let it Remove the drain. precipitate and spread it on a piece of porous plate, and place it in vacuum-desiccator а sulphuric acid. over There are several useful forms of vacuumdesiccator. two of which are represented in Fig. 37.

The ground rims are greased with vaseline or a mixture of bees-wax and vaseline, and the air is exhausted by attaching the tube of the water-pump to the glass tap of the desiccator.

If the substance is left overnight in the desiccator it will he dry by the next day. The silver salt should be protected as far as possible from the light. When the precipitate is thoroughly dry, weigh about 0'3 gram into a weighed porcelain crucible. Cover with the lid and heat, at first gently, over a small flame. When the first reaction is over, heat the crucible for a few minutes to a dull red heat, and then allow it to cool in a desiccator. The silver salt will be completely decomposed and leave a dull white residue of silver. The crucible is now weighed and the weight of silver determined.








Fig. 37.

If W is the weight of salt, w the weight of silver, and n the basicity of the acid, the molecular weight of the silver salt is determined from the following formula :—

$$\frac{W \times 10\$ n}{w}$$

The molecular weight of the acid is then obtained by deducting n atoms of silver and adding n atoms of hydrogen.

Example—0.3652 grm. silver benzoate gave 0.1720 grm. silver.

 $\frac{108 \times 0.3652}{0.1720} - 108 + I = 122'2.$ Calculated for C₇H₆O₂; M = 122

Molecular Weight of Organic Bases

Determination by means of the Platinum Salt.— The organic bases form, like ammonia, crystalline chloroplatinates with platinic chloride of the general formula $B_2H_{22}PtCl_{0}$. By estimating the amount of platinum present in the salt, it is possible to calculate the molecular weight of the platinum compound, and consequently that of the base.

Dissolve about I gram of an organic base (brucine, strychnine, quinine, &c.) in 10 c.c. of a mixture of equal volumes of concentrated hydrochloric acid and water. To the clear hot solution add excess of platinic chloride and let it cool. Vellow microscopic crystals of the chloroplatinate of the base separate. (If the chloroplatinate of the base is very soluble in water, such as aniline, it must be washed with strong hydrochloric acid, pressed on a porous plate and dried in a vacuum-desiccator over solid caustic potash.)

Filter on the porcelain funnel with the pump and wash three or four times with small quantities of cold water. Press the precipitate down and dry on a porous plate in the vacuum-desiccator. When thoroughly dry, weigh out about 0.5 to I gram of the compound into a porcelain or platinum crucible, and heat gently with the lid on, and then more strongly until the organic matter is completely burnt away. Cool the crucible in the desicca.or and weigh.

The molecular weight of the salt is calculated from the weight w of the platinum, and W of the salt, according to the formula (the atomic weight of platinum being 195) :---

$$\frac{W \times 195}{w}$$

To determine from this the weight of the base, it is necessary to deduct from the molecular weight of the salt that of H_2PtCl_6 , and as two molecules of the base are contained in the salt, the result is halved.

Example-0'7010 grm. of aniline chloroplatinate,

$$(C_6H_5NH_2)_2H_2PtCl_c,$$

gave 0.2303 grm. platinum.

$$\frac{594'2 - 409'9}{2} = 594'2.$$
 M. W. of the salt.
$$\frac{594'2 - 409'9}{2} = 92'15.$$
Calculated for C₆H₇N ; M = 93.

Preparations

General Remarks.—Carefully read through the method. References to the process are given under each heading. Be clear as to the objects of the various steps described and the nature of the materials employed. It cannot be too strongly urged that in all cases where any doubt exists as to the nature of an operation, a preliminary trial should he made in a test-tube with a small quantity of the substance. This is especially necessary in crystallisation where the quantity and character of the solvent are unknown. A vast amount of time and material is thereby saved. A small stock of clean and dry test-tubes $(5 \times \frac{5}{6}$ and smaller sizes) should always he at hand for this purpose; also watch-glasses for microscopic examination of solid substances.

The yield of either the crude or purified product should always be ascertained, and the purity of the product determined either by the boiling-point or melting-point. A small rough balance with celluloid pans, for use on the hench, is indispensable.

Select vessels of a size appropriate to the quantities dealt with. Never use beakers for boiling or evaporating liquids, but flasks and basins. Use ordinary, carefully selected, corks rather than rubber stoppers (which are attacked by many organic liquids), and soften them well before use. The *reactions* described at the end of each preparation are to be done in testtubes, and should not be neglected.

Above all, work with suitable, compact and clean apparatus on a *clean bench*. The best results are usually obtained when the preparation is carried out with something of the care and accuracy of a quantitative analysis.

Where the *asterisk* occurs, it signifies that the operation must be conducted in the fume cupboard.

Whilst the preparation is in progress, utilise the spare minutes in reading the notes in the *Appendix*.

To facilitate reference to general manipulative processes, which are described as they occur in conjunction with different preparations, the following table is added.

Solids.			Page.
Filtration			53
Filtration under reduced	pressure	e	··· 43
Crystallisation			52
Fractional crystallisation			
Sublimation	•••		226
Determination of melting			
Liquids.			
Dehydration	•••		56
Determination of boiling	∙point	•••	58
Distillation under reduced	d pressu	re	84
Distillation in steam	•••		107
Fractional distillation			
Determination of specific	gravity	•••	56
Liquids and Solid.	s.		
Heating under pressure			
Determination of rotatory	r power	•••	116
Mechanical stirring		•••	90, I47

Purification of Methylated Spirit and Spirits of Wine Methylated spirit, or spirits of wine 60-70 "over-proof," may generally replace the more costly absolute alcohol as a solvent after undergoing a process of purification. The methylated spirit must be of the old kind, consisting of a mixture of 9 parts spirit of wine and I part purified wood-spirit, without the addition of paraffin *i.e.*, it should give a clear solution with water. It is, however, preferable to use rectified spirits 60-70 over-proof which can be bought free of duty by teaching institutions on application to the Inland Revenue Board.

Methylated spirit contains, in addition to ethyl and methyl

alcohols, water, fusel-oil, acetaldehyde, and acetone. It may be freed from aldehvde by boiling with 2-3 per cent. solid caustic potash on the water-bath with an upright condenser for one hour, or if larger quantities are employed, a tin bottle is preferable, which is heated directly over a small flame (see Fig. 38). It is then distilled with the apparatus shown in Fig. 39. The bottle is here surmounted with a T-piece holding a thermometer. The distillation is stopped when most of the spirit has distilled and the thermometer indicates 80°. A further purification may be effected by adding a little powdered permanganate of potash and by a second distillation, but this is rarely necessary. The same method of purification may be applied to over-proof spirit, which will hence-




forth be called *spirit* as distinguished from the purified product or absolute alcohol.

Ethyl Alcohol, C₂H₃.OH

Conmercial absolute alcohol may be used for the preparations which follow. It is obtained by distilling crude spirits of wine over quicklime, and usually contains about 0'5 per cent. of water.

Properties.—Pure ethyl alcohol boils at 78.3°, and has a sp. gr. of 0.793 at 15°. It mixes with water in all proportions COHEN'S ADV. P.O.C. *Reaction.*—A delicate test for ethyl alcohol is the *iodoform* reaction. Pour a few drops of alcohol into a test-tube and add about 5 c.c. of a solution of iodine in potassium iodide, and then dilute caustic soda solution until the iodine colour vanishes. Shake up and warm very gently to about 60°. If no turbidity or precipitate appears at once, set the test-tube aside for a time. Yellow crystals of iodoform will ultimately deposit, which have a peculiar odour, and a characteristic star shape when viewed under the microscope. The same reaction is given with



110. 39.

other substances, such as acetone, aldehyde, &c., but not with methyl alcohol.

PREPARATION I.

Potassium Ethyl Sulphate, C2H5O.SO2.OK

Dabit Ann. Chim. Phys. 1800, (1) 34, 300; Claesson, J. prakt. Chem. 1879 (2) 19, 246.

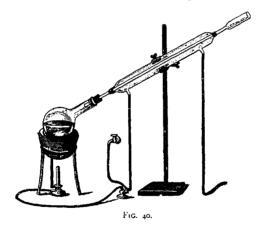
70 grms. (87 c.c.) alisolute alcohol.¹

50 " (27 c c.) conc. sulphuric acid.

The alcohol is poured into a round flask $(\frac{1}{2}$ litre) and the sulphuric acid is slowly added and well mixed by shaking. A

¹ For the preparation of methyl potassium sulphate the same quantity of untibyl alcohol is used; in other respects the two processes are identical. The yield is 45-50 grams.

considerable amount of heat is developed in the process. The flask is now fitted with a reflux condenser (see Fig. 40) placed upon the water-bath and heated for 2-3 hours. The product now contains in addition to ethyl hydrogen sulphate, free sulphuric acid and unchanged alcohol. The liquid on cooling is poured into $\frac{1}{2}$ litre of cold water in a large basin and well stirred. It is neutralised by adding chalk ground into a thin paste with water. This precipitates the free sulphuric acid as calcium sulphate and converts the ethyl hydrogen sulphate into the soluble



calcium salt. The inixture is heated and filtered through a large porcelain funnel (see Fig. 36) at the filter-pump, and the precipitate pressed well down. The clear filtrate is heated on the water-bath and a solution of potassium carbonate (about 50 grams) is added in small quantities until the liquid is slightly alkaline. To ensure complete precipitation a little of the clear liquid should be tested with a solution of potassium carbonate before proceeding.

The calcium salt is thereby converted into the soluble potassium salt and calcium carbonate is precipitated. The latter is removed by filtration, as before, and the filtrate concentrated on the water-bath to a small volume until a drop of the liquid, removed on the end of a glass rod, crystallises at once on cooling.

E 2

The potassium ethyl sulphate is filtered and washed with a little spirit or methylated spirit.¹

Crystallisation .- The substance should now be recrystal-The success of many operations in practical organic lised. chemistry depends upon skill in crystallisation. The first essential is to select a suitable solvent, that is, one which dissolves much more of the substance at a high than at a low temperature. To discover a suitable solvent a small quantity of the substance (o I gram is sufficient) is placed in a test-tube and a few drops of the solvent poured in. The common solvents are water, inethyl and ethyl alcohol, ethyl acetate, acetic acid, acetone, benzene (also toluene and xylene) nitrobenzene, petroleum spirit and ligroin, chloroform and carbon tetrachloride. If the substance dissolves on shaking without warming or does not visibly diminish on boiling, it may be discarded as unsuitable. If it dissolves on heating or boiling and crystallises on cooling in considerable quantity, it may be employed. Sometimes solutions can be supercooled. In such cases, rubbing the sides of the test tube with a glass rod will cause the substance to deposit. A convenient method of crystallisation may be occasionally employed by using two miscible solvents in one of which the substance is soluble and in the other insoluble. The substance is then dissolved in a small quantity of the first solvent and the second added gradually until a turbidity appears. Alcohol and water, and benzene and petroleum spirit are often used in conjunction in this way. If a substance of low melting-point is to be crystallised care should be taken that sufficient solvent is present to prevent the substance separating at a temperature at which it is still liquid. The interval of temperature may be increased after the solution has reached the ordinary temperature, by cooling it in a freezing mixture, when some of the solid will be deposited.

In the present instance spirit or methylated spirit (purified) will be found an efficient solvent for potassium ethyl sulphate. The following is the mode of procedure when a volatile or inflammable solvent is used : the substance is placed in a round flask attached to an upright condenser and heated on the waterbath. The form of apparatus is that already described (see Fig.

 $^{^{1}}$ If methylated spirit is used it must be purified according to the method described on p. $_{48}$

40.) Small quantities of spirit are added and kept boiling until a solution is obtained. A small quantity of impurity may remain undissolved. The hot solution is at once decanted or filtered

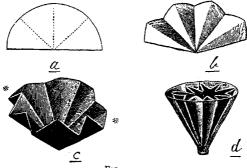


FIG. 41.

through a *fluted filter* (Fig. 41) or hot water funnel (Fig. 42) into a beaker and allowed to cool.

A fluted filter is made by first folding a large circular filter paper in the ordinary way. It is then half opened out and the two quadrants folded towards the middle line (see a, Fig. 41), This makes three creases with the hollows on the same side. The filter is now turned over and each section folded down the



FIG. 42.

centre so that the hollows of the four new creases alternate with the ridges of the three others as shown at b. The paper when opened now appears like c. The two rectangular flutings indicated by an asterisk have still to be divided by a crease down the middle. The filter is now pushed well into the funnel, the stent of which is cut off short as shown at d.

A hot-water funnel is shown in Fig. 42. It consists of a jacketed metal funnel, with a projecting metal tube. The vesse I is partly filled with water which is hoiled by placing a small burner under the end of the tube. The glass funnel is placed within the metal-jacket. By keeping the liquid hot, crystallisation in the filter is thus prevented.

Before filtering an inflammable liquid such as alcohol the flame must be removed. The potassium ethyl sulphate is dried on a plate of unglazed earthenware or on a thin pad consisting of three or four sheets of filter paper, with another sheet over the crystals to keep out the dust. On concentrating the mother liquors on the water-bath, a further quantity of crystals may be obtained. Yield 35-40 grams. The following equations express the chemical reactions which occur:

$$C_2 \cdot I_5 O \cdot I + H_2 S O_4 = C_2 \cdot I_5 S O_4 H + H_2 O$$

Ethyl hydrogeu sulphate.

2.
$$2C_2H_3SO_4II + CaCO_3 = (C_2]I_3SO_4)_2Ca + H_2O + CO_2$$

Calcium ethyl sulphate.

3.
$$(C_2H_5SO_4)_2Ca + K_2CO_3 = 2C_2H_5SO_4K + CaCO_3.$$

Potassium ethyl sulphate.

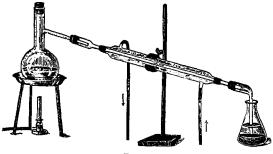
Properties. Colourless, foliated crystals; easily soluble in water and dilute alcohol, less soluble in absolute alcohol.

Reactions. 1. Dissolve a little of the recrystallised salt in water, and add barium chloride solution. There is no precipitate, as the barium salt of ethyl hydrogen sulphate is soluble in water. 2. Boil a little of the solution of the salt with a few drops of dilute hydrochloric acid for a minute and add barium chloride. A precipitate of barium sulphate is formed, as, on boiling ethyl hydrogen sulphate in aqueous solution, it is decomposed into sulphuric acid and alcohol (see *Appendix*, p. 234).

PREPARATION 2.

Ethyl Bromide (Monobromethane), C₂H₅Br.

De Vrij, *Jahresber.*, 1857, 441, 100 grms. potassium bromide. 100 " (54 c.c.) conc. sulphuric acid, 60 " (75 c.c.) absolute alcohol, Fit up the apparatus as shown in Fig. 43. The distilling flask should have a capacity of not less than I litre, and is attached to a long condenser. An adapter is fixed to the end of the condenser, dipping into a conical flask (250 c.c.), which serves as receiver. The alcohol and sulphuric acid are mixed in the distilling flask and cooled to the ordinary temperature under the tap. The potassium bromide, coarsely powdered, is then added. The flask, which is closed with a cork, is fixed to the condenser and heated on the sand-bath. A sufficient quantity of water is poured into the receiver to close the end of the adapter. After a short time the liquid in the flask begins to boil and froth up, and the ethyl bromide, in the form of heavy



F)G. 43.

drops of colourless liquid, distils and collects at the bottom of the receiver. If the liquid threatens to froth over, the flask must be raised from the sand-hath for a moment. The distillation is continued until no further drops of oil appear at the end of the condenser. As the ethyl bromide has a low boiling point $(3^{8}-39^{\circ})$, it is desirable to surround the receiver with ice during this operation. The distillate is now removed and poured into a separating funnel (Fig. 44), and the *lower layer* of ethyl bromide separated. The water is thrown away and the ethyl bromide poured back together with about an equal bulk of dilute sodium carbonate solution and shaken up. The ethyl bromide is withdrawn, as before, and again shaken up with water. Finally, it is carefully separated from the water and run into a dry distilling flask. The small quantity of water which remains, and renders the liquid turbid, is removed by adding a dehydrating agent.

Dehydration. Moisture can be readily removed from liquids by adding a solid hygroscopic substance which does not act



FIG. 44.

chemically upon the liquid. The common dehydrating agents are calcium chloride. potassium carbonate, sodium sulphate (anhydrous), quickline, &c. Alkalis cannot of course be used for dehydrating organic acids, nor can calcium chloride be employed in conjunction with alcohols or organic bases, with which it combines. In the present instance it can be used. A few small pieces of the granulated or fused calcium chloride are added to the liquid. The flask is corked and left to stand for some hours until the liquid becomes clear. It is then distilled. A thermometer is inserted into the neck of the flask with the bulb just helow the side tube. The flask is attached to a condenser and heated gently on the water-

bath, so that the liquid distils at a moderate speed (2-3) drops a second). The temperature is noted and the portion boiling at $35-43^{\circ}$ collected in a separate flask. This consists of ethy I bromide which may contain a little ether. Yield 75-80 grams.

 $\begin{array}{l} C_{2}H_{5}OH+H_{2}SO_{4}=C_{2}H_{5},H.SO_{4}+H_{2}O.\\ \text{Alcohol.}\\ C_{2}H_{5},H.SO_{4}+KBr=C_{2}H_{5}Br+KHSO_{4}.\\ \text{Ethyl bromide.} \end{array}$

Properties—Colourless liquid ; b. p. 38.8°; sp. gr. 1'47 at 15° (see Appendix, p. 234).

Determination of Specific Gravity.—A simple method for determining the specific gravity of liquids is as follows : A pyknometer, or small glass bottle, is used of about 20 to 30 c.c. capacity, with narrow neck, upon which a mark is etched and which is closed by a ground glass stopper (Fig. 45).

The bottle is thoroughly cleaned and dried by warming and aspirating air through it, after which it is allowed to cool and weighed. It is then filled with the liquid, which is poured in through a funnel, the stem of which is drawn out so as to pass through the narrow neck. The bottle is placed in a mixture of

snow or pounded ice and left a quarter to half an hour, until the contents have a temperature of o° . The meniscus is now adjusted until it coincides with the mark on the neck of the bottle. If more liquid has to be added, this may be done from a small pipette with capillary delivery tube; if some of the liquid has to be removed, a thin roll of filter paper may be inserted which will absorb it. The bottle is then stoppered, dried on the outside, left in the balance case for a quarter of an hour, and weighed. It is then emptied, cleaned, and dried, and filled with distilled water previously boiled. The water is cooled to o°, the meniscus adjusted and the bottle weighed, the same process being repeated as that just described.

The following expression will give the specific gravity of the liquid at o° compared with water at o° :--

$$\Delta = \frac{\tau v_3 - \tau v_1}{\tau v_2 - \tau v_1}$$

Where $w_1 =$ weight of empty bottle, $w_2 =$,, bottle and water at o°, $w_3 =$,, bottle and liquid at o°;

or, if compared with water at 4° , the above number must be multiplied by the density at $0^\circ = 0.999873$.

A very delicate and useful piece of apparatus, which is readily made with the lilow-pipe, is Perkins' modification of Sprengel's pyknometer.¹ It is especially adapted for small quantities of liquid and for the more volatile ones. The apparatus (Fig. 46) consists of a \bigcup -tube to hold from 2 to 10 c.c., drawn out at each end into a fine capillary. The one capillary limb, a, is bent outwards and is furnished with a small bulb ; the other, b, is bent at a right angle with the first. On the limb a, between the bulb and the top of the \bigcup -tube a mark is etched. The



F(G. 45-

¹ Trans. Chem. Soc. 1384, 45, 421.

tube is dried and weighed, and the liquid drawn in through the limb b_i , until it half fills the small bulb on the limb a. The apparatus is cooled in ice and water, and the meniscus adjusted to the mark on a by tilting the tube until the limb b has a horizontal position. To the end of this limb a piece of filter paper is applied, until the liquid sinks to the desired position in the

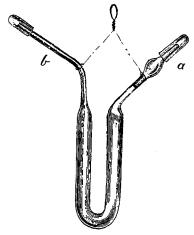


Fig 46.

limb a. The \bigcup -tube is then brought to the vertical position, loose glass caps placed over the ends of the two limbs, the apparatus carefully dried, and allowed to stand and weighed. The operation is then repeated with distilled water.

Example-An experiment with ethyl bromide gave the following result :--

Determination of the Boiling-point.—A correct determination of the boiling-point of a liquid is made with a standard thermometer, *i.e.*, one that has been calibrated, and the 0° and 100° points carefully determined. An ordinary thermometer corrected by a standard thermometer at Kew will serve equally well. Correction must also be made for barometic pressure. This is approximately 0.043° for every 1 mm. below 760 (Landolt). A further correction is required for the thread of mercury, which may project above the vessel. For this correction the following formula may be used :—

$$N(T - t)$$
0'000154.

Where T = apparent temperature in degrees.

- t = temperature of a second thermometer, the bulb of which is placed at half the length N above the vessel.
- N =length of the mercury column in degrees from above the vessel to T.

0.000154 = apparent expansion of inercury in glass.

This correction may be avoided by using short (Anschütz) thermometers, in which the mercury thread is entirely immersed in the vapour. A rough correction for points above 100° may be made hy determining the boiling points of pure organic substances, such as naphthalene, 216'6°, &c.

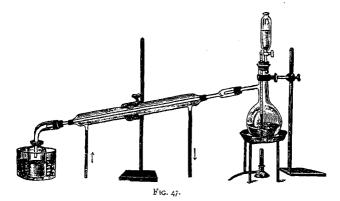
PREPARATION 3.

Ether (Diethyl Ether, Diethyl Oxide), $(C_2H_5)_2O$

V. Cordus (1544); Journ. Pharm., 1815, 1, 97; Williamson, Phil. Mag. (850, (3) 37, 350.

150 grms. (80 c.c.) conc. sulphuric acid. 85 " (110 c.c.) absolute alcohol.

A distilling flask $(\frac{1}{2}$ litre) is fitted with a double-bored cork. Through one hole a thermometer is inserted, the bulb of which must be covered by the liquid in the flask and through the other a tap-funnel passes. The side-tube of the distilling flask is fixed by a cork into the upper end of a long condenser. An adapter is fitted to the lower end and passes through the neck of a flask, which is surrounded by ice. The apparatus is shown in Fig. 47. The sulphuric acid and alcohol are cautiously mixed together in the distilling flask, which is then placed upon a sand-bath and attached to the condenser. The mixture is heated to 140° and alcohol is run in from the tap-funnel at the same speed as the liquid distils (about three drops a second). The temperature must be kept constant at $140-145^{\circ}$. When about twice the quantity of alcohol contained in the original mixture has been added and converted into ether, the distillation is stopped. The receiver now contains, in addition to ether, alcohol, water and sulphurous acid. The liquid is poured into



a large separating funnel and a small quantity (30-40 c.c.) of dilute caustic soda added and well shaken. After settling, the caustic soda solution is drawn off below, and about the same quantity of a strong solution of common salt added, and the process of shaking and drawing off repeated. The ether, which is now free from sulphurous acid and from most of the alcohol, still contains water. It is therefore poured into a large dry distilling flask and some pieces of solid calcium chloride added. It is allowed to stand loosely corked overnight. The distilling flask is now attached to a long condenser and heated on the water-bath. The ether, which distils, still contains traces of alcohol and water, which it obstinately retains and from which it can only be freed by a further treatment with metallic sodium. A few very thin slices of sodium are dropped into the receiver and the vessel closed with a cork, through which an open calcium chloride tube is inserted to allow any hydrogen to escape and to prevent the entrance of moisture

When the sodium produces no further action, the ether is decanted from the sodium residues into a distilling flask and distilled on the water-bath. A thermometer is placed in the neck of the flask to indicate the boiling-point, which should be constant at 35°.

> $C_2H_5OH + H_3O_4 = C_9H_5O_4H + H_9O_1$ $C_{3}H_{5}SO_{4}H + C_{3}H_{5}OH = C_{5}H_{5}OC_{7}H_{5} + H_{5}SO_{4}$

Properties .- Colourless, mobile liquid ; b.p. 35°; sp. gr. 0.720 at 15°; lurns with a luminous flame; not miscilile with water; 9 parts of water dissolve 1 part of ether, and 35 parts of ether dissolve I part of water at the ordinary temperature. See Appendix, p. 236.

Commercial Ether is made from methylated spirit and contains alcohol, water, and other impurities, and for many



Fus. 48.

reactions requires to be purified. The following method of purification may be employed. The ether is distilled over a little coarsely powdered caustic potash, then placed in contact with solid calcium chloride for several hours, and finally decanted and treated with metallic sodium. It is convenient to use a sodium knife (Fig. 48) or press (Fig. 49) for preparing the sodium. In the former the metal can be cut into very thin slices, and in the latter it is pressed into fine wire through a circular steel die. It must be remembered that ether is highly inflammable, and also exceedingly volatile, and great care should be taken that no flame is in the neighbourhood of the liquid. It must on no account be distilled over the bare flame, but always from the water-bath, and then with a long well-cooled condenser. The distillation of large quantities should be avoided as far as possible. In such cases it is convenient to employ a distilling flask of moderate size (250 c.c.), and to add, as the liquid distils, a fresh supply of ether or ethereal liquid from a tap-funnel inserted through the neck of the flask, which can be done without interrupting the distillation.

PREPARATION 4.

Ethylene Bromide, CH₂Br. CH₂Br.

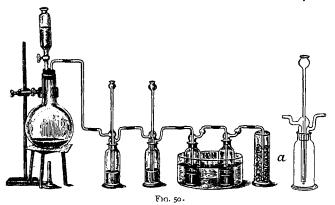
Balard, Ann. Chim. Phys. 1826 (2), 32, 375; Erlenmeyer. Bunte, Annalen, 1873, 168, 64.

25	gmis	. (30 c.c.) absolute alcohol.								
150	"	(80 c.c.) conc. sulphuric acid.								
200	,,	(65 c.c.) bromine (which must be measured								
out in the fume-cupboard).										
300	"	of a mixture of 100 grms. (124 c.c.) alcohol								
		and 200 grms. (108 c.c.) conc. sulphuric								
		acid.								

Fit up an apparatus as shown in Fig. 50. It consists of a round flask (2 litres), which is furnished with a doulde-bored cork. A tap-funnel is inserted through one hole and a delivery tube through the other, lay which it is connected with two wash-bottles with safety tubes. A useful form of wash-bottle is that shown in Fig. 50 and in section at a. Otherwise a three-necked Woulff bottle will serve, with a long tube inserted through the central neck. The wash-bottles are one-third filled with caustic soda solution. The two ordinary wash-bottles standing in the trough of water contain the bromine. The first contains about 50 c.c. of bromine and 1 c.c. of water and the second about 15 c.c. of bromine and 1 c.c. of water. The latter is attached to a wide **U** tube or cylinder containing pieces of soda-lime. If a cylinder is used a layer of glass fragments or marbles should

form a layer round the orifice of the inlet tube with the sodalime above.

The joints being tight, the mixture of 25 grams of alcohol and 150 grams of sulphuric acid is run into the large flask containing a little dry sand and heated with a small flame on the sand-bath until a steady stream of gas is evolved. When this occurs the mixture of alcohol and sulphuric acid is dropped in slowly from the tap-funnel. It is important to moderate the temperature to prevent excessive frothing and the separation of carbon, which, however, cannot altogether be avoided. A considerable quantity of sulphur dioxide which is evolved with the ethylene



is removed by the caustic soda in the wash-bottles. If the water surrounding the bromine bottles becomes warm, small lumps of ice should be thrown in. The caustic soda should be occasionally renewed, otherwise sulphur dioxide may pass into the bromine and reduce it to hydrobromic acid. If the pressure in the apparatus causes a back rush of bubbles through the tap-funnel attached to the flask, the difficulty is met by inserting the stopper in the tap-funnel. After a few hours the bromine in hoth vessels is decolourised or at least changes to a straw colour. The crude ethylene bromide is removed and shaken with dilute caustic soda solution, then with water, scparated from the aqueous layer and dehydrated over small pieces of calcium chloride. It is decanted or filtered from the calcium chloride and distilled. The distillate is collected at 130–132°. The yield is nearly equal to the weight of bromine taken.

$$C_2H_3(OH) - H_2O = C_2H_4$$

 $C_2H_4 + Br_3 = C_2H_4Br_2.$

Properties.—Colourless liquid, which solidifies, at 0° to a crystalline mass and melts at 9° ; b.p. 1315°; sp.gr. 2'19 at 15°.

Reaction.—Attach a 100 c.c. flask to a short upright condenser (see Fig. 86) and to the upper end of the condenser attach a vertical delivery tube, dipping into an ammoniacal cuprous chloride¹ solution. Pour 2—3 c.c. of ethylene bromide into the flask with 4 times its volume of strong methyl alcoholic potash, which is prepared by boiling methyl alcohol with excess of caustic potash on the water-bath with upright condenser. On gently heating, a rapid evolution of acetylene occurs and the characteristic brown copper compound $(C_2H_2Cu_2,H_2O)$ is precipitated from the cuprous chloride solution.

 $C_2H_4Br_2 + 2KOH = C_2H_2 + 2KBr + 2H_2O.$ Accerpteue.

See Appendix, p. 237.

PREPARATION 5.

Acetaldehyde, CH₃.CO.H

Liebig, Annalen, 1835, 14, 133; Staedeler, J. prakt. Chem., 1859, (1) 76, 54.

100 grms. potassium bichromate 420 c.c. water.

A mixture of 100 grms. (125 c.c.) alisolute alcohol and 140 grms. (75 c.c.) conc. sulphuric acid.

100 c.c. methylated ether, which has been left to stand over solid caustic potash for a few hours, and then distilled off from the water-bath.

A round flask (14 litre) is provided with a double-hored cork.

¹ Amnoniacal cuprovs chloride is made as follows: Boil up copper oxide and metallic copper with conc. hydrochloric acid for a short time until the liquid is nearly colourless, and pour the liquid into water. The white cuprous chloride is washed once or twice by decantation and dissolved in a strong solution of ammonium chloride. When required a little ammonia is added sufficient to give a clear blue solution.

A bent tube, which passes through one hole, connects the flask with a condenser and receiver. A tap-funnel is inserted through the other hole. The flask is placed upon a sand-bath, and the receiver is cooled in ice. It is important that all the corks should he tight, as a small leak will considerably diminish the yield. The potassium bichromate in small pieces and the 420 c.c. of water are placed in the flask and gently warmed. The flame is then removed, and the mixture of alcohol and

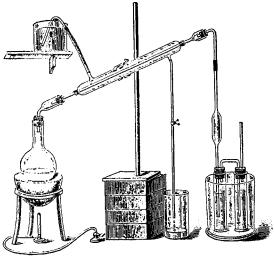


FIG. 51.

sulphuric acid, which may be used warm, is slowly added from the tap-funnel. The flask is occasionally shaken. A considerable vise of temperature occurs and the liquid darkens, whilst aldehyde, with a little water and alcohol, distils. When the mixture has all been added, the flask is heated on the sand-bath until all the aldehyde has distilled (about 150 c.c.), which may be determined by removing the cork from the flask and noticing if the smell of aldehyde is still perceptible. The distillate is now redistilled on the water-bath in the apparatus shown in Fig. 51.

COHEN'S ADV. P. O. C.

The flask is attached to an upright condenser in which the water is kept at a temperature of $30-35^{\circ}$. Alcohol and aqueous vapour condense in the condenser : the aldehyde, on the other hand, passes by a tube attached to a 100 c.c. pipette into two narrow (100 c.c.) cylinders, one-third filled with the dry ether, and cooled in ice-water. The aldehyde readily dissolves in the ether and is rapidly absorbed. If the ethereal solution is now saturated with dry ammonia gas, the whole of the aldehyde

separates out in the form of colourless crystals of aldehyde-ammonia, CH_3 , $CH.OH.NH_2$. The apparatus for preparing the dry ammonia is shown in Fig. 52. The flask containing strong ammonia solution is heated by a *small* flame, when the gas is readily evolved and passes up the tower, which is filled with soda-lime or quicklime. The ethereal solution is saturated with the gas, and is then allowed to stand for an hour.

The ether is then decanted from the crystals, which are drained at

the filter-pump, washed with a little ether, and finally dried in the air on filter-paper. Yield of aldehyde-ammonia, 25-30 grams. It may be used for the reactions described on p. 67.

Pure aldehyde may be prepared from the aldehyde-ammonia as follows: The crystals are dissolved in an equal weight of water and distilled on the water-bath with a mixture of 13 parts of concentrated sulphuric acid and 2 parts of water, the receiver heing well cooled in ice. The temperature of the water-bath is gradually raised until the water hegins to hoil, and the distillation is then interrupted. The distillate is dehydrated over an equal bulk of calcium chloride, from which it is distilled in the water-bath, heated to 30°. The anhydrous aldehyde is kept in a well-stoppered hottle.

 $\begin{array}{l} {}_{3}C_{2}H_{5}(OH)+K_{2}Cr_{2}O_{7}+4H_{2}SO_{4}={}_{3}C_{2}H_{4}O+K_{2}SO_{4}+\\ Cr_{2}(SO_{4})_{3}+7H_{2}O\\ C_{2}H_{4}O+NH_{3}=CH_{3}CH.OH.NH_{2}\\ {}_{2}CH_{3}CH.OH.NH_{2}+H_{2}SO_{4}={}_{2}CH_{3}.CO.H+(NH_{4})_{3}SO_{4}. \end{array}$



FIG 52.

Properties.—Colourless liquid with a distinctive smell; b.p. 21°; sp. gr. 0'807 at 0°; soluble in water, alcohol and ether.

Reactions.—Acetaldehyde and many of the aliphatic aldehydes are characterised by the following reactions :—

I. Prepare a little ammonio-silver nitrate by adding dilute ammonia drop by drop to silver nitrate solution until the precipitate just dissolves. Add to a third of a test-tube full of the ammonia-silver nitrate solution about I c.c. of aldehyde, and place it in a beaker of hot water. A mirror of metallic silver is deposited. $Ag_2O + C_2H_4O = Ag_2 + C_2H_4O_2$ (acetic acid).

2. To I c.c. of aldehyde add 2-3 times its volume of a cold saturated solution of sodium bisulphite and shake up. The additive compound, $CH_3CH.OH.SO_3Na$, crystallises out on standing. A crystal of the substance introduced into the liquid will hasten its formation. The bisulphite solution is prepared either by dissolving sodium metabisulphite in water, or by passing sulphur dioxide into soda crystals covered with a layer of water. It forms an apple-green solution, smelling strongly of sulphur dioxide. The sulphur dioxide is conveniently obtained from a bottle of the liquid which can be purchased, or by dropping concentrated sulphuric acid on to solid sodium sulphite,

3. A solution of magenta decolourised by sulphur dioxide becomes violet on the addition of a drop of aldehyde (Schiff). Prepare a weak solution of magenta by dissolving a crystal in half a test-tube of water and bubbling in sulphur dioxide until the colour disappears. Now add a few drops of aldehyde.

4. Boil a few drops of aldehyde with I-2 c.c. of caustic potash solution. The liquid becomes yellow and a brown resinous precipitate is formed.

5. Add a drop or two of concentrated sulphuric acid to 1 c.c. of aldehyde. The mixture becomes hot in consequence of the aldehyde undergoing polymerisation to paraldehyde $(C_2H_4O)_{3}$, b.p. 124°, which separates as an oil on adding water. See *Appendix*, p. 238.

Methyl Alcohol, CH₃.OH

Commercial methyl alcohol is obtained by purifying wood spirit. It often contains a little acetone, which may be detected by the iodoform reaction (see p. 50). It may, if necessary, be purified by boiling it, using an upright condenser, with 3-4 per cent. of solid caustic potash on the water-bath, and then distilling. It is freed from water by standing for twenty-four hours in a flask one-third filled with freshly-burnt quicklime, and re-distilling from the water-bath, using a thermometer.

Properties.—Colourless liquid ; b. p. 66—67°; sp. gr. 0796 at 20°.

PREPARATION 6.

Methyl Iodide (Iodomethane), CH₃I

Dumas and Peligot, Annalen, 1835, 15, 20.

18 grms. methyl alcohol.
5 ,, red phosphorus
50 ,, iodine

Attach a flask (250 c.c.) to an upright condenser, and bring into it the methyl alcohol and red phosphorus. Add the iodine gradually by detaching the flask for a moment from the condenser. A considerable evolution of heat occurs. When the iodine has been added the flask is left attached to the condenser over night, and the contents then distilled from the water-bath using a similar apparatus to that of Fig. 43, p. 53. The distillate is shaken up with dilute caustic soda in a separating funnel, to remove iodine and hydriodic acid. If sufficient caustic soda has been used the lower layer of methyl iodide will be colourless. Separate the methyl iodide, add a few pieces of solid calcium chloride, and after standing until clear, distil from the water-bath with thermometer. Yield 45 grams. Ethvl iodide and the other alkyl iodides are prepared in precisely the same fashion.

$$5CH_3OH + P + 5I = 5CH_3I + H_3PO_4 + H_2O.$$

Properties.—Colourless, highly refractive liquid; b. p. 45°; sp. gr. 2'27 at 15°.

Reaction.—Shake a few drops of methyl iodide with an alcoholic solution of silver nitrate. A white precipitate of a compound of silver iodide and silver nitrate is deposited, which is decomposed and gives yellow silver iodide on adding water. See *Appendix*, p. 240.

68

Amyl Alcohol, C₅H₁₁.OH.

Commercial amyl alcohol is contained in fusel oil from fer mentation and consists mainly of isobutyl carbinol together with about 13 per cent. of secondary butyl carbinol, which renders the liquid optically active. It turns the plane of polarisation to the left (see p. 116).

Properties.—Colourless, highly refractive liquid with a burning taste and penetrating smell; b. p. $131-132^{\circ}$ sp. gr., 0.8113 at 19° ; dissolves in 39 parts of water at 16.5°.

PREPARATION 7.

Amyl Nitrite, C5H10.NO.

Balard; Guthrie, Quart. J. C. S., 1858, 11, 245; Rennard, Jahresb., 1874, p. 352.

30 grms. (37 c.c.) amyl alcohol. 30 " sodium nitrite (finely powdered). 18 " (10 c.c.) conc. sulphuric acid.

The amyl alcohol and sodium nitrite are mixed in a flask (500 c.c.), and whilst the mixture is cooled in ice-water, the conc. sulphuric acid is added drop by drop from a funnel with constant shaking. Towards the end of the process a more vigorous reaction sets in, when care must be taken to add the sulphuric acid more slowly. When the whole of the acid has been added, the top layer of amyl nitrite is decanted into a separating-funnel. A little water is then added to the residue and, after shaking, a further quantity of amyl nitrite separates and is decanted as before. The whole of the anyl nitrite is then separated from water, dehydrated over calcium chloride and distilled. The liquid boiling at $95-100^{\circ}$ is collected separately. Yield, 30-35 grams.

 $C_{5}H_{11}OH + NaNO_{2} + H_{2}SO_{4} = C_{5}H_{11}O.NO + NaHSO_{4} + H_{2}O.$

Properties.—Yellow-green liquid with a peculiar penetrating and sweet smell, which, on inhaling, causes a rush of blood to the head; b. p. 96°; sp. gr. 0'902. See *Appendix*, p. 240.

Acetone (Dimethyl ketone), CH3.CO.CH3.

Commercial acetone is obtained from the products of the distillation of wood. To purify it, it is shaken with a saturated

solution of sodium bisulphite (see Reaction 2, p. 67). The crystalline mass, $C_3H_6ONaHSO_3$, is filtered and well drained and then distilled with sodium carbonate solution. The distillate is dehydrated over solid calcium chloride and finally distilled.

Properties.—Colourless liquid with a pleasant colour; b. p. $56'3^\circ$; sp. gr. 0'792 at 15° ; soluble in water.

Reactions.—I. Acetone gives the *iodoform reaction* like ethyl alcohol (p. 50). 2. Dissolve a few crystals of p-bromophenyl-hydrazine or p-nitrophenylhydrazine in a few drops of glacial acetic acid, dilute with about I c.c. of water and add a drop of acetone. The bromo- or nitro-phenylhydrazone of acetone separate as crystalline precipitates.

PREPARATION 8.

Chloroform (Trichloromethane), CHCl₃.

Liebig, Pogg. Ann., 1831, 23, 444; Dumas, Ann. Chim. Phys., 1834, 56, 115-

200 grms. bleaching powder (fresh). 800 c.c. water. 40 grms. (50 c.c.) acetone.

A large round flask (4 litres) is fitted with a cork, through which a bent tube passes connecting the flask with a long condenser and receiver. The flask is placed upon a large sandbath. Grind the bleaching powder into a paste with 400 c.c. of water and rinse it into the flask with the remaining 400 c.c. Add the acetone and attach the flask to the condenser. Heat cautiously until the reaction sets in, which is indicated by the frothing of the liquid. Remove the flame for a time, and when the reaction has moderated, boil the contents until no more chloroform distils. This is easily determined by collecting the distillate in a test-tube and observing if any drops of heavy liquid are present. The distillate is shaken with dilute caustic soda solution in a separating funnel and the lower layer of chloroform run into a distilling flask. A few pieces of solid calcium chloride are added and left until the liquid is clear, when it is distilled from the water-bath with a thermometer inserted into the neck of the flask. Yield about 40 grams.

The bleaching powder acts as though it consisted of a compound of calcium hydrate and chlorine, and the process probably occurs in two stages.

I. CH_3 CO. CH_3 + $3Cl_2$ = CH_3 CO. CCl_3 + $3HCl_2$

2. ${}_{2}CH_{3}CO.CCl_{3} + Ca(OH)_{2} = (CH_{3}COO)_{2}Ca + {}_{2}CHCl_{3}$

Trichloracetone is first formed, which is then decomposed by the lime into calcium acetate and chloroform.

Properties.—Colourless liquid possessing a sweet smell, b. p. $60-62^{\circ}$; sp. gr. 1'498 at 15°; very slightly soluble in water; non-inflammable. As chloroform slowly decomposes in presence of air and sunlight into phosgene, it is usual to add a little alcohol to the commercial product, which arrests the change. Pure chloroform is neutral to litmus, has no action on silver nitrate solution and does not discolour concentrated sulphuric acid when shaken with it for an hour or left for a day.

Reactions.—I. Heat a few drops with double its volume of methyl alcoholic potash. On the addition of water a clear solution is obtained. Potassium formate and chloride are formed. $CHCl_3+4KOH=3KCl+HCO.OK+2H_2O.$

2. Bring into a test-tube two drops of chloroform, one drop of aniline and 1 c.c. of alcoholic potash and warm *in the funne cupboard*. Note the intoleralle smell of phenyl carbannine (carhannine reaction), $CHCl_1+C_6H_5NH_2+3KOH=C_6H_5NC+3KCl+3H_2O$. Wash out the contents of the test-tube in the fume cupboard.

PREPARATION 9.

$$CH_3$$

 I
Acetoxime, C:NOH
 I
 CH_3

V. Meyer, Fanin, Bcr., 1882, 15, 1324.

5 grms. hydroxylamine hydrochloride in 10 c.c. water

3 " caustic soda in 10 c.c. water

6 ,, (7.6 c.c.) pure acetone.

Add the acetone to the mixture of the hydroxylamine hydrochloride and caustic soda in a small flask. The flask is then corked and left for twenty-four hours, during which the crystalline oxime separates. The presence of any free hydroxylamine is then tested in a few drops of the liquid with Fehling's solution, or by merely adding a drop or two of copper sulphate, then a sufficient quantity of caustic soda to produce a clear blue solution and warming. An orange-red precipitate of cuprous oxide indicates uncombined hydroxylamine. If no free hydroxylamine is present, the liquid is shaken up with an equal volume of ether, in which the acetoxime dissolves. The ethereal solution is separated and the process repeated twice with fresh ether. The united ethereal extract is filtered, if necessary, through a dry filter into a distilling flask. The greater part of the ether is distilled off on the water-bath. The remaining liquid is poured into a glass basin and the rest of the ether left to evaporate in the air, the last traces being removed by heating for a few minutes on the water bath. The acetoxime separates out on cooling in colourless needles. It is dried on a porous plate and recrystallised from a little petroleum spirit m. p. 61-62.° Yield 4-5 grams.

 $CH_3. CO.CH_3 + NH_2OH.HCl + NaOH = CH_3.C:NOH.CH_3 + NaCl + 2H_3O$

Properties .- Colourless needles ; m. p. 60°.

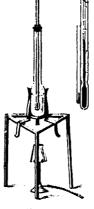
Reaction.—Boil a small quantity for a few minutes with dilute hydrochloric acid, and test with Fehling's solution. The oxine is decomposed into acetone and hydroxylamine,

 $CH_3 \cdot C(NOH) \cdot CH_3 + H_2O = CH_3 \cdot CO \cdot CH_3 + NH_2OH$

Melting-point Determination .- For this purpose the following apparatus is used (Fig. 53). A small sample of finely powdered substance, which has been carefully dried, is introduced into a capillary tube of about 1 mm. inside diameter scaled at The tube is made from soft thin-walled glass tubing, one end, about 15 mm. diameter, by rotating it in the blow-pipe flame until the glass softens, and then quickly drawing it out. The long capillary is then broken into lengths of about 7 cm. $(2\frac{1}{2}$ in.) by scratching across with a writing diamond, and each short tube is sealed at one end. To introduce the substance, it is convenient to scoop up the finely powdered material off a watch glass with the open end. By tapping the closed end on the bench, the powder is shaken down. The quantity introduced should occupy a length of about 2-3 mm, when tightly

72

packed. The tube is attached to a thermometer (preferably with a very small hulb too that the substance is level with the hulb. The attachment may be made by a narrow rubber ring or by simply moistening the side of the capillary with the thermometer bulh, which has been dipped in the liquid in the bath, and then pressing it against the thermometer stero. The thermometer passes through a cork inserted into a round flask with a long neck, the bulb of which is three-quarters filled with concentrated sulpharic arid, glycarol, or castor oil. The flask is clamped to a



Fox op.

retort stand and is heated very gradnally by a small flame. Instead of clamping the flask to a retort stand, it can be lixed in a small brass tripod, shown in Fig. 5.3, which fits on to an ordinary laboratory tripod and from which it can be removed when not required.¹ When a certain temperature is reached the substance, if pure, nuclts suddenly within one or two degrees. When approaching the melting-point, it is desirable to remove the flame or turn it very low so that the rise of temperature is very gradnal. If the liquefaction is protracted, it is an indication that the substance is not pure. The melting-point, obtained in this way, to be quite accurate, must be corrected for the

²⁾ The apparatus filesk and stands) on by purchased from Mr. f. Warkinson, Physics (hepartural) The Baivesity, Leads, prize 23, 57, possage included.

temperature of the thread of mercury outside the liquid, the same formula being used as in the correction for the boilingpoint (see p. 58). When the acid becomes discoloured, a crystal of potassium nitrate will remove the colour on warming.

Acetic Acid, CH₃.CO.OH.

Commercial acetic acid is manufactured from pyroligneous acid obtained in the destructive distillation of wood. The latter is neutralised with lime, and separated by distillation from woodspirit and acetone. The crude calcium acetate, which has a dark colour, is then distilled with the requisite quantity of concentrated hydrochloric acid. Anhydrous or glacial acetic acid is obtained by distilling fused sodium acetate with concentrated sulphuric acid.

Properties.—Colourless liquid with pungent smell; b. p. 119° ; m. p. 167° ; sp. gr. 1055 at 15° . It should not decolorise a solution of permanganate. The vapour of the boiling acid is inflammable.

Reactions.—Add a few drops of alcohol to the same quantity of acetic acid, and an equal volume of concentrated sulphunc acid. Warm gently and notice the fruity smell of ethyl acetate. Neutralise a few drops of acetic acid by adding excess of ammonia and boiling until neutral. Let cool and add a drop of ferric chloride. The red colour of ferric acetate is produced. On boiling, basic ferric acetate is precipitated.

Heat a very small quantity of potassium acetate with an equal bulk of arsenious oxide. The disagreeable and poisonous vapour of cacodyl oxide is evolved.

 $4CH_3 COOK + As_2O_3 = As_2(CH_3)_4O + 2CO_2 + 2K_2CO_3$

PREPARATION 10.

Acetyl Chloride, CH₃.CO.Cl.

Gerhardt, Ann. Chim. Phys., 1853, (3) 37, 285; Béchamp Compt. rend., 1855, 40, 944, and 1856, 42, 224.


50 grms. glacial acetic acid.

40 " phosphorus trichloride.

Fit up the apparatus shown in Fig. 54. It consists of a distilling flask (250 c.c.), which is attached to a condenser. A small

14

filter llask serves as receiver, the side tube being attached to a calcium chloride tube. The distilling vessel is provided with a cork, through which a tap-funnel is inserted. The flask is cooled in cold water in the water-bath (outlined in Fig. 54), whilst the phosphorus trichloride is slowly run in from the tapfunnel.* When the phosphorus chloride has heen added, the water in the water-bath is warmed to 40--50', until the evolution of hydrochloric acid gas, which at first is very rapid, begins to ghate. The water-bath is then heated to boiling until



Fa. 4.

nothing further distils. The distillate is now rodistilled as before, but with a thermonueter, and the distillate collected at the boiling point of acetyl chloride (53 - 56). Yield 45 grane.

 $_{3}CH_{2}COOH + 2PCI_{3} - 3CH_{5}COCI + P_{2}O_{2} + 3HCL$

Proferthy. Colourless liquid with a pungent smell; it finnes in contact with moist air; b, p, 55°; sp, gr. 1405 at 20°.

 R_{CD} tions. 1. Add a few drops of acetyl chloride to about 5 c.c. of water in a test-tabe. The acetyl chloride sinks to the bottom of the test-tabe, but on shaking rapidly dissolves, and heat is evolved. The acetyl chloride is converted into acetic acid and hydrochloric acid.

 $CH_{n}COCI + H_{2}O - CH_{n}CO,OII + HCL$

2. To about 1 c.e. of ethyl alcohol in a test-tube, add 1 c.e. of acetyl chloride drop by drop, cooling under the tap. Then

add about I c.c. of a solution of common salt. Ethyl acetate, recognised by its fragrant smell, separates out on the surface of the liquid.

 $CH_{2}COCl + C_{2}H_{5}OH = CH_{2}CO.OC_{2}H_{5} + HCL$

3. Add two drops of acetyl chloride to a drop of aniline. A vigorous action occurs, and a solid separates. This is acetanilide, and may be obtained in larger crystals by dissolving in boiling water and cooling slowly.

 $CH_{3}COCl + C_{6}H_{5}NH_{2} = C_{6}H_{5}NH.CO.CH_{3} + HCl.$

See Appendix, p. 241.

PREPARATION 11.

Acetic Anhydride (Diacetyl Oxide), $CH_{3}CO$.

Gerhardt, Ann. Chim. Phys., 1853, (3) 37, 311.

55 grms. sodium acetate (fused). 40 " acetyl chloride.

A retort (250 c.c.) is attached to a short condenser and receiver, which is furnished, as in the previous preparation, with a calcium chloride tube. The tubulus of the retort is closed hy a cork, through which a tap-funnel is fixed. The fused sodium acetate is prepared by fusing crystallised sodium acctate, (CH₂COONa + 3H₂O). The sodium acetate (100 grams) is placed in a shallow tin and heated over a Bunsen lurner. It first melts in the water of crystallisation, after which it becomes solid, and finally melts again as the temperature rises. When completely melted it is allowed to cool, powdered, and introduced into the retort. The acetyl chloride is gradually added through the tap-funnel, the retort being cooled in water.* When the acetyl chloride has been added, the contents of the retort are well stirred by means of a thick glass rod pushed through the tubulus. The retort is now closed by an ordinary cork or stopper, and heated over a small flame, which should be moved about to prevent the retort cracking. When nothing

70

further distils, the retort is allowed to cool somewhat, and the distillate poured back and redistilled. Finally it is distilled from a distilling dask with a thermometer, and collected at 1,0 - 1,0. Yield 40 grams.

 $CH_{p}COU + CH_{p}CO,ONa - (CH_{p}CO)_{0}O + NaCL$

Profertiex Colourless liquid with an irritating smell ; b. p. C_{2}^{∞} ; sp. gr. 108 at 15¹.

Reatiens Repeat the three experiments described under acetyl chloride. The result is the same in each case ; but as the acetic anhydride reacts less readily than acetyl chloride, the mixture requires to be warmed.

$$\begin{array}{l} 1 \quad \begin{array}{l} \operatorname{CH}_{\mathfrak{p}}^{\mathcal{C}}\operatorname{CO} & \to \operatorname{H}_{\mathfrak{p}} \operatorname{CO} & = \operatorname{aCH}_{\mathfrak{p}}^{\mathcal{C}}\operatorname{COOH}_{\mathfrak{l}} \\ \operatorname{CH}_{\mathfrak{p}}^{\mathcal{L}}\operatorname{CO} & \to \operatorname{C}_{\mathfrak{p}}^{\mathcal{L}}\operatorname{H}_{\mathfrak{p}}^{\mathcal{L}}\operatorname{OH} & = \operatorname{CH}_{\mathfrak{p}}^{\mathcal{L}}\operatorname{COOH}_{\mathfrak{p}} \\ \operatorname{cH}_{\mathfrak{p}}^{\mathcal{L}}\operatorname{CO} & \to \operatorname{C}_{\mathfrak{p}}^{\mathcal{L}}\operatorname{H}_{\mathfrak{p}}^{\mathcal{L}}\operatorname{OH} & = \operatorname{CH}_{\mathfrak{p}}^{\mathcal{L}}\operatorname{COOH}_{\mathfrak{p}} \\ \operatorname{cH}_{\mathfrak{p}}^{\mathcal{L}}\operatorname{CO} & \to \operatorname{C}_{\mathfrak{q}}^{\mathcal{L}}\operatorname{H}_{\mathfrak{p}}^{\mathcal{L}}\operatorname{OH} \\ \operatorname{cH}_{\mathfrak{p}}^{\mathcal{L}}\operatorname{CO} & \to \operatorname{C}_{\mathfrak{q}}^{\mathcal{L}}\operatorname{H}_{\mathfrak{p}}^{\mathcal{L}}\operatorname{OH}_{\mathfrak{p}} \\ \operatorname{cH}_{\mathfrak{p}}^{\mathcal{L}}\operatorname{CO} & \to \operatorname{C}_{\mathfrak{q}}^{\mathcal{L}}\operatorname{H}_{\mathfrak{p}}^{\mathcal{L}}\operatorname{OH}_{\mathfrak{p}} \\ \end{array} \end{array}$$

In Reaction 2, combination is not complete, even on boiling, and a little dilute caustic soda must be added to decompose the prehanged acetic unhydride. In Reaction 3, the product romains liquid until water is added, when it becomes solid, and on heating dissolves. See *Appendix*, p. 242.

PREPARATION 12,

Acetamide, $CH_{a}CO.NH_{2}$.

Holmann, Biz., 1882, 15, 081.

too grus, annoninto acetate,

Acetamide may be obtained by simply distilling solid animonium acetate from a distilling flask provided with a thermometer, using for a condenser a straight, wide table. (See Fig. 55.) A vonsiderable quantity of annuouia, water, and acetic acid distils, and when the temperature passes 180° the distillate solidifies, and consists mainly of acetamide. The yield is, however, small. A better result is obtained by first heating the ammonium



FIG. SS.

acetate in sealed tubes. The ammonium acetate, if not procurable, may be prepared by adding to 70 grms. glacial acetic acid, warmed in a basin on the water-bath, about 80 grms. powdered ammonium carbonate until the acid is neutralised, which is recognised by diluting a sample with a little water, and testing with litmus.

Heating under Pressure.-Two tubes are made from the usual thick-walled tubing by sealing one end (see p. 24). These are gently warmed, and the melted acetate poured in until they are about half full. They are then sealed in the manner described on p. 24. The tubes are then placed in a tube furnace (p. 23) and gradually heated to 200°, at which temperature they are maintained for 5-6 hours. Without removing the tubes from the furnace they are allowed to cool, and the capillary end opened by holding a Bunsen burner to the tip until fused, when the pressure within perforates the glass. If a deep file scratch is then made about an inch below the sealed end and the end of a red-hot glass rod held against the scratch, a deep crack is produced and the end easily removed. After heating, the tubes contain a clear, oilylooking liquid, which consists of an aqueous solution of acetamide, together with some unchanged acetate. The contents are poured into a distilling flask and distilled with a straight tube as condenser, and the portion boiling above 180° collected in a

small beaker. This distillate, on standing, almost completely solidifies to a colourless crystalline mass. It is freed from mother-liquor by spreading on a porous plate, and purified by a second distillation. The acetamide has then a nearly constant boiling-point. Yield, about 40 grams.

 $CH_3 CO.ONH_4 = CH_3 CONH_2 + H_2O.$

Properties.—Colourless, rhombohedral crystals, having a peculiar smell of mice. This is due to impurity, which may be removed by recrystallising from benzene; m.p. 82°; b.p. 222°; easily soluble in water and alcohol.

Reaction.—1. Boil a small quantity of acetamide with caustic soda solution. Ammonia is evolved, and sodium acetate is found in solution, $CH_3.CONH_2 + NaOH = CH_3.CO.ONa + NH_3$. See *Appendix*, p. 243.

PREPARATION 13.

Acotonitrilo (Methyl cyanide), CH₃ CN.

Dumas, Malaguti and Leblanc, Annalen, 1848, 64, 332.

10 grms. acetamide 15 " phosphorus pentoxide.

The phosphorus pentoxide is introduced into a small distilling flask (200 c.c.) attached to a short condenser. As the pentoxide absorbs moisture rapidly and becomes sticky, it is convenient to push the neck of the distilling flask through a cork which fits the phosphorus pentoxide bottle, and then to shake in the oxide until the required weight is obtained. The powdered acetamide is immediately introduced and shaken up, and the mixture distilled over a small flame, which is constantly moved about. Add to the distillate about half its volume of water, and then solid potassium carbonate, until no more dissolves. The upper layer of liquid, which consists of methyl cyanide, is separated and distilled over a little fresh phosphorus pentoxide with thermometer. Yield, about 5 grams.

 $CH_3.CO.NH_2 - H_2O = CH_3CN.$

Properties.—Colourless liquid with peculiar smell; b. p. 82° . Reaction.—Boil a few grams of the acetonitrile with three times its weight of a mixture of 2 vols. water and 3 vols. concentrated sulphuric acid for an hour with a long upright tube or air-condenser. Distil a few c.c. of liquid, and test the distillate for acetic acid, $2CH_3CN + H_2SO_4 + 4H_2O = 2CH_3COOH + (NH_4)_2SO_4$. See Appendix, p. 244.

PREPARATION 14.

Methylamine Hydrochloride, CH₃.NH₂.HCl.

Wurtz, Compt. rend., 1848, 28, 223; Hofmann, Ber., 1882, 14, 2725, and Ber., 1883, 15, 407 and 762.

20 grms. acetamide 54 ,, (18 c.c.) hromine 56 ,, caustic potash.

The dry acetamide and bromine are mixed in a flask (1 litre), and whilst the mixture is cooled in water, a 10 per cent. solution of caustic potash (about 20 grams KOH) is added, until the dark brown liquid changes to a deep yellow colour. The solution, which now contains potassium brounide and acetmonobromamide, is slowly added from a tap-funnel inserted, together with a thermometer, into the neck of a distilling flask (I litre). The flask contains a concentrated solution of caustic potash (56 grams in 100 c.c. of water), licated to 60-70°. Heat is evolved, and care must be taken that the rise of temperature does not greatly exceed the above limits. The reaction goes on quietly, and the yellow solution is gradually decolourised. The mixture is then digested for a short time at the above temperature until the yellow colour completely disappears. A few bits of broken pot are now introduced into the flask, which is closed with an ordinary cork, and the liquid distilled over wire-gauze. The vapours of methylamine and ammonia, which are cooled, are passed by means of a bent adapter, attached to the end of the condenser, into dilute hydrochloric acid contained in the receiver. Care must be taken that the adapter does not dip too far into the acid, or liquid may be sucked liack into the condenser and distilling flask. When the distillate is no longer alkaline, and consequently all the methylamine has been driven over, the hydrochloric acid solution is evaporated to dryness on

80

ETHYL ACETATE

the water bath, and the bolourless crystalline residue extracted repeatedly with small quantities of absolute alcohol, which dissolves ont the methylamine salt from the ammonion chloride. From the hot alcoholic solution foliated crystals separate out on cooling.

Projectics. Large deliquescent tablets, which melt at 227°, and sublime above that temperature, with slight decomposition. The base is likerated on warming with caustic soda, as an inthormable gas with strong ammoniacal smell. See *Appendix*, p. 245.

PREPARATION C5.

Ethyl Acetate (Acetic Ether), CH₂CO.OC₂H₆,

Scheele, Chemical Exages, 1782, p. 307; Frankland, Dappa, Phil. Trans., 1865, 156, 37; Pabst, Bull. Soc. Chim., 1880, 33, 350.

> 50 c.c. conc. sulphinic acid. 50 c.c. algolite alcohol.¹

Mixture of equal volumes of glacial acetic acid (∞ n.c.) and absolute alcohol (∞ c.c.).

A distilling flash Q litrey is attached to a condenser and receiver. The flack is provided with a cork, through which a separating finance is biserted. The mixture of 50 c.c. of concentrated sulphanic acid and 50 c.c. of absolute alcohol is poured into the flash, which is then heated in a bath of paraffin wax or finible metal " to 140, and kept at this temperature. The mixture of equal volumes of acetic acid and alcohol is

COHEN'S ADV. P. O. C.

^{1.} Alethyl a state may be made in precisely the same way, using methyl algohol. The product is then for the domard and colles collar at $\tau_{7}=6\gamma$.

A highly much had been be advantage and the structure of the state of methor smulling our being hade much had her. It is made by uniting in a small probably part out part of had and two parts of bismuth. This allay is fluid above rent.

now added, drop by drop, from the tap-funnel at the speed at which the liquid distils, as in the preparation of ether (p. 59) When all the mixture has been added, the distillate, which contains the ester, and also acetic acid, alcohol, ether, and sulphurous acid, is shaken in a separating funnel with a strong solution of sodium carbonate (50 c.c.) until the upper layer of ethyl acetate ceases to redden blue litmus. The lower layer is removed as completely as possible, and a strong solution of calcium chloride (50 grams in 50 c.c. of water) added, and the shaking repeated. The lower layer of calcium chloride is run off, and the ethyl acetate carefully decanted from the mouth of the funnel into a dry distilling flask. A few pieces of solid calcium chloride are added, and, after standing over night, the ethyl acetate is distilled from the water-bath with a thermometer in the neck of the flask. The portion distilling below 74° contains ether, that boiling at $74-79^{\circ}$ is mainly ethyl acetate, and is separately collected. Yield, 80 per cent. of the theory.

 $C_2H_5(OH) + H_2SO_4 = C_2H_5.H.SO_4 + H_2O.$ $C_2H_5HSO_4 + CH_3.COOH = CH_3.COOC_2H_5 + H_2SO_4.$

Properties.—Colourless liquid, with an agreeable fruity smell; b. p. 77° ; sp. gr. 0.9068 at 15° ; soluble in about 11 parts of water; miscible in all proportions with alcohol, ether, and acetic acid.

Reaction.—Weigh out 20 grams of ethyl acetate, and heat in a round flask with three times its volume of aqueous potash (IKOH: $3H_2O$) with upright condenser over wire-gauze. Add a small piece of porous pot to prevent bumping. After an hour or so the upper layer of ethyl acetate will have disappeared. Distil the product with a thermometer until the temperature reaches 100°. Add solid potassium carbonate to the distillate un til no more dissolves. Separate the top layer of alcohol and dehydrate over fresh potassium carbonate or quicklime. Distil with a thermometer and weigh the distillate. Neutralise the alkaline liquid, from which the alcohol was first distilled, with dilute sulphuric acid, and evaporate to dryness on the water-bath. Break up the solid residue, and distil with concentrated sulphuric acid (20 c.c.) until the thermometer marks 130°. Redistil and collect hetween 115° and 120°. Weigh the distillate. This process furnishes an example of hydrolysis or sationification,

 $\operatorname{CH}_{\mathfrak{p}}\operatorname{COOC}_{\mathfrak{p}}\operatorname{H}_{\mathfrak{b}} + \operatorname{H}_{\mathfrak{p}}\operatorname{O} = \operatorname{CH}_{\mathfrak{p}}\operatorname{COOH} + \operatorname{C}_{\mathfrak{p}}\operatorname{H}_{\mathfrak{b}}\operatorname{OH}.$

See Appendix, p. 247.

PREPARATION (6.

Ethyl Acetoacetate (Acetoacetic Ester),

CH_aCO.CH_aCO.OC_all_b

Geuther, Jahresh., 1863, p. 323; Frankland, Duppa, Phil. Trans., 1865, 156, 37; Wislicenus, Annulen, 1877, 186, 16c.

> 200 grms, ethyl acetate. 20 " sodium.

The ethyl acetate, carefully dehydrated as described in the previous preparation, is introduced into a round flask (3 litre) connected with a long upright condenser. 20 grams well pressed sodium, cut into thim slices, are quickly added, and the flask cooled in water. After a short time a brisk reaction sets in, and ultimately the liquid boils. When the first action is over, and no further evolution of heat occurs, the mixture is heated on the water-bah, without detaching the condenser, until the sodium is completely dissolved. A 50 per cent, acetic acid solution is at once added and well shaken, until the liquid is acid (about 100 c.c.), and then an equal volume of concentrated hrine. The liquid divides into two layers; the upper one, consisting of acetoacetic ester and unchanged ethyl acetate, is carefully separated. It is distilled over wire-gauze until the thermometer marks 100", and all the ethyl acetate has been removed. The distillate is now collected in five fractions (100 130', 130-135', 165-175", 175-185", 185-200"). The fraction distilling at 175-185" is nearly pure acetoacetic ester. Vield 30-40 grams. A further quantity may be obtained by redistilling the other fractions ; but it is undesirable to repeat the process frequently, as acetoacetic ester gradually decomposes at the boiling point. It is for this reason that Gattermann recommends the fractional distillation to be carried out in vacue.

The brown residue remaining in the distilling flask solidifies, on cooling, to a crystalline mass consisting chiefly of dehy-

83

dracetic acid $C_8H_8O_4$. It is converted into the sodium salt by boiling with soda solution with the addition of animal charcoal. The sodium salt crystallises from the filtrate. On adding dilute sulphuric acid, the free acid is obtained as colourless needles; m. p. 109°.

I.
$${}_{2}C_{9}H_{2}OH + Na_{2} = 2NaOC_{2}H_{5} + H_{2}$$

2. $CH_{3}CO.OC_{2}H_{5} + NaOC_{2}H_{5} = CH_{3}.C \underbrace{OC_{2}H_{5}}_{OC_{2}H_{5}}$
3. $CH_{3}.C \underbrace{OC_{2}H_{5}}_{OC_{2}H_{5}} + CH_{2}.CO.OC_{2}H_{5} = CH_{3}.C(ONa):CH.CO.OC_{2}H_{5} + 2C_{2}H_{5}OH.$
4. $CH_{3}.C(ONa):CH.CO.OC_{2}H_{5} + C_{1}H_{4}O_{2} = CH_{3}.CO.CH_{2}.CO.OC_{2}H_{5} + CH_{4}.CO.ONa$

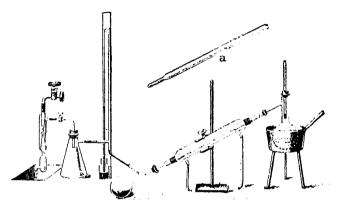
The formation of ethyl acetoacetate occurs, according to Claisen, in four steps. The presence of a small quantity of alcohol gives vise to sodium ethylate, which forms an additive compound with ethyl acetate. The latter unites with a second molecule of ethyl acetate yielding the sodium salt of ethyl acetoacetate, and splitting off alcohol, which reacts with fresh metallic sodium. The sodium salt on acidifying passes into the tautomeric (ketonic) form of acetoacetic ester.

Properties.—Colourless liquid possessing a fruity smell; b. p. 181°; sp. gr. 1'03 at 15°. Boiled with dilute caustic potash, the ester decomposes into alcohol, carbon dioxide, and acetone (ketonic decomposition), with strong or alcoholic caustic potash, sodium acetate and alcohol are formed (acid decomposition).

Reactions.—I. Add a drop of ferric chloride dissolved in alcohol to a few drops of the ester ; a deep violet coloration is produced.

2. Add 1 c.c. of a saturated alcoholic solution of cupic acetate to a few drops of the ester, a bluish-green crystalline precipitate of copper acetoacetic ester, $(C_6H_9O_3)_2Cu$, is formed. See Appendix, p. 248.

Distillation in vacuo.—The apparatus is shown in Fig. 56. The distilling flask is provided with a thermometer and attached to a short condenser and receiver. The receiver consists of a second distilling flask, which is tightly attached to the end of the narrow condenser tube, figured at a and connected by the side limh by means of pump-tubing to a water-jet aspirator and

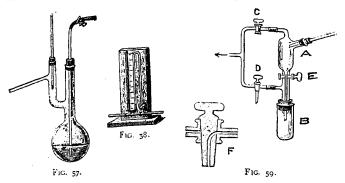


Fu:. 56.

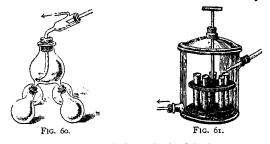
mercury-gauge. Some small bits of porous pot are placed in the flask, which is heated in a paraffin bath, and the apparatus exhausted to about 35-40 mm, pressure. At this pressure ethyl acetoacetate bails at about 90°. The following table gives the temperatures corresponding to different pressures :

t.		mm.	1.		·	111 M1.
74'.		. 14	94".			- 45
79' •		. (8	97.			- 50
S8 .		. 29	L 160.			. 80

The chief inconvenience which attends distillation *in varuo* is the bumping of the liquid in the distilling tlask. This may be moderated or removed by various devices, such as the introduction of porous pot, capillary glass tubes, &c., or by driving a rapid stream of fine air-bubbles through the liquid. For this purpose a <u>Claisen</u> tlask (Fig. 57), may be used with advantage. A tube is drawn out into a fine capillary and is open at both ends, the wide end heing attached to a short piece of rubber tubing and screw-clip. This tube is inserted through a cork **m** the straight neck of the flask, whilst the thermometer is fixed in the second neck, which is attached to the condenser. The stream of air-hubbles is regulated by the clip. Instead of the



long manometer shown in Fig. 36, a more compact, and, for low pressures, a more convenient form is shown in Fig. 58. If the distillate has to be separated into fractions, it is undesirable to interrupt the boiling. Various forms of apparatus for effecting this object are shown in Figs. 59-61. The apparatus (Fig. 59) consists of a double receiver a and b; c and e are ordinary two-way taps, whilst d is a three-way tap pierced lengthwise and crosswise as shown in section at f. The



aspirator is attached to the limb marked with the arrow. During the distillation the taps c and d connect the apparatus with the aspirator whilst e is closed. The distillate collects in a. When this fraction is to be removed, c is closed and e is opened. The

liquid is thereby transferred to the second receiver b; c is now closed, c is opened and d turned so as to let air into b; b may now be removed and replaced by a similar vessel and the process repeated. Fig. 60 needs little explanation. There are two or more receivers on one stem. By rotating the stem the distillate falls into one or other receiver. Fig. 61 consists of a vacuum vessel containing a series of test-tulies which can be moved in turn, under the end of the condenser, by means of a vertical axis. It is often preferable to heat the distilling flask in an oil or metal bath instead of using wire-gauze. Distilling flasks above 250 c.c. capacity should not be used for low pressures, as they may collapse. For high boiling liquids, or for substances which may solidify in the condenser, a condenser tube without water-jacket is used. A convenient form of condenser tube is shown at a, Fig. 56. It consists of straight tube fused on to a short narrower tail-piece. In certain cases it is found convenient to insert the side-tube of the distilling flask directly into the neck of the receiver (see p. 94).

PREPARATION 17.

Monochloracetic Acid, Cll₂Cl.CO.OH.

R. Hofmann, Annalen, (857, 102, 1; Auger, Béhal, Bull. Soc. Chim., 1889, (3) 2, 145.

100 e.e. glacial acetic acid.

10 grms. sulphur (flowers).

Fit op the apparatus shown in Fig. 62.* It consists of a stoneware jar one-third full of pyrolusite in lumps, and fitted with exit tube and tap-funnel. It is heated on a sand-bath over a small flame, whilst concentrated hydrochloric acid is allowed to drop in from the tap-funnel. A rapid current of chlorine is thus evolved, which is dried by passing through concentrated sulplanic acid in the Woull' bottle. The Woulf' bottle has a safety and exit tube, the latter being connected with a straight tube passing to the bottom of the retort. The retort is filted upwards and connected with an upright condenser, which is furnished with an open calcium chloride tube. The acetic acid and sulplan are placed in the retort, and heated on the water-bath. The retort and contents are weighed at the commencement of the operation on a rough balance. A rapid current of chlorine is then passed through for six to twelve hours, and the retort occasionally weighed, until the increase in weight (50 grams) roughly corresponds to the formation of monochloracetic acicl. The operation is then stopped. The action of the chlorine is greatly facilitated by sunlight. The yellow liquid in the retort is decanted from the sulphur into a distilling flask, and distillicel over wire-gauze. Some acetyl chloride, sulphur chloride, and unchanged acetic acid first distil, after which the temperature

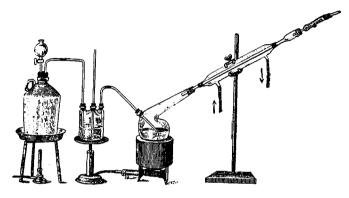


FIG. 62.

rises and the fraction boiling at 150° —190° is collected separately. It is advisable to run the water out of the condenser when the temperature approaches 170°, as the acid may solidify and hlock the condenser-tube. The distillate solidifies on cooling. Any liquid is drained off at once, and the solid is redistilled and collected at 180° —190°. It is nearly pure chloracetic acid. Yielcl 80—100 grams.

$CH_3.CO.OH + Cl_2 = CH_2Cl.CO.OH + HCl.$

The sulphur acts as a "chlorine carrier" by forming sulphur chloride.

Properties.—Colourless crystals; m. p. 63° ; b. p. 185° — 187° ; readily soluble in water, and deliquescent in moist air. It causes blisters on the skin. See *Appendix*, p. 252.

PREPARATION 18.

Monobromacetic Acid, CH₂Br.COOH.

Hell, Bcr., 1881, 14, 891: Volhard, Annalen, 1887, 242, 141; Zelinsky, Ber., 1887, 20, 2026.

30 grms. (30 c.c.) glacial acetic acid. 105 " (35 c.c.) bromine, 5 " red phosphorus,

All the above substances must be dry. The acetic acid is frozen in ice, and any liquid drained off, and the red phosphorus is washed with water to free it from phosphoric acid, dried in the steam oven, and kept over sulphuric acid in a desiccator until required. The brontine is placed in a separating funnel with half its volume of

concentrated sulphuric acid overnight, and then separated. The apparatus is shown in Fig. 63. It consists of a round flask (250 c.c.) attached to an upright condenser, which is provided with a cork. A tap-funnel con. taining the bromine passes through one hole, and a wide bent tube, attached at its lower end to a funnel, passes through the other. As a large quantity of hydrobromic acid is ref evolved in the reaction, the funnel is made to touch the surface of water contained in a heaker, whereby it is completely absorbed. The phosphorus and acetic acid are placed in the flask, and bromine dropped in from the tap-funnel.* A vigorous reaction occurs, and the liquid liecomes very warm. After half the bromine has been added the action moderates, and the remainder may be run in




FIG. 63.

more quickly. When the whole has been added, the liquid is boiled gently until the colour of the bromine disappears. It is now allowed to cool, and the liquid decanted into a distilling flask for distillation *in vacuo*. Care must be taken not to touch the substance with the hands, as even a small quantity produces very unpleasant sores. The apparatus for distilling *in vacuo* is shown in Fig. 56 (p. 85). The distilling flask is provided with a thermometer, and attached to a short condenser and receiver. The receiver consists of **a** second distilling flask, which is tightly attached to the end of the condenser and connected by the side limb with pump-tubing to a water-jet aspirator and incrury manoineter. Some small bits of of porous pot are placed in the flask, and the apparatus exhausted to about 50–60 mm. pressure. The liquid distils at a nearly constant temperature (about $50^{\circ}-53^{\circ}$), and consists of nearly pure bromacetylbromide. The calculated quantity of water is added to convert it into bromacetic acid, when the liquid forms a solid crystalline mass.* It may be purified by distillation at atmospheric pressure with condenser-tube only, the portion boiling above 165° being collected separately.

 $_{3}CH_{3}.COOH + P + IIBr = _{3}CH_{2}Ihr.COBr + HPO_{3} + _{5}HBr,$ Bronnacetyl brouide.

 $CH_{2}Br.COBr. + H_{2}O = CH_{2}Br.CO.OH + HBr.$ Bromacetic acid.

Properties.—Colourless crystals; m. p. 50° — 51° ; b. p. 208° See *Appendix*, p. 252.

PREPARATION 19.

Glycocoll (Glycine, Aminoacetic Acid). CH2 CO.OH.


Braconnot, Ann. Chim. Phys., 1820, (2) 13, 114; Perkin, Duppa, Trans. Chem. Soc., 1859, 11, 22; Kraut, Annalen, 1891, 266, 292.

50 grms. chloracetic acid.

50 c.c. water.

600 c.c. aminonia, 26'5 per cent. (sp. gr. 0'907 at 14°).

Fit up the apparatus shown in Fig. 64. It consists of a large wide-necked bottle, in which the annonia solution is placed. The solution is stirred by a mechanical stirrer, rotated by means of a water-turbine. The solution of the chloracetic acid in 50 c.c. water, is dropped in from a tap-funnel. After standing 24 hours the liquid is poured into a flask, and the excess of ammonia is removed by passing in a current of steam, and evaporating at the same time on the water-bath until the last traces of ammonia disappear. The solution now contains glycocoll and anononinon chloride. Precipitated carbonate of copper is added to the hot liquid until no further effervescence occurs, and some carbonate remains undissolved. It is filtered and evaporated down on the water-bath until crystallisation sets in. This is determined by removing and cooling a small portion in a test-table or watch-glass. The blue needles of copper glycocoll, $(C_2H_1NO_2)_2Cn.H_2O$, are filtered and washed, first with dilate and then with stronger spirit. The mother liquor may be further evaporated, and a fresh quantity of crystals obtained. The copper salt is dissolved in water and precipitated hot with hydrogen sulphide, the free glycocoll passing into solution. The precipitate is filtered and well washed, and the filtrate evaporated



Fic. 64.

to a small hulk on the water-bath. Crystals of glycocoll separate out. Yield 15 20 grams. The loss is due to the formation of di- and triglycolaminic acid, $NH(CH_2COOH)_y$ and $N(CH_2COOH)_x$.

CILCOOIL + 2NIL CIL2NIL, COOIL + NH.C.

Properties. Large monoclinic crystals; discoloured at 228°; m.p. 232-236°; scarcely soluble in alcohol and ether, readily soluble in water (part glycocoll in 4 parts water).

Reaction.—c. Add a drop of copper sulphate to a solution of glycocoll, and notice the blue colour of the copper salt.

2. Add a drop of ferric chloride to the solution. It gives a deep red colour. See Affendix, p. 254.

PREPARATION 20.

 $\begin{array}{c} CH_{2*}NH_{2*}HCl\\ \textbf{Glycocoll Ester Hydrochloride,} & ,\\ CO.OC_{2}H_{5} \end{array}$

Klages, Ber., 1903, 36, 1506, Hantzsch and Silberrad, Ber., 1900, 33, 70.

250 c.c. formaldehyde solution (40 per cent.).

90 grams ammonium chloride (powdered).

110 " potassium cyanide (in 200 c.c. water)

63 c.c. glacial acecic acid.

The first part of the process consists in the preparation of methyleneamino-acetonitrile.

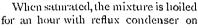
 $NH_1CN + 2CH_2O = CH_2: N.CH_2CN + 2H_2O.$

The formaldehyde and ammonium chloride are mixed in a wide-necked glass jar cooled in a freezing mixture and stirred by means of a stirrer as shown in Fig. 64. When the temperature falls to 5° the potassium cyanide solution is slowly run in from a tap-funnel during three hours, the temperature being maintained below 10°. When half the cyanide solution has been added the ammonium chloride will have completely dissolved. Whilst the second half of the solution is being added, 63 c.c. of glacial acetic acid are dropped in from another tap-funrel at about the same rate, whilst the temperature is kept below 15°. As soon as the acetic acid is added a white crystalline substance begins to separate and gradually fills the liquid. The stirring is continued for another hour after the solutions have been added. The crystalline mass is filtered, washed with water and dried. The yield is 60-70 grams. Methyleneamino-acetonitrilemelts at 129°. It may be recrystallised from alcohol, but is usually pure enough for further treatment.

On hydrolysis in presence of alcohol it breaks up into glycocoll ester hydrochloride, ammonium chloride and formaldehyde, $CH_2:N.CH_2CN + 2H_2O + C_2H_5OH + HCl = (HCl)NH_2.CH_2.COOC_2H_5$ $+ NH_4Cl + CH_2O.$

Twenty-five grains methyleneamino-acetonitrile are added to 170 c.c. of absolute alcohol previously saturated in the cold with hydrogen chloride. **Preparation of Hydrogen Chloride.**—A filter flask (<u>1</u> litre) is fitted with a rubher cork, through which a tapfound is inserted. The flask is filled one-third full of concentrated hydrochloric acid and is attached to a wash-bottle containing a little concentrated sulpharic acid. A delivery tube is attached to the wash-bottle. The hydrogen chloride is

generated by dropping concentrated sulpharic acid from the tap-funnel into the tlask containing the hydrochloric acid. As the gas is rapidly absorbed by the alcohol and may in consequence ran back into the wash-bottle, it is advisable to run in the acid rather more quickly at the beginning than is necessary later on and to generate the gas for a short time before passing it into the alcohol. The apparatus is shown in Fig. 65.




the water-bath and filtered hot from the ammonium chloride which remains undissolved. On cooling, the greater portion of the ester hydrochloride crystallises. A further quantity may be obtained by concentrating the mother liquors. Yield 30-35 graps.

Projectics. - Coloncless needles; m. p. 144°, soluble in hot alcobol, very soluble in water.

Glycocoll Ester Hydrochloride from Gelatine.

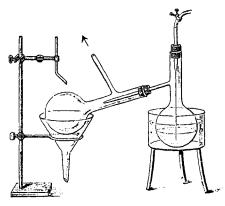
Mix 100 grams commercial gelatine or size with 300 c.c. concentrated hydrochloric acid and shake until the gelatine is nearly dissolved; then add a few fragments of porous pot and boil over wire ganze with reflux condenser for four hours. The dark coloured product is now evaporated on the water-bath under diminished pressure in the apparatus shown in Fig. 66,

It consists of two distilling flasks (I litre) fitted together by rubber corks, the one acting as distilling flask and the other as receiver. The receiver which is cooled by a stream of water is attached to a water-jet aspirator. A long capillary, which nearly touches the bottom of the flask, is inserted through the



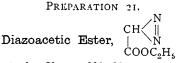
F1G. 65.

cork of the distilling vessel. It serves to agitate the liquid by introducing a stream of fine air-bubbles which keep it in constant motion. When the water is removed as far as possible, the residue, which forms, on cooling, a thick viscid mass, is mixed with 500 c.c. absolute alcohol. It is heated on the water-hath with reflux condenser for a short time with the addition of a little animal charcoal and filtered. The alcoholic solution is cooled in ice and saturated with dry hydrogen chloride (see p. 93). The liquid is then boiled for



F1G. 66.

half an hour on the water hath, cooled, and, after dropping in a crystal of the substance, left overnight. Glycocoll ester hydrochloride crystallises in colourless needles (m. p. 144°) and is filtered and washed with a little alcohol. Yield 10-15 grams.



Curtius, J. prakt. Chem., 1888, 38, 401; Silberrad, Trans. Chem. Soc., 1902, 81, 600.

25 grams glycocoll ester hydrochloride (in 50 c.c. of water). 18 " sodium nitrite in fine powder. The glycocoll ester and sodium nitrite are shaken together in a separating finnel (250 c.c.) until the nitrite is dissolved, a little water being added if necessary. Fifteen c.c. of ether are poured into the finnel, and when the temperature has sunk to about 5°, two or three drops of a ten per cent. sulphuric acid solution are added. The mixture is now well shaken for a minute and the aqueous layer drawn off into a flask standing in ice whilst the yellow ethercal solution, separated as completely as possible from water, is poured from the neck of the finnel into a dry flask. The aqueous portion cooled to 5° is returned to the funnel and the process is repeated five or six times with fresh quantities of ether, a few drops of sulphuric acid being added each time before shaking, and the yellow ethereal layer separated, until the ether is only slightly coloured.

The united ethereal extracts are shaken with very small quantities of sodiam carbonate solution until no more carbon dioxide is evolved and the solution remains alkaline. The ether solution is then thoroughly dehydrated over calcium chloride over-night and the ether carefully removed on the water-bath, which should not be heated to hoiling. When most of the ether has been distilled off, the flask is taken from the water-bath and the remainder of the ether removed by blowing air over the surface of the liquid. Yield about 15 grams,

 $||C|.NU_{2}C||_{2}.COOC_{2}||_{2}+NaNO_{2}=N_{2}C||.COOC_{2}||_{5}+NaC|+2H_{2}O.$

Properties.—Deep yellow liquid which explodes on boiling ; but distils undecomposed under diminished pressure.

Reactions. Add a drop of the diazoacetic ester to concentrated solpharic acid. It decomposes explosively. Heat a few c.e. of the ester in turn with water and alcohol. Nitrogen is evolved with the formation of glycollic ester in the first case and ethyl glycollic ester in the second.

$$\begin{split} & \text{N}_2\text{CH}\text{COOC}_2\text{H}_5 + \text{H}_9\text{O} \approx \text{CH}_2\text{OH}\text{.}\text{COOC}_2\text{H}_6 + \text{N}_9, \\ & \text{N}_2\text{CH}\text{.}\text{COOC}_3\text{H}_5 + \text{C}_2\text{H}_5\text{OH} \approx \text{CH}_2\text{OC}_2\text{H}_6, \\ & \text{COOC}_3\text{H}_5 + \text{C}_2\text{H}_5\text{OH} \approx \text{CH}_2\text{OC}_3\text{H}_6, \\ & \text{COOC}_3\text{H}_5 + \text{N}_2, \\ & \text{COOC}_3\text{H}_5 + \text{C}_3\text{H}_5\text{OH} \approx \text{CH}_3\text{OH}, \\ & \text{COOC}_3\text{H}_5 + \text{C}_3\text{H}_5 + \text{C}_3\text{H}_5\text{OH} \approx \text{CH}_3\text{OH}, \\ & \text{COOC}_3\text{H}_5 + \text{C}_3\text{H}_5 + \text{C}_3 +$$

Add an ethereal solution of iodine. Nitrogen is evolved and iodacetic ester is formed. Heat a little of the ester with concentrated hydrochloric acid. Nitrogen is evolved and chloracetic ester is formed. Gradually add five grams of the diazoacetic ester to a solution of 8 grams of caustic soda dissolved in 12 c.c. of water heated on the water-bath. A vigorous reaction occurs and yellow crystals of sodium bisdiazoacetate are deposited. Cool, add 10 c.c. of spirit, and filter and wash with spirit.

$$2$$
CHN₂COOC₂H₅ + 2NaOH = COONa.CH
+ $2C_2H_5$ OH. COONa

See Appendix, p. 255.

PREPARATION 22.

Diethyl Malonate. CH₂ COOC₂H₅.

Conrad, Annulen, 1880, 204, 126; W. A. Noyes, Amer. Chem. J., 1896, 18, 1105.

50	grms	. chloracetic acid (in 100 c.c. water)
40		potassium carbonate
40	"	potassium cyanide (in powder)

The solution of chloracetic acid is poured into a wide basin (20 cm. diam.), and whilst the mixture is heated to 55-60° potassium carbonate (40 grms.) is added until the evolution of carbon dioxide ceases and the liquid is neutral. A solution of potassium chloracetate is thus obtained. Potassium cyanide (40 grms-) is now added and well stirred.* When the first reaction is over, the contents of the basin are cautiously heated on the sand-bath, whilst the mass is continuously stirred with a thermometer until the temperature reaches 135°. The brown semi-fluid mass is allowed to cool and stirred whilst solidifying, and then quickly broken up into coarse powder and introduced into a round flask (} litre). The potassium cyanacetate which has been formed is now converted into the ester, and at the same time hydrolysed by boiling with sulphuric acid. Absolute alcohol (20 c.c.) is gradually added with shaking, and the flask is then mounted on a water-bath and attached to a reflux condenser. A cold mixture of 80 c.c. absolute alcohol and 80 c.c. concentrated sulphuric acid are added in the course of about ten minutes, and the flask heated for one hour on the water-bath. The mixture is cooled quickly, 100 c.c. of water added, and any insoluble matter filtered off. The filter is worked several times with small quantities of etber, and the filtrate shaken up with the etber and separated. The filtrate is shaken up repeatedly with fresh ether outil the ester is completely separated, and the united ethereal extracts freed from acid by shaking with a strong solution of sodimit carbonate until the latter remains alkaline. The ether extract is then separated, dehydrated with calcium chloride, and the ether removed on the water-bath. The residual ester is distilled under reduced pressure. Yield 45 --50 grams.

 $\begin{array}{c} CH_2CRCOOK + KCN - CH_2CRCOOK + KCl \\ CH_2CRCOOK + 2C_2H_5OH + 2H_2SO_1 - CH_2(COOC_2H_5)_5 + KHSO_5 \\ + KHSO_5 \\ + KH_4HSO_5. \end{array}$

Properties. - Colombess liquid ; b. p. 1957; sp. gr. 1068 at 189 See Appendix, p. 256.

PREPARATION 23.

Ethyl Malonic Acid, C.II., CII. CO.II

Conrad, Annalen, (880, 204, 134.

16	grms	. ethyl malonate
25	"	(32 c.c.) absolute alcohol
3.3	"	sodium
20	,,	ethyl iodide-

Sodium ethylate is first prepared by dissolving 2.3 grams sodium in 25 grams alcohol, and the reaction completed, if necessary, on the water-bath as described on p. 8.4. Whilst the product is still slightly warm, 16 grams malonic ester are added from a tap-finnel. The liquid remains clear at first, but before the ester has all been added a white crystalline hody (sodium ethyl malonate) separates out, and soon the whole solidifies. To the solid mass 20 grams ethyl iodide are slowiy added. The mass softens and, after continued shaking, completely liquebes with evolution of heat. The product is now heated on the water-bath, when it becomes turbid from the separation of sodium indide in the form of a fine powder. After one and a half hours the liquid ceases to be alkaline and the reaction is complete. The alcohol is distilled of from a brinebath (water saturated with common salt). On the addition of

COHEN'S ADV. P. O. C.

11

water to the residue an almost colourless oil separates out. The oil is removed by extraction with ether, dehydrated over calcium chloride and distilled. When the ether has been driven off, almost the whole of the residue (ethyl diethyl malonate) passes over at 206-208°. Yield about 15 grams.

$$CH_{2} (CO.OC_{2}H_{3})_{2} + NaOC_{2}H_{3} = CHNa(CO.OC_{2}H_{5})_{2} + C_{2}H_{5}O H$$

Sodium ethyl matonate.
$$CHNa(CO.OC_{2}H_{5})_{2} + C_{2}H_{5}I = CH(C_{2}H_{5}) (CO.OC_{2}H_{5})_{2} + NaI$$

Ethyl nalonic ester.

Properties.—Colourless liquid with an agreeable fruity smell; b. p. 207°, sp. gr. 1008 at 18°.

To obtain the free acid, the ester is hydrolysed with caustic potash. To 15 grams caustic potash in strong aqueous solution, 10 grams of the ester are slowly added from a tap-funnel. At first an emulsion forms, which soon solidifies to a white mass. This is heated on the waterbath with frequent shaking for about three-quarters of an hour, until it becomes completely liquid. The hydrolysis is then complete. The product is diluted with a little water, neutralised with concentrated hydrochloric acid, and the free acid precipitated with a strong solution of calcium chloricle as the calcium salt. This is separated from the solution by filtration and concentrated hydrochloric acid added to the calcium salt. From the acid solution the free ethyl malonic acid is extracted by shaking with ether. After evaporating off the ether, the acid remains behind as a syrup, which solidifies when cold. This is redissolved in water, boiled with a little animal charcoal to free it from any adhering colouring matter, filtered, and evaporated to syrupy consistency on the water bath. The colourless acid crystallises on cooling. Yield about 5 grams.

 $\begin{array}{l} C_{2}H_{5}CH(CO,OC_{2}H_{5})_{2}+2KOH=C_{2}H_{5}CH(CO_{2}K)_{2}+2C_{2}H_{5}OII\\ C_{2}H_{5}CH(CO_{2}K)_{2}+2HCI=C_{2}H_{5}CH(CO_{2}H)_{2}+2KCI.\\ Ethyl malouic acid.\\ \end{array}$

Properties.—Rhombic prisms; m. p. 1115°, easily soluble In water, alcohol, and ether.

Reaction.—I. Heat a gram or two of the acid in a testtube over a small flame and have at hand a second test-tube one-third full of lime water. The acid decomposes at 160 into butyric acid and carbon dioxide. When the effervescence begins to slacken, decant the gas hown and sinto the test tube of lime-water, shake up and notice the tradity. The acid which remains will have a strong smell of butyric acid,

 $C_2H_5CH(CO_2H)_2 = C_3H_7CO.OH + CO_2$

See Appendix, p. 256.

Chloral Hydrate, CCl₃.CH CH

Liebig, Annalen, 1832, 1, 189; Dumas, Ann. Chim. Phys. 1834, 56, 123.

Chloral hydrate is obtained by the action of chlorine upon ethyl alcohol. The solid chloral alcoholate is formed, CCl_3 ·CHOH.OC₂H₅, which, when decomposed with sulphuric acid, yields chloral, CCl₃·COH, a liquid which combines with water to form the crystalline hydrate.

Properties.—It crystallises in prisms, which dissolve easily in water, alcohol, and liquid hydrocarbons. It has a peculiar smell; m. p. 57° ; b. p. $97^{\circ}5^{\circ}$. It volatilises on evaporating its aqueous solution.

Reactions.—I. Add a few drops of a solution of chloral hydrate to a little ammonio-silver nitrate solution and warm. Metallic silver will be deposited.

2. Add a little caustic soda to a solution of chloral and warm gently. The heat of the hand is sufficient for the purpose. A smell of chloroform is at once apparent, $CCl_3CH(OH)_2$ + NaOH = CHCl₃+HCO.ONa+H₂O. Sodium formate remains in solution.

3. Add a few drops of ammonium sulphide solution and warm gently. A brown colouration or precipitate is formed.

PREPARATION 24.

Trichloracetic Acid, CCl₂.CO.OH.

Dumas, Compt. rend., 1838, 8, 609; Clermont, Ann. Chim. Phys., 1871, (6), 6, 135.

25 grms. chloral hydrate

20 , fuming nitric acid ; sp. gr. 1.5 (see p. 20).

The chloral hydrate is melted in a distilling flask (250 c.c.) and the furning mitric acid added.* The mixture is heated carefully over a small flame until the reaction sets in. After a few minutes red fumes are evolved, consisting mainly of nitrogen tetroxide. The reaction proceeds without the application of heat, and is complete when, on warming the liquid, nitrous funes cease to come off. The product is now distilled ; below 123° excess of nitric acid distils; between 123° and 191° a mixture of trichloracetic acid and a small quantity of nitric acid uass over, and at 194-196° nearly pure trichloracetic acid collects in the receiver and solidifies on cooling. It is advisable to distil the last fraction with a condenser-tube only. The fraction boiling at 123-190° is treated with a fresh quantity of finning nitric acid (10 c.c.), and the product purified as before. Yield, 10-15 grams.

$$CCl_{3}$$
, $CO.H + O = CCl_{2}$, $CO.OH$.

Properties.- Colourless, rhomhohedral crystals; m. p. 52°; b. p. 195°. See Appendix, p. 257.

PREPARATION 25.

Scheele (1776), Naunann, Moeser, Lindenhaum, J. prakt. Chem. 1907, 75, 146.

> 140 c.c. conc. nitric acid. 20 grms. cane sugar. 01 grm. vanadium pentoxide.

The nitric acid is warmed gently on the water-bath in a large flask (1 litre) with the addition of the vanadium pentoxide. It is then placed in the fume cupboard and the cane sugar at once added. As soon as torrents of brown fumes begin to be evolved, the flask is placed in cold water. After the reaction has ceased the liquid is left for twenty-four hours when colourless crystals of the acid separate. A further small quantity may be obtained from the mother liquor on standing. The crystals are drained on a small porcelain funnel without filter paper, and recrystallised from a very small quantity of water. Yield, 15—20 grams. *Propertice.*—Colourless crystals, which, on heating to 100°, lose their water of crystallisation, nelt, and then partly sublime and partly decompose, giving off carbon dioxide and formic acid. M. p. of the hydrated crystals 100.5°. Soluble in water and in alcohol, very slightly soluble in ether.

Reactions.— c. Buil a little of the acid with annuonia solution until neutral, and add calcium chloride solution. A white precipitate of the calcium salt is obtained, which is insoluble in acetic acid.

2. Add to a solution of the acid a few drops of dilute subhuric acid, and warm gently. On adding permanganate solution it is immediately decolourised, $5C_2 ll_2 O_4 + 2KMnO_4 + 3ll_2 SO_4 = 10CO_2 + 8lI_2 O + K_2 SO_4 + 2MnSO_4$.

3. Heat two or three grauss of the crystals with about 5 c.c. concentrated sulphuric acid. Rapid effervescence occurs, and the gas may be ignited at the mouth of the tube, $C_2 H_2 O_4 - H_2 O = CO + CO_2$. See *Appendix*, p. 257.

PREDARATION 26

Methyl Oxalate, $| \begin{array}{c} \text{CO.OCH}_{a} \\ \text{CO.OCH}_{a} \\ \text{CO.OCH}_{a} \end{array} \rangle$

Dunnas, Peligot, Ann. Chim. Phys., 1836, 58, 44; Erlenmeyer, Rep. Pharm. (2), 23, 432.

70 gruns, crystallised oxalic acid
50 " (63 c.c.) methyl alcohol.

The oxalic acid is powdered and heated in a basin on a waterbath, which is kept boiling briskly, until no more water is given off (one to two hours). It must be occasionally shirred and powdered up. It is then heated to 110–120° in an air-bath or in a Victor Meyer drying apparatus (see p. 27) until it loses the weight corresponding to two molecules of water. If the Victor Meyer apparatus is used, amyl alcohol, b. p. 132, should be placed in the onter jacket.

The dehydrated and powdered oxalic acid is mixed with the

methyl alcohol, and the mixture heated on the water-hath for two hours with an upright condenser. The liquid is then distilled with a thermometer. When the temperature rises to 100° the receiver is replaced by a beaker, and the water-jacket of the condenser removed. The thermometer rises rapidly to the boiling-point of methyl oxalate, $160-165^\circ$, and the distillate solidifies in the receiver. It is drained at the pump and dried. It may be recrystallised from spirit. Yield, 20-25 grams.

 $C_{2}H_{2}O_{4} + 2CH_{3}OH = C_{2}O_{2}(OCH_{3})_{2} + 2H_{2}O_{3}OH = C_{2}O_{2}(OCH_{3})_{2} + 2H_{2}O_{3}OH = C_{2}O_{2}OH = C_{2}OH = C_{2}O_{2}OH = C_{2}OH = C_{2}$

Properties .- Colourless plates ; m. p. 54° ; b. p. 163°.

Reactions.—For this purpose the alcoholic mother liquor from the crystals may be used.

I. Add a little caustic potash solution. Crystals of potassium oxalate are deposited. The ester is hydrolysed.

2. Add a few drops of concentrated ammonia. A white crystalline precipitate of oxamide is formed, $C_2O_2(OCH_3)_2 + 2NH_3 = C_2O_2(NH_2)_2 + 2CH_3OH$.

PREPARATION 27.

Glyoxylic Acid, CHO.COOH + H_2O .

Glycollic Acid, CH₂OH.COOH.

Tafel and Friedrichs, Ber., 1904, 37, 3187; Centralblatt; 1905 II, 1699.

> 20 grms. oxalic acid (in fine powder). 100 c.c. sulphuric acid (10 per cent.).

The process is one of electrolytic reduction and the apparatus is similar to that shown in Fig. 77, p. 144. It consists of a small porous cell (8 cm $\times 2$ cm diam.) surrounded by a narrow beaker (11 cm. \times 6 cm diam.). The oxalic acid, mixed with 100 c.c. 10 per cent. sulphuric acid (titrated against standard baryta solution) forms the cathode liquid and is placed in thre beaker. The porous cell is filled with the same strength of sulphuric acid and forms the anode liquid. The electrodes are made from ordinary clean sheet lead. The anode consists of a thin strip projecting about two inches from the cell and the cathode is made from a rectangular piece 10×15 cm. with a long tongue, the square portion being bent into the form of a cylinder surrounding the porous cell, and the projecting tongue serving as attachment to the circuit (see Fig. 77, p. 144). It is advisable to reverse the current before use so as to produce a metallic surface.

The whole apparatus is placed in a good freezing mixture. The electrodes are connected in circuit with an ammeter and resistance as described on p. 144. The reduction requires theoretically 9 ampere-hours and the strength of current may vary between moderately wide limits (2-6 amperes) per 100 sq. cm. of cathode surface. The cathode liquid should be frequently stirred so as to bring the suspended exalic acid into solution, and, as the yield of glyoxylic acid depends on efficient cooling, it is important that the temperature should not exceed 10°. If the temperature is allowed to rise, glycollic acid is formed. The glyoxylic acid is separated as the calcium salt. The cathode liquid is poured into a basin and the sulphuric and unchanged oxalic acid precipitated with standard baryta solution. The mixture is filtered and the filtrate is concentrated in vacuo at 60° (see p. 94), neutralised in the cold with calcium carbonate, boiled up for a short time and filtered. As calcium glyoxylate is only slightly soluble in cold water (I part in 140 of water at 18°) the greater portion crystallises on cooling. If calcium glycollate, which is much more soluble, is present, it may be separated from the filtrate by concentrating the solution on the water-bath and precipitating with spirit. To obtain free glyoxylic acid, the calcium salt is dried and suspended in water, the calculated quantity of oxalic acid added and the mixture filtered. The filtrate is evaporated in a vacuum desiccator, when the glyoxylic acid remains as a viscid liquid which may crystallise on long standing,

 $COOH.COOH + H_0 = CHO COOH + H_0O_1$

Properties.-Crystallises in rhombic prisms ; very schuble in water.

Reactions. - I. Add a few drops of the acid solution or solution of the calcium salt to a few c.c. of ammonia-silver nitrate and warm in hot water. A silver mirror is deposited.

2. To the acid, neutralised with potassium carbonate, or to the

solution of the calcium salt, add a solution of phenylhydrazine acetate and a little sodium acetate. The phenylhydrazone separates on standing in minute yellow crystals, which can be recrystallised from alcohol. The neutral salts also combine with sodium bisulphite and hydroxylamine.

Glycollic Acid. If it is required to convert the oxalic acid completely into glycollic acid, the same method is employed as described above, but the temperature is vaised to 35° and the number of ampere hours is doubled. The separation is effected as the calcium salt and precipitated with alcohol as alreadly described.

 $COOH.COOH + 2H_2 = CH_2OH + COOH + H_0O$

Properties.—Crystals m. p. 79—80°; very soluble in water. The air-dried calcium salt contains three molecules of water of crystallisation and is soluble in 80 parts of water 15°, and in 19 parts at 100°. See *Appendix*, p. 258.

PREPARATION 28,

Palmitic Acid, C₁₅H₃₁CO.OH.

Frémy, Annalen, 1840, 36, 44.

30 grins. palm oil. 24 " caustic potash.

The caustic potash is dissolved in its own weight of water-The palm oil is melted in a large basin on the water-bath, and the potash solution added with constant stirring. The mixture is heated for half an hour. Half a litre of boiling water is poured in, and, after stirring well, 75 c.c. concentrated hydrochloric acid are gradually added, and the heating continued until the palmitic acid separates out as a transparent brown oil on the surface of the liquid. It is allowed to cool, and the cake of impure acid removed and pressed between filterpaper. The acid is now melted in a small basin on the waterbath and decanted, from any water which may have separated, into a retort (250 c.c.). It must be distilled in vacuo. \mathbf{The} neck of the retort is fixed into a small filtering tube, which serves as receiver, as shown in Fig. 67. A few small pieces of unglazed

pot are dropped into the retort, the tubulus of which is closed with a cork holding a thermometer. Before commencing the distillation the apparatus should be tested to see that it is airtight. It is then evacuated with the water pump (See Fig. 35,

p. 44), and the distillation commenced. During the distillation it is advisable to hold the Bunsen and to heat the retort with the bare flame. Under a pressure of 36 mm, the acid distils at 245°. The pale yellow oil which collects in the receiver is poured out into a hasin whilst hot and allowed to cool. The cake of acid is spread on a porous plate and left to drain, when it liecomes nearly colourless, and, after one or two crystallisations



from small quantities of spirit, is jure, and melts at 62°, Yield about 20 grams.

The aqueous portion from which the cake of acid is removed contains free hydrochloric acid, potassium chloride, and glycerol. The latter may be obtained by evaporating to dryness on the water-bath, and extracting the residue with small quantities of alcohol, which dissolves out the glycerol. On evaporating the alcohol impure glycerol is left,

CH.O.CO.C₁₅H₃₁ $\begin{array}{l} CH.O.COC_{15}H_{31} + 3KOH = 3C_{15}H_{31}COOK + C_{3}H_{3}(OH)_{3} \\ Potassium palmitate. \end{array}$ CH.0.CO.C₁₅H₃₁ Paluitin.

 $C_{16}H_{31}COOK + HCl = C_{15}H_{31}COOH + KCl.$

Properties .- Crystallises in tufts of colourless needles; m. p. 62°; soluble in alcohol and ether; insoluble in water.

Reactions.-I. Dissolve a small quantity of the acid in caustic soda solution and add salt. Sodium palmitate separates as a curdy white precipitate.

2. Boil another portion of the acid with caustic soda and let it cool. Pour off the liquid from the crust of sodium palmitate, which forms on the surface, wash once or twice with a little cold water, and dissolve the sodium salt in hot water. On cooling, a thick gelatinous mass of sodium palmitate separates. See *Appendix*, p. 258.

Glycerol (Glycerin), CH₂(OH).CH(OH).CH₂(OH)

Scheele, Opusc., 1779, 2, 175.

Glycerol is obtained by the hydrolysis of fats and oils, and purified by distillation under reduced pressure with superheated steam.

Properties.—A viscid, colourless liquid, with a sweet taste; m.p. 17°, b. p. 290°. It boils, *under ordinary pressure*, with partial decomposition forming acrolein; sp. gr. 1 269 at 12°; miscible with water and alcohol; insoluble in ether and the hydrocarbons.

Reactions.—1. Heat a few drops of glycerol with some powdered potassium hydrogen sulphate. The irritating smell of acrolein is at once perceptible.

2. Make a borax bead and dip it into a solution of glycerol and bring it into the flame. A green colouration due to boric acid is produced.

PREPARATION 29.

Formic Acid, H.CO.OH.

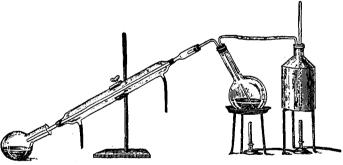
Berthelot, Ann. Chim. Phys., 1856, (3) 46, 477; Lovin, Bull. Soc. Chim., 1866, (2) 5, 7; 1870, (2) 14, 367.

50 grins. anhydrous glycerol.

200 ,, oxalic acid (in four portions of 50 grams).

The glycerol is dehydrated by heating it gently in a basin on a sand-bath until a thermometer with the bulb immersed in the liquid indicates 175°. Fifty grams of commercial crystallised oxalic acid and 50 grams of glycerol are heated in a retort (250 c.c.) over wire-gauze, with condenser and receiver. A thermometer is fixed through the tubulus with the bulb in the liquid. The reaction hegins at about 80°, and at 90° proceeds hriskly, carbon dioxide being evolved. The temperature is maintained at $105 - 110^\circ$ until the evolution of gas has slackened. Some aqueous formic acid has meanwhile collected in the receiver. The contents of the retort are now cooled to about 80° and a further 50 grams of oxalic acid added. The reaction recommences on heating with the formation of aqueous formic acid, which becomes more concentrated with each fresh addition of oxalic acid until the distillate eventually contains 56 per cent. of acid. The other portions of oxalic acid are added in the same way. In order to regain the formic acid which remains as monoformin in the retort, the contents are transferred to a round flask, diluted with about 250 c.c. of water and distilled in steam, until the distillate has only a faintly acid reaction (about 250 c.c.).

Distillation in Steam. —The apparatus for distilling in steam is shown in Fig. 68. A large flask, or, preferably, a 1 gallon



Fic. 68.

tin is closed by a double bored cork. A safety-tube passes through one hole, and a bent tube which terminates below the cork passes through the second hole, and is attached by rubber tubing to the inlet-tube of the distilling flask (I litre). The flask is sloped to prevent the contents being splashed over into the condenser. It is heated on the sand-bath or asbestos board to boiling, and steam passed in. The united distillates are poured into a hasin and neutralised by adding lead carbonate until, on heating, no further effervescence occurs. The liquid is now ieft for a moment to settle, and the clear solution decanted, whilst hot, through a fluted filter. The residue in the hasin is holled up again with a volume of water equal to that decanted, and again a third and fourth time, and filtered hot each time until no more lead formate is dissolved. The lead formate will have now passed into solution and the liquid is thon



FIG. 60.

evaporated down on a sand-bath or ringburner (see Fig. 69), until crystals appoint on the surface, when the liquid is put on one side to cool. Lead formate crystallises out in long white needles. Yield obtain about 150 grams. In order to pure formic acid, hydrogen sulplaide is passed over the heated lead salt-It is carried out as follows :---

The powdered salt, dried on the waterhath, is introduced in a long layer into a sloping wide tube, loosely stopped at the lower end by a plug of glass wool or ashestos.* To the lower end of the tube a receiver, in the form of a distilling-flask, is attached, which is protected from moisture by a drving-tube. The salt is heated gently by moving a flanne along the tube whilst hydrogen sulphide, washed throng In watter, and dried by passing through a U-tube containing calcium chloride, is led over the salt in not too rapid a stream. The loud formate blackens, and is slowly converted into lead sulphicle und formic acid, which drops into the receiver. The acid, which retains a strong smell of hydrogen sulphide, is freed from the latter by distillation over a little dry lead formate. Yield is nearly theoretical.

$$C_{3}H_{5}(OH)_{3}+C_{2}H_{2}O_{4}=C_{3}H_{5}\frac{(OH)_{2}}{O.COH}+CO_{2}+H_{2}O.$$

Glycerole monoformin.

$$C_{3}H_{5O,COH}^{(OH)_{2}} + H_{2}O = HCO.OH + C_{3}H_{5}(OH)_{3}.$$

Formic acid.

Properties .-- Colourless liquid, with a penetrating smell resenibling sulphurous acid; b. p. 100°; sp. gr. 1'223 at 0°; soliclifics below o'to colourless crystals; m. p. 86°; soluble in water and alcohol.

Reactions.-For the following tests use a neutral solution prepared as follows :- Boil a little lead formate with a solution of sodium carbonate, filter, add a slight excess of nitric acid, boil a minute, add dilute ammonia and boil until neutral. 1. Add a drop of ferric chloride. A red colouration is produced, which, on boiling, becomes turbid from the formation of basic ferric formate. (Compare acetic acid, p. 74.)

2. Add to the solution a few drops of a solution of silver nitrate and warm. Metallic silver is deposited as a black powder. 3. Add to the solution a few drops of a solution of mercuric

chlaride and warm. White mercurous chloride is deposited.

4. Add concentrated sulphuric acid to a little formic acid, solid lead formate, or other salt and heat. Carbon monoxide is evolved, and may be lighted at the mouth of the test-tube. $(11COO)_2Ph+11_2SO_4=PbSO_4+2Fl_2O+2CO$. See *Appendix*, p. 259.

PREPARATION 30.

Allyl Alcohol, Cll₂:Cll.Cll₂OH.

Tollens, Henninger, Annalen, 1870, 156, 129.

50	grinis.	oxalic acid.
200	,,	glycerol.
4	"	ammonium chloride.

A mixture of the above substances is heated in a retort (5 bire) over wire-gauze with condenser and receiver.* A rapid evolution of carbon dioxide at first occurs, and the temperature, indicated by a thermometer dipping into the liquid, remains for some time stationary at about 130°. As the temperature slowly rises the evolution of gas slackens, and after a time (at about (So^{\circ}) entirely ceases. When the temperature has reached 195^{\circ} the receiver, which contains aqueous formic acid, is changed. At 200--210" carbon dioxide is again given off, and oily streaks are observed to run down the neck of the retort ; at the same time a disagreeable penetrating smell is perceptible. By gently heating the contents of the retort, a temperature of 220-230° is maintained for some time, and when it has finally risen to 260° the distillation is stopped. The distillate is a mixture of allyl alcohol and water, and there is also present allyl formate, glycerol, and acrolein. Excess of glycerol remains in the retort and may be used again by repeating the operation with a smaller quantity of oxalic acid (30-40 grams) until the residue is too small or has become dark-coloured and thick. The distillate is submitted to a second distillation, which is continued until no oily layer separates from the latter portions which distil on treating with solid potassium carbonate. This occurs when the temperature reaches about 105° . On adding solid potassium carbonate to the distillate, the allyl alcohol settles out as an oil. This is separated and distilled. Yield about 15 grams boiling at $92-96^{\circ}$.

$$C_{2}H_{2}O_{4} + C_{3}H_{8}O_{3} = C_{3}H_{3}(OH)_{2}$$
. O.CO.H + $H_{2}O + CO_{2}$
Glycerol mousformin.
 $C_{3}H_{3}(OH)_{2}$. O.CO.H = $C_{3}H_{3}OH + H_{2}O + CO_{2}$
Allyl alcohol

Properties.—Colourless liquid, with a pungent odour; b. μ . 96.5°; sp. gr. o.858 at 15°.

Reaction.—Add hromine water to a little of the allyl alcohol. It is immediately decolourised, $C_2H_3OH + Br_2 = C_3H_3Br_2OH$. See *Appendix*, p. 259.

PREPARATION 31.

Isopropyl Iodide, CH₃.CHI.CH₃

Markownikoff, Annalen, 1866, 138, 364.

60 grms. iodine.

- 40 " glycerol.
- 32 " water.
- 11 " yellow phosphorus.

The iodine, glycerol, and water are placed together in a retort (250 c.c.), standing over wire-gauze and attached to a condenser and receiver. The phosphorus is cut up under a layer of water into small pieces, the size of a pea, and, with crucible tongs, dropped gradually into the retort. The introduction of the phosphorus generally produces at the beginning a violent reaction, often accompanied by a vivid flash. If no reaction occurs on adding the first few pieces of phosphorus, the retort must be warned gently. The last two-thirds of the phosphorus may be added more quickly. The contents of the retort are now distilled as long as any oily liquid passes over. The distillate is poured back into the retort and redistilled. The liquid is then shaken up with dilute caustic soda solution in a separating-

funnel, the isopropyl iodide separated, dried over calcium chloride, poured off and fractionated in a distilling flask. It distils entirely at 88-89°. Yield 30-35 grams.

 $PI_3 + _3H_3O = _3HI + H_3PO_3$ Ι. CH.,OH 2. CH'I $\dot{C}HOH + _{3}HI = \dot{C}HI + _{3}H_{0}O$ ĆH, OH ĊH,I CH 21 Propenyl (riiodide. CH.J 3. CH3 $\dot{C}HI + 2HI = \dot{C}HI + 2I_{o}$ CH_3 CH.,I Isopropyl iodide.

Propenyl triiodide is probably formed as an intermediate product, though it does not exist in the free state.

Properties.—Colourless liquid ; b. p. 89.5°; sp. gr. 1744 at 0°. See Appendix, p. 260.

PREPARATION 32. CH₂Cl.CH.CH₂ Epichlorhydrin,

Reboul, Annalen, Spl., 1861, 1, 221.

200 grms. glycerol. 160 c.c. glacial acetic acid.

The glycerol, which must be dehydrated (see p. 106), is mixed with an equal volume of glacial acetic acid. Hydrochloric acid gas (see Fig. 65, p. 93) is passed into the cold liquid for about two hours, when it ceases to be absorbed. The mixture is now heated on the water-bath, and, after standing twenty-four hours, the current of gas is continued for about six hours more. The liquid is distilled with a thermometer.* Hydrochloric acid is first given off, together with acetic acid. As the temperature rises, the dichlorhydrin and acetodichlorhydrin distil. The portion distilling at 160—210°, consisting mainly of dichlorhydrin, is collected separately and used for the preparation of epichlorhydrin. Yield of dichlorhydrin about 120 grams. Epichlorhydrin is obtained by the action of aqueous potash solution upon the dichlorhydrin. A solution of (00 grams of caustic potash in 200 c.c. of water is well cooled and poured slowly, with constant stirring, into the dichlorhydrin. Rise of temperature must be carefully avoided. The epichlorhydrin is separated from the product by adding ether, which dissolves out the epichlorhydrin. The upper layer is separated, shaken up with a little water, and again separated. It is then dehydrated over calcium chloride and decanted into a round flask. The ether is first removed on the water-bath. The residue is then fractionally distilled. This is effected by attaching a fractionating column to the flask (see p. 137). The portion boiling at 115-125° is epichlorhydrin, and is collected separately. The portion boiling above this temperature consists mainly or acetodichlorhydrin. Yield 25-30 grams.

 $CH_{2}OII.CIIOII.CH_{2}OH + HCl = CH_{2}Cl.CHOH.CH_{2}OII + H_{2}O.$ a.Monochlorhydrin.

 $\label{eq:Chordential} \begin{array}{l} CH_2Cl, CHOH, CH_2OH + HCl = CH_2Cl, CHOH, CH_2Cl + H_2O.\\ \text{aa-Dichlorhydric.} \end{array}$

 $CH_{2}CI.CHOH.CH_{2}CI + KOH = CH_{2}.CH.CH_{2}CI + KCI + H_{2}O.$

Epichlorhydrin.

Properties.—Mobile liquid, with an ethereal smell; b. p. 117° ; sp. gr. $1^{\circ}203$ at 0° .

Reaction.—Warm a little of the epichlorhydrin with caustic potash solution. It dissolves, forming glycerol. See *Appendix*, p. 260.

$\begin{array}{c} \text{Malic Acid,} & \overset{\text{CH(OH).COOH}}{\underset{\text{CH}_2\text{-COOH}}{\overset{\text{COOH}}} \end{array}$

Malic acid is prepared from the juice of the mountain ash berries by precipitation as the calcium salt.

Properties.—It is soluble in water and alcohol, but not in ether. On heating, it loses water and is converted into fumaric and maleic acids (see p. 125). On oxidation it gives malonic acid and on reduction succinic acid.

Reactions.—I. Make a strong neutral solution, add calcium chloride solution and boil. The calcium salt is precipitated.

2. Mix about 0.5 gram each of powdered mabic acid and resorcinol, and add 4 c.e. of concentrated sulpharic acid. Warm the mixture for a moment over the dame until it begins to froth. On cooling and adding water and caustic soda solution, an intense blue fluorescence is produced (you l'echnann).


PREPARATION 33.

Succinic Acid (Ethylenedicarboxylic Acid), COOH.CH₂,CH₂COOH. Schmitt, Annaken, 1860, 114, 406.

10 grms, malic avid.
30 " hydriodic avid.
2 " red phosphorus.

The hydriodic acid is conveniently prepared, according to Gattermann, as follows: $\neg A$ small round tlask (100 c.c.) is provided with a tap-lumnel and delivery-tube, the latter being attached to a **U**-tube as shown in Fig. 70. The **U**-tube is filled with broken glass or pot, which

with broken glass or pot, which has been coated with amorphous phosphorus by rubbing it in the phosphorus slightly moistened with water. The tlask is first detached from the U-tube and finnel, and 44 grams of iodine introduced.* Four grams of yellow phosphorus, cut in small pieces, are then added. The phosphorus unst be cut under water, brought on to filter-paper with



crucible tongs, pressed for a moment, and transferred with tangs to the flask. Each piece of phosphoras as it drops in produces a flash. When the phosphoras has been added a dark coloured liquid is obtained, which solidities on cooling, and consists of Pl₃. The flask, when cold, is closed with its cork, and the delivery tube from the U-tube is inserted loosely into the neck of a small flask containing 50 c.c. of water, so that the open end of the delivery-tube is above the surface of the water. It is kept in position by a wedge of cork fixed in the COMEN'S AUX-P. G. C.

neck. Ten c.c. of water are now added gradually from the tapfunnel. Hydriodic acid is evolved, and, after being freed from iodine in the []-tulie, is absorbed by the water. When the water has been added, the liquid is gently heated over a small flame until no more fumes issue from the delivery-tube. The aqueous solution of hydriodic acid is distilled with a thermometer, and the portion boiling at 125° and above is collected separately. It consists of strong hydriodic acid solution, containing about 57 per cent. of HI. The malic acid is dissolved in the hydriodic acid and poured into a stout-walled tube for The red phosphorus is added, and the tube sealed sealing. in the usual way (see p. 24). It is heated in the tube-furnace for six hours at 120°. On removing the tube it is found to he filled with crystals of succinic acid mixed with jodine. The contents are poured into a basin and evaporated to dryness on the water bath. The residue, when cold, is stirred with a little chloroform to dissolve the free iodine, which is then decanted, and the process repeated if necessary. After warming to drive off the chloroform, the substance is dissolved in hot water and set aside to crystallise. Succinic acid crystallises in long prisms. Yield 5 grams.

 $\label{eq:cooh} \begin{array}{l} \mbox{-} \mbox{COOH.CHOH.CH}_2\mbox{COOH} + 2\mbox{HI} = \mbox{COOH.CH}_2\mbox{CH}_2\mbox{COOH} \\ + \mbox{H}_2\mbox{O} + \mbox{I}_2 \end{array}$

Properties.—Colourless prisms; m. p. 180°. On distillation, the acid loses water and is converted into the anhydride.

Reaction.—I. Make a neutral solution by boiling with an excess of ammonia, and add to one portion, calcium chloride; no precipitate is formed; to another portion add a drop or two of ferric chloride; a brown precipitate of ferric succinate is thrown down. See *Appendix*, p. 261.

CH(OH).COOH Tartaric Acid (Dihydroxysuccinic Acid), | CH(OH).COOH Scheele (1769).

The acid potassium or calcium tartrates are found in many plants; but the chief source of tartaric acid is the impure acid potassium salt, which separates out as wine-lees, or argol from grape-juice in process of fermentation.

Froperties .- The acid crystallises in monoclinic prisms,

114

soluble in alcohol and water, but not in other. It turns the plane of polarisation to the right; m. μ . 167-(70°.

Reactions.—I. Heat a crystal of the acid. It gives an odour resembling burnt sugar. Carefully neutralise a solution of tartaric acid with caustic soda, and make the following tests : -

2. Add calcium chloride and stit with a glass rod. A crystalline precipitate of calcium tartrate, $C_1H_4O_6Ca + 4H_9O$, is formed which dissolves in acetic acid and caustic alkalis. Repeat the foregoing test, but add a few drops of acetic acid before the calcium chloride. There is no precipitate. Calcium sulphate also gives no precipitate with tartaric acid or neutral tartrates, (compare reactions for oxalic acid, p. 100).

3. Add silver nitrate solution. The white precipitate is the silver sult. Add two or three drops of dilute ammonia until the precipitate is nearly dissolved, and place the test-tube in a beaker of hot water. A silver mirror will be deposited.

4. Add a few drops of acctic acid and a little aminonium or potassium acetate solution to a moderately strong solution of tartaric acid or a neutral tartrate. On stirring with a glass rod, the acid potassium or ammonium tartrate will be precipitated.

5. To a solution of tartaric acid or a tartrate in water add a drop of ferrous sulphate solution and a few drops of hydrogen peroxide and make alkaline with caustic soda. A violet coloration is produced (Fenton's reaction).

> PREPARATION 34. $CH(OH).CO.OC_2H_5$ Ethyl Tartrate, | $CH(OH).CO.OC_2H_5$. Anschütz, Pictet, *Rer.*, 1880, 13, 1176. 30 grms. tartaric acid. 160 c.c. absolute alcohol.

The tartaric acid is finely powdered and mixed with half the above quantity (80 c.c.) of absolute alcohol. The mixture is heated on the water-bath with upright condenser until dissolved. The flask is immersed in cold water, and the well-cooled solution saturated with dry hydrochloric acid gas (prepared in the usual way by dropping conc. sulphuric acid mio conc. hydrochloric acid, see Fig. 65, p. 93). After standing for an

12

hour or two (or preferably overnight), the hydrochloric acid, excess of alcohol and water are expelled by evacuating the flask and distilling *in vucuo* on the water-bath. The remaining half of the alcohol is added to the residue, and the mixture again saturated in the cold with hydrochloric acid gais. After standing, the acid, alcohol and water are removed ats before, and the residue fractionated from an oil or metal hat h *in vucuo*. The ethyl tartrate distils as a clear viscid liquid. After a second distillation *in vacuo* the substance is pure.

> At 11 mm. it boils at 155°, ,, 20 ,, ,, ,, 164°.

The yield is 80 per cent. of the theory. See Appendix, p. 262.

Determination of Rotatory Power.—Therotatory power of ethyl tartrate, which is an optically active substance, is determined by means of a polarimeter. One of these instruments known as Laurent's polarimeter is shown in \mathbf{L}^{c} is 71 and 72.

The monochromatic light of a sodium flame is used in these determinations and is obtained by suspending in a Bunsen flame a platinum wire basket containing fused sodium chloride or the more volatile bromide. The latter gives a brighter flat 110, but the basket requires replenishing more frequently. The light from the flame passes through a cell B, containing a solution of potassium bichromate (or a crystal of this substance). which deprives it of blue or violet rays. It then passes through the polarising nicol prism P. A plate of quartz cut parallel to the optic axis covers half the opening D, and is of such a thickness that it produces a difference of a half-wave length (or an exact odd multiple of a half-wave length) between the two 1::1ys, which it gives by double refraction. The light then passes through the substance placed in the tube T and entering at E strikes the analysing nicol N. The telescope OH is focussed out the edge of the quartz plate at D. When N is turned, a pointer moves over the graduated circle C and its position can be read by means of the lens L.

The Theory of the Instrument may be explained as follows:—If, after passing through the nicol P, the plane of vibration is in the direction OB, Fig. 73 a, then in the half of the field to the right, uncovered by the quartz plate, it passes on un-

.....


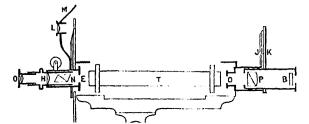
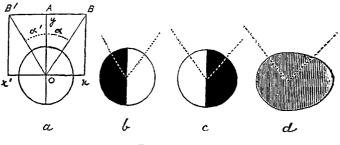


Fig. 2).



changed. When it strikes the quartz the ray is broken up into the two components Oy and Ox. These traverse the quartz with different velocities, and since one ray is retarded half a wave-length in respect of the other, the vibration of one component will be represented by Oy, but the other must be rcpresented by Ox' instead of Ox. These two combine On emerging to a plane polarised ray vibrating in the direction OB' so that the angle AOE' is equal to the angle AOB.

If now (the tube containing water or other non-rotating liquid) the nicol N be so placed that it is parallel to nicol 1', then the light, in the half of the field to the right, will pass through unchanged, but only a portion of the light which has



F1G. 73

passed through the quartz diaphragm with its plane of vibration in the direction OB', will pass through N and consequently there will be different intensities of illumination in the two halves of the field, Fig. 73 b (if the angle a is 45° then the angle BCOH will be 90°, and the light in the left half of the field will be completely obscured). Similarly if the plane of the nicol N be marked parallel to OE' there will be a greater intensity of illumination in the left half of the field, Fig. 73 c. Between the two positions of the nicol N there must necessarily be one which gives uniform illumination of the whole field, and this is the zero point of the instrument, Fig 73 d.

If the tube T, containing the active substance, be interposed between the two nicols, then both rays OB and OB' will be rotated through equal angles, and to re-establish uniform

118

illumination in the two halves of the field, the nicol N must he turned through an angle equal to the angle of rotation, which is then measured on the divided circle.

When the angle a is small, *i.e.* when the plane of vibration of the polarised light is almost parallel to the optic axis of the quart, the greatest degree of sensitiveness is attained, for then a very small change in the position of N causes a great difference in the respective illuminations in the two halves of the field. As a invreases, the sensitiveness diminishes, but a greater total intensity of illumination is obtained. By moving J (Fig. 71) the position of the nicol P may be altered. For clear colourless liquids the angle a may be made comparatively small; but in the case of coloured liquids it is necessary to have a larger, and so obtain a greater intensity of light at the cost of sensitiveness.

Calculation of Results; Homogeneous Liquids. The angle of rotation, represented by ab (for sodium light), varies with the length of the column of substance through which the light passes. One decimetre has been chosen as unit of length. The angle also varies with the temperature, which must consequently be determined for each observation.

For the comparison of the rotary power of different substances, use is made of the constant *specific rotation*, which may be defined as the angle of rotation, produced by) grann of active substance in i c.c. by a layer 1 dm. in length. This is obtained by dividing the observed angle of rotation by the product of the length in decimetres, and the density of the substance at the temperature at which the observation was made.

$$[a]_{0}^{L} = \frac{a_{0}^{t}}{7 \times d}$$

Molecular Rotation is the above quantity multiplied by the molecular weight M of the compound, and divided by 600 [6 avoid unwieldy numbers, and is represented thus –

$$[\mathbf{M}]_{0}^{L} = \frac{\left[\sigma\right]_{0}^{L} \times \mathbf{M}}{100}.$$

It expresses the angle of rotation of 1 mm, of active substance containing 3 gram-molecule in 3 c.c.

Rotation of Ethyl Tartrate. —Fill a 200 nm. polarimet crtube with the tartrate prepared. Whilst it is settling determine the zero of the instrument, and if it does not coincide with the zero of the graduated circle, a corresponding correction must be introduced in the subsequent observations. The tube is them placed in the instrument, and the angle of rotation determined by turning the analyser N until equality of illumination is established in the two halves of the field. In making polarimetric observations reliance should not be placed on a single setting of the instrument, but at least five or six readings should be made, which, with a good instrument, should not differ by more them four or five minutes. The temperature at the time of observation must be noted, and the density determined either at their temperature or at two or three other temperatures, and the required density found by extrapolation.

Example :-

 Temp.
 Length.
 α d' $[\alpha]_{11}^{\alpha}$

 20°
 199'85 mm.
 18° 28'
 1'2059
 7'66

 $[\alpha]_{10}^{\alpha} = 7'66^{\alpha}$ 1'2059
 7'66

 $[\alpha]_{10}^{\beta} = 7'47^{\circ}$ Anschötz, I'actet, *Imr.*, 1880, 13, 1177.

 $[\alpha]_{10}^{\beta} = 7'27^{\circ}$ By extrapolation.

 $[\alpha]_{10}^{\alpha} = 6'86^{\circ}$ By extrapolation.

Rotation of Tartaric Acid.—The specific rotation of a dissolved substance can be calculated from the rotation of the solution if the concentration is known. The formula to be used for this purpose is :—

$$[a]_{\mathrm{D}} = \frac{100a_{\mathrm{D}}}{l. c.}$$

where a is the angle of rotation of solution, *l* the length of the tube, and *c* the concentration, *i.e.*, the weight in grams of the dissolved substance contained in 100 c.c. of solution. The formula $[a]_{D} = \frac{100a_{D}}{l \frac{1}{p} \frac{1}{d}}$ may also be used (it is, in fact, identical), where p is the percentage (by weight) of substance in solution.

120

and d the density of the solution. The specific rotation of dissolved substances varies with the concentration and with the temperature.

Heat some tartaric acid in an air-bath to 110°, until it is quite dry. Weigh accurately about 20 grams of the dry acid and dissolve in water; then make up the solution to exactly 100 c.c. Determine the rotation of the solution in a 200 mm, tube, and note the temperature at which the observation is made.

Take 50 c.c. of the solution and dilute it to 100 c.c. Determine the rotation of this solution *at the same temperature* as that at which the lirst rotation was observed.

Dilute 50 c.c. of the second solution to 100 c.c., and again determine the rotation at the same temperature.

The same process can be repeated once or twice more. Calculate the specific rotation of the tartaric acid, using the first formula. Plot the results on squared paper, making the ordinates specific rotation and the abscissae concentration.

Example :-

Temp.	Concentration.	Leugh of tube.	Augh-of Rotation.	Spen, ten. t.e.
10° 10'* 10''	40 20 10	200 lmu. "	$\begin{array}{c} 6^{*} \\ 3^{*} \\ 2^{*} \\ 1^{*} \end{array}$	-t - 7*5" -t - 0*05" -t 10*91"

(Krosky, Bischoff, Merconhemic, 1, 208.)

The following table shows the influences of temperature on the specific rotation of an aqueous solution containing 20 grams of tartaric acid in 400 c.c.

եշոց)և չք (ոեջ.	Angle & Rotation.	Specific Robuida
200 mm.	1° 28'	4 8.667
د و د ر	3 50 4 38	-l= 0*06" -l=11*57"
, , , , , , , , , , , , , , , , , , ,	5° 28° 0° 28'	-[-13/166] -[-16/16]
*3	7" 21' 5" 16'	1-18-38 1-21-50
	200 rum.	$\begin{array}{cccccccccccccccccccccccccccccccccccc$

(Thomsen, f. pakt. Ch. |21 12, 211.)

PREPARATION 35

Racemic Acid and Mesotartaric Acid.

CH(OH).COOH | CH(OH).COOH + H₂O

Pasteur, Ann. Chim. Phys., 1848, (3) 24, 442; 1850, (3) 28, 56; Dessaigues, Bull. Soc. Chim., 1863, 5, 356; Jungfleisch, Bzell. Soc. Chim., 1872, 18, 201; Hollemann, Rec. trav. chim. Pays-Bees, 1898, 17, 66.

100 grms. tartaric acid. 350 " caustic soda (in 700 c.c. water).

Boil the tartaric acid and caustic soda solution for three hours in a round flask (I litre), or preferably in a tin bottle furnished with reflux condenser. The use of a tin vessel obviates certain difficulties of filtration which the solution of the silica by the action of the alkali on the glass entails. The liquid, after boiling;, is carefully neutralised with conc. hydrochloric acid (it is advisable to remove a little of the solution beforehand in case of overshooting the mark) and an excess of calcium chloride solution is added to the hot liquid. The mixture is left overnig lit, and the calcium salts filtered off at the pump, washed with water, and well pressed.

The calcium salts are well dried on the water-bath, or a fraction of the whole weight of the moist salts is taken and dried, and the total dry weight estimated. The substance is then subpended in boiling water and the calculated quantity of sulpharric acid added, after which the mixture is boiled for an hour. The calcium sulphate is removed by filtration, well washed with hot water, and the precipitate pressed down. The filtrate is concerntrated on the water-bath until crystallisation begins. Racembr acid crystallises first, and after dehydrating on the water-locath melts at 205°. A further quantity is obtained on evaporation. Yield 50-60 grams.

The last mother liquors contain mesotartaric acid, m. p. 143 144°, which is much more soluble in water than racemic acid. To obtain a pure specimen repeated crystallisation is necessary. The yield varies with the period of boiling, but usually does not exceed 10 grams.

Resolution of Racemic Acid.—The racemic acid is dissolved in water (250 c.c.) and divided into two equal volumes. Half of the solution is carefully neutralised with caustic soda and the other half with ammonia, and the two solutions then mixed.

The liquid is concentrated and poured into a crystallising dish. If, on cooling, the crystals are small and massed together, the solution has been too concentrated, and must be diluted so that small, well-defined crystals deposit. A dozen or so of these are

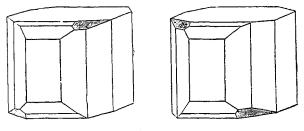


FIG. 74.

picked out, dried, and put on one side. The remaining crystals are re-dissolved and left to cool in a room of fairly even temperature.

When the solution is just cold the crystals, previously removed, are sown evenly over the hottom of the dish at distances of I-2 cms. apart and left for two days. The crystals will have now grown to a size which will enable the facets to be readily recognised. Each crystal is dried and carefully examined with a pocket lens in order to determine the position of the hemihedral facets, and placed in separate heaps. These facets lie to the right or left hand of the central prism face, as shown in Fig. 74. The crystals should be weighed, dissolved, and the solution diluted and examined in the polarimeter. The specific rotation may then be calculated. See *Appendix*, p. 264. PREPARATION 36.

Pyruvic Acid, CH₃.CO.CO.OH.

Doebner, Annalen, 1887; 242, 268.

200 grms. potassium hydrogen sulphate. 100 ,, tartaric acid.

The potassium hydrogen sulphate and tartaric acid must be finely powdered and intimately mixed. The mixture is distilled in a round flask (1 litre), attached to a moderately long condenser tube, from a paraffin bath heated to 220°.* The mass at first froths up, and it is necessary to interrupt the heating when the flask is not more than half full of froth, as otherwise it may boil over. When the temperature of the bath has fallen to about 120°, the heating may be recommenced. The distillation is carried on until no more liquid distils. The distillation fractionated *in vacuo*. It is collected at 68-70° at a pressure of 20 mm., and is quite colourless. Yield 15-20 grams. It may be fractionated at the ordinary pressure, but is difficult to obtain colourless in this way.

 $CO.OH.CHOH.CHOH.COOH = CH_3.CO.COOH + CO_2 + H_2O$

Properties.—Colourless liquid; b. p. 165° at atmospheric: pressure; m. p. 10–11°; polymerises on keeping.

Reaction.—Dissolve a drop of phenylhydrazine in two drops of glacial acetic acid, dilute with about 1 c.c. of water, and acle1 a drop of pyruvic acid. A yellow crystalline precipitate of the phenylhydrazone, $CH_3C:(N.NH.C_6H_5).CO.OH$, is formed.

CH₂.COOH

$$\downarrow$$

Citric Acid, C(OH).COOH + H₂O
 \downarrow
CH₂.COOH
Scheele (1784).

Citric acid occurs in the free state, as well as in the form of the calcium and potassium salts, associated with malic and tartaric acid, in many plants. It is prepared principally from lemon juice, from which it is precipitated as the calcium salt on hoiling with chalk and also by the citric fermentation of glucose.

Properties.—The acid, which contains 1 molecule of water, crystallises in prisms; soluble in water, alcohol, and also moderately soluble in ether; m. p. 100°. The anhydrous acid melts at (53--154°.

Reactions.—1. Iteat a little of the acid and notice the irritating vapours.

Make a neutral solution of sodium citrate by adding caustic soda to a solution of the acid.

2. Add lime water, There is no precipitate of the calcium salt, $(C_{a}11_{2}O_{2})_{a}Ca_{a}+411_{2}O_{a}$ until the solution is boiled.

3. Add calcium chloride solution and boil, and, to another partian, silver nitrate solution. Note the results and compare the reactions with those of tartaric acid (p. 115).

PREPARATION 37.

Citraconic and Mesaconic Acid.

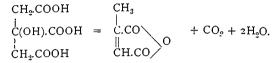
(Methyl fumaric and Methyl mideic acid).

$C11_3$.C(COOH):CH(COOH).

Kekulé, Ischrbuch, 2, 319; Fittig, Aunalen, 1877, 188, 73.

250 grms. citric acid (crystallised).

Heat the crystallised citric acid, without powdering, in a porcelain basin to a temperature not exceeding 150°. The water of crystallisation is expelled, and the crystals become pasty and then fluid. When cold, the solid mass is removed from the basin by gently warming, and is coarsely powdered. The anhydrous acid is *rupidly* distilled in portions of 100 grams, from a retort (250 c.c.) with bent neck (see Fig. 19, p. 22), fitted to a condenser, the receiver being a separating fannel. The distillate consists of two layers. The lower layer of impure citraconic anhydride is run off, and the upper layer, consisting of water and citraconic acid, is fractionated, the portion distilling at (90-210°)being collected and mixed with the previous lower layer. The citraconic anhydride is now distilled *in vacuo* and collected at 110–114° under a pressure of 30 mm. Yield 30–35 grams.



Properties.—Colourless liquid; b. p. $213-214^{\circ}$ (ordinary pressure). To convert the anhydride into citraconic acid the calculated quantity of water is added (1 mol. acid: 1 mol. water), and the mixture well stirred. The whole solidifies, on standing, to a mass of colourless crystals of citraconic acid, which are dried on a porous plate; m. p. $84-86^{\circ}$.

MESACONIC ACID.—To a saturated solution of citraconic acicl in ether (4 parts citraconic acid require about 5 parts of anhydrous ether), about 1 part of chloroform is added, and a few drops of a moderately strong solution of bromine in chloroform. The mixture is placed in strong sunlight, when mesaconic acicl, which is insoluble in ether and chloroform, begins at once to deposit on the side of the vessel nearest the light. Drops of bromine are added from time to time until no further precipitation occurs. The pasty mass is then filtered, washed with ether, and dried on a porous plate. Yield 73 per cent. of the citraconic acid; m. p. 202°. See Appendix, p. 265.

PREPARATION 38.

Urea (Carbamide), $CO \begin{pmatrix} NH_{2} \\ NH_{2} \end{pmatrix}$

Wöhler, Pogg. Ann., 1828, 12, 253; Clemm, Annalen, 1848, 66, 382.

> 50 grms. potassium cyanide (98–99 per cent.). 140 "red oxide of lead. 25 "ammonium sulphate.

The potassium cyanide is heated in an iron dish over a large burner until it begins to fuse, when 140 grams of recl oxide of lead are gradually added in small quantities and stirred in. The heat of the reaction causes the mass to melt

126

and froth up. When it fuses quietly, the dark coloured liquid mass is poured on to an iron plate and allowed to cool. it solidifies and is powdered and separated from the solid cake of metallic lead. 200 c.c. of cold water are noured on to the crude cyanate and, after standing an hour, filtered through a fluted filter and washed with a little cold water. A concentrated solution of 25 grams of animonium subshate is immediately added to the filtrate, which is evanorated to drvness on the water-hath, the mass being stirred occasionally to prevent the formation of a surface crust. The cooled residue is powdered and the urea extracted with alcohol hy hoiling on the water-bath, using a reflux condenser and adding successively small quantities of spirit until the extract leaves only a small residue on evaporation on a watch-glass. The greater part of the alcohol is distilled off on the waterhath, and the residue poured out into a beaker to crystallise. Yield about 15 grams.

1.
$$4$$
 KCN + Ith₂O₄ = 4CONK + 3th
2. (NH₄)₂SO₄ + 2CONK = 2CON.NH₄ + K₂SO₅
3. CON.NH₄ = CO(NH₂)₂

Properties.-Colourless prisms; m. p. 132"; very soluble in water; soluble in hot alcohol.

Reactions.—1. Add to a strong solution of urea in water a drop of concentrated nitric acid, and to another portion a concentrated solution of oxalic acid; the crystalline nitrate $CO(NH_2)_2HNO_3$ and oxalate $(.CO(NH_2)_2)_2C_2H_2O_4$ are deposited.

2. Melt a few crystals of urea over a small flame and heat gently for a minute, so that bubbles of gas are slowly evolved. Cool and add a few drops of water, then a drop of copper sulphate solution, and finally a few drops of caustic soda. A violet or pink coloration is produced, depending upon the quantity of *biaret* formed.

$$2CO(N1I_2)_2 = N11 \begin{cases} CO.N1I_2 \\ CO.N1I_2 \end{cases} + N1I_3, \\ \text{timet.} \end{cases}$$

3. Add a few drops of sodium bypachlorite, or hypobromite, to a solution of urea in water. Nitrogen is given off, $CO(NH_2)_2 + 3NaOC1 = N_2 + 21I_2O + 3NaC1 + CO_2$ (which dissolves in the alkaline solution).

4. Add to a solution of urea a few drops of hydrochloric acid and a solution of sodium nitrite. Effervescence occurs and nitrogen and carbon dioxide are evolved.

 $CO(NH_2)_2 + 2HO.NO = 2N_2 + CO_2 = 3H_2O_2$

5. Heat a little urea with soda-lime. Ammonia is evolved. See Appendix, p. 267.

PREPARATION 39.

Thiocarbamide (Thiourea), $SC < NH_2 - NH_3$

Reynolds, Trans. Chem. Soc., 1869, 22, 1; Volhard, J. prakt. Chem., 1874, (2), 9, 10.

50 grms. annonium thiocyanate.

The ammonium thiocyanate is melted in a round flask in a paraffin-bath, and kept at a temperature at which the mass remains just liquid $(140-145^2)$ for 5-6 hours. The cooled melt is powdered and ground with half its weight of cold water, which dissolves unchanged animonium thiocyanate, but little of the thiourea. By dissolving the residue in a little hot water, pure thiourea is obtained, on cooling, in colourless, silky needles. Yield 7-8 grams.

$$CNS.NH_4 = CS(NH_2)_2.$$

Properties—Colourless, rhombic prisms (from dilute aqueous solution), long silky needles (from concentrated solutions); m. p. 172°. Very slightly soluble in cold water (I part of thiourea (lissolves in about II parts of water at the ordinary temperature).

HN-CO

$$|$$
 $|$ $|$
Uric Acid, CO C-NH
 $|$ $|$ >CO
HN-C-NH
Scheele (1776).

Uric acid is a product of the metabolism of the animal organism. It is usually prepared from guano, which is treated first with dilute hydrochloric acid to remove phosphate of calcium. The uric acid is then dissolved out with hot caustic soda and the clear alkaline solution precipitated with acid. *Propertics.*— Uric acid forms microscopic crystals of a characteristic shape. It is insoluble in water, but dissolves in the presence of many organic substances. On dry distillation it yields ammonia, cyanuric acid, and urea.

Reactions.—Evaporate a little of the acid with a few c.c. of dilute nitric acid to dryness on the water-hath. An orange or red residue remains. On cooling, add ammonia. A fine purple colour is produced (nurexide test); see also Reaction for alloxan (p. (30).

PREPARATION 40.

Alloxantin, $C_8H_1N_4O_7 + 3H_2O_7$

Liebig, Wöhler, Annalen, 1838, 26, 262.

10 grms, uric acid.

- 20 " ((8 c.c.) conc. hydrochloric acid diluted with an equal weight of water.
- 21 potassium chlorate.

The hydrochloric acid is poured over the unic acid. The mixture is heated to 35° , and the potassium chlorate, finely powdered, is added in small quantities at a time with constant shaking. When about two grams of the chlorate have heen added, the unic acid will have nearly dissolved, and the liquid has a faint yellow colour. It is diluted with double its volume of water, allowed to stand for about an hour, and filtered. The filtrate is saturated with hydrogen sulphide, and yields, after being left for c2 hours, crystalline crusts, often of a reddish tint, of alloxantin mixed with sulphur. It is filtered and washed with cold water, and filtered from the residue of sulphur. On cooling the filtrate, colourless crystals separate out. Yield 7–8 grams.

$$\begin{array}{c} C_8H_4N_4O_9+O+H_2O=C_4H_2N_2O_4+CON_2H_4,\\ Unic axid, & Urea,\\ 2C_4H_2N_2O_4+H_2S=C_8H_4N_4O_7+S+H_2O,\\ Altoxamin, \end{array}$$

Properties. – 11ard, coloucless crystals, slightly soluble in cold, more readily in hot water.

COHEN'S ADV. P. O. C.

Reactions. - I. Add to the solution of alloxantin a little **baryt**: water ; a violet colouration is produced.

2. Add ammonio-silver nitrate solution and warm; metallic silver is deposited.

3. Boil the solution with mercuric oxide; a violet solution of murexide is formed.

PREPARATION 41.

Alloxan (Mesoxalylurea), $CO \begin{pmatrix} NH.CO \\ NH.CO \end{pmatrix} CO + _4H_2O$

Liehig, Wöhler, Annalon, 1838, 26, 256,

5 grms. alloxantin.

5 " (3.5 c.c.) conc. nitric acid (sp. gr. 1.4).

10 " (7 c.c.) fuming " (sp. gr. 1.5).

The finely powdered alloxantin is added to a mixture of the strong and fuming nitric acid, and left to stand. Slight evolution of nitrous fumes occurs, and the alloxantin, which at first remains at the bottom of the vessel, slowly changes into the more bulky crystals of alloxan, which gradually fill the lictuid. The reaction lasts about two days, and is complete whech a sample dissolves readily and completely in cold water. The crystalline mass is spread upon a porous plate, thoroughly chriced in the air, and freed from traces of nitric acid hy heating in a basin on the water-bath, until the smell of the acid disappears. Alloxan may be obtained in large crystals by dissolving the chry product in the smallest quantity of hot water, and allowing the solution to evaporate slowly in a desiccator over suphuric acid. The crystals are liable to effloresce.

$$C_8H_4N_4O_5 + O = 2C_4H_2N_2O_4.$$

Alloxantin Alloxan,

Properties.-Colourless crystals, containing 4 molecules of water of crystallisation.

Reactions.—I. A small quantity of the alloxan solution is, evaporated to dryness on the water bath in a porcelain basil. A reddish residue is left, which turns purple on the addition of ammonia (murexide). See *Appendix*, p. 268.

PREPARATION 42.

 $\begin{array}{c} C\Pi_{a} N = CO \\ \downarrow \quad \downarrow \\ \hline \\ \textbf{Caffeine (Trimethyl xanthine),} \qquad CO C = N(C\Pi_{a}) \\ \hline \\ C\Pi_{a} N = C - N \end{array}$

coo grms, tea

Digest the tea with 500 c.v. boiling water for a quarter of an hoar, and filter through cloth into a basin placed over a ring barner (see p. 108), so that the biquid in the filter is kept hot. Moderately line ansized cotton cloth is used, and is wetted and stretched on a wooden frame as shown in Fig. 75. Wash with a further 250 c.c. of boiling water. Add to the tiltrate a solution of hasic lead acetate (made by boiling acetate of lead solution with excess of litharge, and then filtering) until no more



Fu. 25.

precipitate is formed. Filter hot through a large flated tilter from precipitated albumin, and wash with water. To the boiling filtrate add dilute subplucie acid until the lead is precipitated as subplate. Filter or decant from the subplate of lead, and concentrate the solution with the addition of animal charcoad to 250 - 300 c.c. Filter and extract the filtrate three times with small quantities (50 c.c.) of chloroform. Distil off the chloroform on the water-bath, and dissolve the residue in a small quantity of hot water. On allowing the solution to evaporate very slowly, long silky needles of catterine scenarte, which may have a slightly yellow tint, in which case they should be drained, re-dissolved in water, and boiled with the addition of animal charcoal. The needles contain one molecule of water, which they lose at too and melt at $234^{+}5^{+}$. Yield about 15 grams. See Alformatic, p. 269. PREPARATION 43.

Creatine. HN:C $\binom{N(CH_3).CH_2.CO.OH}{NH_2}$ + H₂O

Neuliauer, Annalen, 1861, 119, 27.

500 grms. meat.

The meat, separated as far as possible from fat, is put through a sausage machine, or finely chopped and digested with & fitre of water at 50-60°, and well stirred from time to time. It is filtered through cloth (see Fig. 75, p. 131), and is then digested with a further 250 c.c. of water in the same way, filtered, and the cloth removed from the frame and squeezed out. The filtrate is heated to hoiling to coagulate the albumin, and, on cooling, filtered. Basic acetate of lead is carefully added, just sufficient to precipitate the soluble albumin. The liquid is again filtered through a fluted filter, and the lead removed with hydrogen sulphide, which is passed into the warm Definid. The filtrate from the sulphide of lead is concentrated to a thin syrup on the water-bath and then transferred to a vacuum desiccator, where it is left over sulphuric acid. In a short time, especially on the addition of a crystal of creatine, needle-shaped crystals begin to separate, and when no further crystallisation is observed, the crystals, which have a brown colour, are brought on to a porcelain funnel, and washed with a little spirit. They are recrystallised from a little hot water, with the addition of animal charcoal. Yield about I gram. The filtrate from the creatine contains hypoxanthine and sarcolactic acid. but the small quantity of these two constituents render them difficult to extract.

Properties.—Small rhombic prisms; with difficulty soluble in cold water, readily soluble in hot water. On warming with alkalis, it decomposes into urea and sarcosine,

HN:C (CH_3) , CH₂, COOH HN:C (NH_2) , + NaOH = CO(NH₂)₂ +-NH(CH₃), CH₂, COONa,

PREPARATION 44. **Tyrosine**, (OH). C_6H_4 . CH_2 . $CH(NH_2)$.COOH Leucine, CH_3 $CH.CH_2$. $CH(NH_2)$.COOH

Beyer, Zcil., 1867, 436; E. Fischer, Ber., 1901, 34, 433.

100 grms. hoof or horn shavings (washed free from dirt). 250 " (136 c.c.) conc. sulphuric acid (in 750 c.c. water).

The shavings and acid are heated in a round flask (13 litres) on the water-bath until the greater part is dissolved, and then boiled with reflux condenser over wire-gauze for about 20 hours, until the solution no longer gives the biuret reaction (p. 127). Add to a little of the liquid two drops of copper sulphate solution and make alkaline with caustic soda; if the colouration is violet or pink instead of hlue, continue to boil. After boiling, the dark coloured liquid is poured into a large hasin and neutralised whilst hot with slaked lime. The hot liquid is filtered and the residual calcium sulphate replaced in the basin and extracted twice with 300 c.c. of hot water. The united filtrates are concentrated and made up to a litre. The total quantity of oxalic acid (about 20 grams) required to precipitate the dissolved calcium salts is determined by a preliminary estimation with 50 c.c. of the solution. The liquid is boiled before adding the acid and filtered hot from the precipitated calcium oxalate. The precipitate is extracted twice with 250 c.c. of water and concentrated (to about 250 c.c.) until crystals appear on the surface.

Tyrosine.—On cooling, a brown, crystalline crust of impure tyrosine separates. It is filtered, dissolved in the least quantity of boiling water, boiled with a little animal charcoal, and filtered. On cooling, long, white, silky needles of tyrosine are deposited. Yield about 2 grams.

Reartions.—Warm a small quantity of the substance with a drop of strong nitric acid and add annouia. A yellow solution is produced in the first case, which changes to deep orange with ammonia (santhoproteic reaction). Warm with a solution of mercury in strong nitric acid (Millon's reagent). The liquid turns red, and a red precipitate is then formed.

Loucino.—The filtrate from the tyrosine is further concontrated on the water-bath to a small bulk, when on cooling a quantity (about 20 grams) of crude leucine in the form of a brown crystalline crust separates, and is collected on a filter and dried on a porous plate. It is converted into the ester hydrochloride as follows: the dry material is dissolved in 120 c.c. absolute alcohol and saturated with hydrogen chloride (p. 03). The alcohol is removed by distilling under reduced pressure at a temperature not exceeding 40° in the apparatus shown in Fig. 66 (p. 94). The same quantity of alcohol is added. saturated with hydrogen chloride, and removed as before. The residue, which consists of the ester hydrochloride of leucine and small quantities of other amino-acids, is converted into the free ester in the following way: it is dissolved in about one-quarter its volume of water, to which an equal volume of purified ether is then added. The liquid is well cooled in a freezing mixture and a cooled 33 per cent, solution of caustic soda is slowly added until the liquid is just alkaline, and then an equal volume of a saturated solution of potassium carbonate. The mass is now well shaken and the ether decanted. In this way the ester, which is rapidly hydrolysed by alkali at the ordinary temperature, is liherated from the hydrochloride without decomposition and dissolves in the ether. The residue is kept in the freezing inixture, a fresh quantity of ether, more caustic soda solution, and sufficient solid potassium carbonate to form a pasty mass are added in succession, shaken up thoroughly and the ether de-The residue is extracted two or three times with fresh canted. ether and the united extract, freed as far as possible from water. is shaken up for a minute with solid potassium carbonate and then dehydrated overnight with anhydrous sodium sulnhate. The ether is removed on the water-bath and the residue distilled at a pressure not exceeding 15 mm. The colourless liquid, which distils at 80-100°, has an aminoniacal smell and is nearly pure leucine ester. Yield 10-15 grams. The ester is readily hydrolysed by boiling five times its weight of water with reflux condenser until the alkaline reaction disappears (about an hour). The liquid is then concentrated on the water-bath until crystals separate on the surface and cooled. The leucine may be recrystallised from dilute alcohol or dissolved in the smallest quantity of hot water and alcohol added until a turbidity appears. It forms small glistening plates, which melt and sublime at 170°. See Appendix, p. 270.

I 34

PREPARATION 45.

Grape Sugar. (Glucose, Dextrose.)

Soxhlet, J. frakt. Ch., 1880, (2) 21, 245.

СП20И.СНОИ.СПОИ.СНОИ.СНОИ.СО.Н

250 grms, cane sugar,750 c.c. spirit,30 c.c. conc. hydrochloric acid,

The spirit and acid are mixed and warmed to $45-50^{\circ}$, whilst the finely powdered canv-sugar is gradually added and stirred. When the sugar has dissolved the solution is cooled, and a few crystals of anhydrous grape-sugar added. On standing for a day or two the grape-sugar deposits in the form of fine crystals, which continue to increase in quantity. When no further deposition is observed, the crystals are filtered and washed with spirit. The sugar may be purified by dissolving in a little water to a syrup, and adding hot methyl alcohol until a turbidity appears. On cooling, the grape-sugar crystallises out.

 $\begin{array}{c} C_{10}H_{22}O_{11}+H_2O\coloneqq C_{0}H_{12}O_{0}+C_{6}H_{12}O_{6},\\ \text{Carre sugar.} & \text{Chrose,} & \text{Fractore,} \end{array}$

Properties.—Colourless crystals ; m. p. 146° ; soluble in hot and cold water, insoluble in alcohol.

Reactions -1. Add to a little of the solution of glucose a few drops of caustic soda, and warm. The colour changes from yellow to brown.

2. Add to 2 or 3 c.c. of the solution two or three drops of copper sulphate, and then canstic soda, until a clear blue solution is obtained, and heat to boiling. Red enprous oxide is precipitated.

2. Add a few drops of glucose solution to half a test-tube of animonio-silver nitrate solution and place the test-tube in hot water. A mirror of metallic silver is formed.

4. Dissolve about 05 gram of glucose in 5 c.c. of water, and add a solution of phenylhydrazine aretate, made by dissolving 1 gram of phenylhydrazine in the same weight of glacial acetic acid, and diluting to 5 c.c. Mix the solutions and warm in the water-bath. In a few minutes the yellow crystalline phenyl-glucosazone (m. p. $204-205^{-}$) is deposited,

5. Mix a few drops of a glucose solution with a few drops of an alcoholic solution of a naphthol and pour slowly down the side of the test-tube a few drops of conc. sulphuric acid. A violet colouration is produced. (Molisch's reaction.) See Appendix, p. 271.

Benzene.

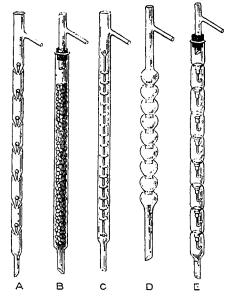
Pure Commercial Benzene, obtained from coal-tar naphtha, should distil within one degree (80-81⁻), and solidify completely when cooled to o°. Other tests are as follows : shaken with concentrated sulphuric acid for a few minutes, the acid should not darken, and a drop of bromine water should not be immediately decolourised. A single distillation over a few small pieces of sodium, which absorb any traces of water, is usually a sufficient purification. If the benzene impart a brown or black colour to the sulphuric acid, it must be repeatedly shaken with about 20 per cent. of the acid until the latter becomes only slightly yellow on standing. This is done in a stoppered separating funnel, and after shaking for a few minutes the mixture is allowed to settle, and the lower layer of acid drawn off. The benzene is then shaken two or three times with water to free it from acid, carefully separated from the aqueous layer, and left in contact with fused calcium chloride until the liquid becomes clear. It is then decanted, frozen in ice, and any liquid (carbon bisulphide, paraffins) carefully drained off, and the benzene finally distilled over sodium.

Properties.—Mobile, colourless liquid ; m. p. 5 4°; b. p. 80 4°; sp. gr. 0874 at 20°. Coal tar benzene usually contains a little thiophene, C_4H_4S , which may he detected by dissolving a few crystals of isatin (see p. 229) in concentrated sulphuric acid and shaking up with the benzene. If thiophene is present, a blue colour is produced (indophenin reaction).

Fractional Distillation.—It is often possible to separate almost completely by a single distillation, two liquids occurring together in a mixture when their boiling points lie widely apart. The more volatile liquid first passes over, the temperature suddenly rises, and the higher boiling liquid distils.

It is otherwise when a liquid consists of a mixture of substances boiling at emperatures not very far removed from one BENZENE

another, especially in the case of bomologous compounds, such as occur in petrolemm and coal-tar naplatha. One distillation suffices only to produce very partial separation of the different substances, a portion of the less volatile liquid being carried over in the first distillate, together with the more volatile body.



For $\gamma 0$ represents a series of simply and efficient fractionating column: or stillheads. A is that of Vigroux, in which the constributes are formed by indenting the model for Hempel's column and consists of a long which the billed with glass beads (γ , α , and is are columns decised by Vorug and Thamas, the local beads (γ , α , and is are columns decised by Vorug and Thamas, the local beads (γ , α , and α are columns decised by Vorug and Thamas, the local beads (γ , α , and α are columns decised by Vorug and Thamas, the local beads (β) so first first first and α are columns decised by Vorug and Thamas, the local beads (γ , α , and α , β is a proper first first or α by the side of β and β are first a series of growthy and parasinged bulls, blasen on the shear, and α is a wide table with a series of constructions in control which a small bear glass dripping tube is suspended in a game cup.

the temperature gradually rising throughout the distillation. In order to effect separation of the several substances, recourse is had to the method of fractional distillation.

The liquid is distilled in a round flask over wire-gauze or, better, in a fusible metal bath, a bit of porous pot or a coil of platinum-wire being placed in the flask to prevent bumping. The flask is surmounted with a fractionating column, in which the thermometer is fixed. Various forms of fractionating columns are used (see Fig. 76).

The effect of the columnemay be explained as follows: the vapour given off from a mixture of liquids contains a larger proportion of the more volatile constituent than the liquid. If this vapour is condensed in its ascent, the vapour above this condensed liquid will be still richer in the more volatile constituent. If, by a series of constrictions or diaphragms, the condensed liquid is olistructed in its return flow, a momentary equilibrium hetween liquid and vapour is established at each diaphragm and the longer the column the greater will be the amount of more volatile constituent in the last portion of vapour to undergo condensation. This passes off by the condenser and is collected in the receiver. The apparatus (Fig. 76, E) can be made out of a piece of wide tubing. This is constricted in the blow-nipe flame, near one end, and a piece of copper wire-gauze with a circular hole, carrying the little bent tube, is placed on the con-A second constriction is made and another ganze striction. diaphragm introduced. The number of diaphragms may vary from 10 to 20, according to the degree of separation required.⁴

Commercial 50 per cent. and 90 per cent. Benzene are mixtures of benzene and larger or smaller quantities of its higher boiling homologues, viz., toluene (b. p. 110°) and the xylenes (h. p. 137-143°). The constituents may be separated by fractional distillation.

Fit up an apparatus with fractionating column and distil 200 c.c. 50 per cent. or 90 per cent. henzene, at a regular speed, so that the drops falling from the end of the condenser may be readily counted. Collect the distillate between every five degrees in separate flasks. Redistil each of these fractions in order, adding the next to the residue of the previous one in the distilling-flask. Collect portions boiling below 85° and above 105° , between every two or three degrees. It will he found that by a repetition of the process the liquid is gradually separated into two large fractions, consisting cluefly of Lenzene and toluene, and a number of smaller intermediate fractions. The following table gives the volume in c.c., and the boiling points ϕ the

138

fractions obtained by this method from 200 c.c., 50 per cent. benzene, each table denoting a complete series of fractionations, using a simple column with two bulbs.

Ι.

				- · · · · ·				
71°5	ns."	ነሌ. 85•Ω√ f	С. утуз"]). ນຽະເດດ"	K. too-rosî	F. 105-110	С. rlo-f15	Residue.
190	 z.r. ;	\$1 1.1.	26 c.c.	¥5 c.c.	זן כ.כ.	17 C.C.	21 C.C.	33 c.c.

			-	1.	-		
i	A= twb.eor 7% -	t:". 7\t- ⁸ 1	C", 21-85	17. 85-105	17. 105+108"	108-110,	Residue.
A.	5 C.C.				•••		
Addad L.		ge cut	(1990.0.*)				
Arhbal C.			(y.c.*)				
Addiot D. E.				50 C.C.			
i Auhhul F.					(TLC.C.*)		
Added G.	•••					22 C.C.	42 C.C.
≦kefræ- ⊐i•ua)æl } – C'.		12340.	7 с.с.				
E.)		6 c.c.	5 c.c.	•
ł	. .						
:	\$ 1545	50 V.V.	7 2.e.	50 r.c.	6 c.c.	27 C.C	42 C.C.

II.

The fraction $79-81^{\circ}$ is further purified in the manner already described.

PREPARATION 46.

Bromobenzene (Phenyl hromide), C₆H_aBr.

Cohen and Dakin, Trans. Chem. Soc., 1899, 76, 894; CrOSS and Cohen, Proc. Chem. Soc., 1908.

50 grm	s. benzene.
120 "	(40 c.c.) bromine.
oʻ5 "	pyridine.

The apparatus is similar to that shown in Fig. 63, p. 89, but the flask should be placed in a water-bath, in which it can be heated, and the tap-funnel may be dispensed with. The benzene, bromine, and pyridine are placed in the flask and heated to 25-30°, when a vigorous and steady evolution of hydrogen bromide takes place, the gas being absorbed by the water in the beaker-When the action slackens (about I hour) the temperature of the water-bath is gradually raised to 65-70°, and the process stopped when most of the bromine has disappeared and the evolution of hydrogen bromide has nearly ceased. The contents of the flask are cooled and poured into dilute caustic socla solution contained in a separating funnel and shaken. Sufficient alkali must be present to give an alkaline reaction after shaking. The lower layer is drawn off and dehydrated over calcium chloride. When perfectly clear the bromobenzene is filtered or decanted into a distilling flask (200 c.c.) providecl with a thermometer and distilled over wire-gauze. Unchanged benzene first passes over; the temperature then rises rapidly and the portion boiling at 140-170° is collected separately. It is redistilled and collected at 150-160°. Yield 60 grams.

 $C_6H_6 + Br_2 = C_6H_5Br + HBr.$

The pyridine acts as "halogen carrier," prohably by forming the additive compound $C_5H_5NBr_2$, which gives up its bromine to the benzene.

Properties.—Colourless liquid ; b. p. $154-155^{\circ}$; sp. gr. 1496 at 16° .

Hydrobromic Acid.—The weak solution of hydrobromic acid which collects in the beaker in the course of the above re-

action may be concentrated by fractional distillation, as in the case of hydriodic acid $(p. 11_{i})$, and used in the preparation of bromotoluene (p. 167). It boils at 126° at the normal pressure, has a sp. gr. of 149, and contains about 47 per cent. of HBr. See *Appendix*, p. 271.

PREPARATION 47.

Ethyl Benzene, C₆H₅.C₂H₅ Fittig, Annalen, 1864, 131, 303.

60 grms. bromobenzene.

52 " etliyl bromide (see p. 54).

26.5 " sodium.

A quantity of ether, which has been freed from alcohol by distilling over caustic potash, and dried over calcium chloride and sodium (see p. 61), is poured into a round flask (1 litre). The amount of ether should be about twice the volume of the mixed phenyl and ethyl bromides. The sodium, cut into thin slices with the sodium knife, or squcezed into fine wire, is added to the ether, and when all evolution of hydrogen has ceased, the flask is attached to an upright condenser and immersed in a vessel of ice-water. The mixture of bromobenzene and ethyl bromide, both carefully dehydrated, is poured into the flask. The reaction is allowed to commence spontaneously, the fact being indicated by the appearance of the sodium, which becomes darker in colour and sinks to the bottom of the vessel. Although the flask is allowed to remain in the outer vessel, and is cooled by water and ice, the heat evolved often causes the ether to boil. The flask is therefore not removed until the reaction is over. It is convenient to leave it over night. The liquid is then decanted from the sodium bromide, which has a blue colour, into a distilling flask, and rinsed out once or twice with ether. The ether is removed on the water-bath, a bit of norous pot being added, and the residue is fractionated with a fractionating column. The portion boiling at 132-135° is collected separately. Yield 20-25 grams.

 $C_6H_5Br + C_2H_5Br + 2Na = C_6H_5C_2H_5 + 2NaBr.$

Properties.—Colourless liquid ; b. p. 134°; sp. gr. 0.8664 at 22.5°. See Appendix, p. 273.

PREPARATION 48.

Nitrobenzene, C_cH₃NO₂ Mitscherlich, Annalen, 1834, **12**, 305.

50 grms, benzene.

80 " (60 c.c.) conc. nitric acid, sp. gr. 1 4.

120 " (60 c.c.) conc. sulphuric acid.

The two acids are mixed and well cooled, and then slowly added from a tap-funnel to the benzene, which is contained in a flask (2 litre). The contents of the flask are well shaken after each fresh addition. Nitrous fumes are evolved, and a consideralile amount of heat developed. Care must, however, be taken that the temperature does not exceed 50-60° by immersing the flask, if necessary, in cold water. The nitrohenzene separates out as a brown, oily layer on the surface of the acid liquid. When the acid has all been added, an operation which last; about half an hour, the mixture is heated for about twenty minutes on the water-hath, and again well shaken. The contents of the flask, on cooling, are poured into a stoppered selvarating-funnel, the lower layer of acid removed, and the nitrobenzene washed free from acid hy shaking once with water (50 c.c.), then with dilute carbonate of soda solution, and arguin with water, the oil being each time withdrawn from the bottom of the vessel. The nitrobenzene, separated as carefully as point sille from water, is allowed to stand over a few pieces of fused calcium chloride, and shaken occasionally until the liquid in clear. The yellow liquid is decanted, or filtered from the calcium chloride, and distilled in a distilling-flask, with condenser tube only. At first a little benzene passes over ; the temperature then rises, and the nitrolienzene distils at 204 207', and is separately collected. The brown residue consister of dinitrobenzene, the quantity depending upon whether the temperature during nitration has been allowed to rise too high. Yield about 60 grams.

 $C_6H_6 + HO.NO_2 = C_6H_5NO_2 + H_9O.$

The function of the sulphuric acid is that of a dehydrating agent taking up the water formed in the reaction.

Properties .-- Light yellow liquid, with a smell of bitter

almonds; h. p. 206–207°, sp. gr. 1'208 at 15° ; m. p. 3° ; in-suluble in water, soluble in alcohol, ether, and benzene.

Reaction.—I'our a drop of nitrobenzene into a test-tube with 1 c.e. water and 1 c.e. glacial acetic acid. Add a little zinc-dust on the point of a penknife, and warm for a minute. Dilute with a few c.e. of water, and add caustic soda solution until alkaline, and pour a few drops into a test-tube half filled with sodium hypochlorite solution. A violet colouration, which gradually fades, is produced, due to the presence of aniline (see p. 150). See A/p/vndix, p. 274.

PREPARATION 49.

Azoxybenzene, $C_{ij}ll_{5}N - N.C_{ij}ll_{5}$

Klinger, Ber., 1882, 15, 865.

200 grms. methyl alcohol, 20 ,, sodium. 30 ,, nitrobenzene.

Attach an upright condenser to a round flask ($\frac{1}{2}$ litre). Pour in the methyl alcohol and add the sodium in small pieces, 2--3 grams at a time. A good stream of water should pass through the condenser, but otherwise the flask need not be cooled. When the sodium has discolved, the nitrobenzene is introduced, and the mixtore boiled on a water-bath three to four hours. The methyl alcohol is then distilled off in the water-bath. As the liquid is bable to bump, owing to the separation of solid matter, it is advisable to add a few bits of pot. When no more alcohol distils, the residue is poured into a beaker of water and rinsed out. A dark-coloured oil is deposited, which soon solidifies, and is then washed by decantation, and pressed on a porous plate. Yield about 23 grams. It is recrystallised, when dry, from ligroin, in which it is rather soluble.

$$4C_{\mathfrak{g}}\Pi_{\mathfrak{g}}\mathbb{N}O_{\mathfrak{g}}+3\mathbb{N}aOC\Pi_{\mathfrak{g}}-2C_{\mathfrak{g}}\Pi_{\mathfrak{h}}\mathbb{N}-\mathbb{N}.C_{\mathfrak{g}}\Pi_{\mathfrak{g}}+3\mathbb{H}CO.ONa$$

+3ll_O.

Properties.—Yellow needles; m. p. 36. See Alfendix, p. 274.

Azoxybenzene from Nitrobenzene by Electrolysis. – Nitrobenzene can he conveniently converted into azoxybenzene by electrolytic reduction. The apparatus required is shown in Fig. 77.

It consists of a porous cell which forms the cathode chamber and contains 20 grams nitrobenzene and 160 grams 2.5 per cent. caustic soda solution. The two are kept well mixed throughout the operation by a rapidly revolving stirrer. The cathode is a cylinder of nickel gauze ($c_2 cms. \times 8.5 cms. = 100 sq.$ cms.). The anode chamber is the outer glass vessel or beaker,

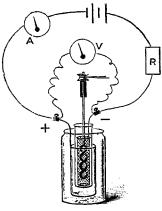


FIG. 77.

which contains a solution of sodium sulphate acidified with sulphuric acid; a cylinder of sheet lead serves as the anode. An ordinary ammeter (A) and resistance (R) are connected in series with the lattery and electrodes, and it is also useful, though not essential, to insert a voltameter (V) between the two electrodes. A current density of I to 5 amperes per 100 sq. cms. is used and 15—20 ampere hours will complete the reduction.¹

The oily liquid which separates in the cathode chamber, and

¹ The current may be obtained from a number of secondary batteries or from a direct electric light circuit with a suitable resistance.

consists of azoxybenzene mixed with auiline and a little unchanged uitrobenzene, is distilled in steam, which removes the impurities. The residue then solidifies on cooling, and is filtered, dried, and recrystallised. Yield 11 grams (60--70 per cent. of the theory) (Elbs, *Electrolytic Preparations*, trans. by R. S. Hutton, p. 76).

> PREPARATION 50. Azobenzene, C₆H₅N:N.C₆H₅ Mitscherlich, *Annalen*, 1834, **12**, 311. 5 grns. azoxylienzene.

15 " iron filings.

The azoxybenzene and iron filings, both of which must be carefully dried on the water-bath, are powdered together and distilled from a small retort, which is conveniently made by hlowing a large bulb on the end of a piece of rather wide tubing $1\frac{1}{2}$ cm. inside diameter, and then allowing the bulb whilst hot to bend over. The mixture is carefully heated, the hurner being moved about until the contents are thoroughly hot, and then the mixture is more strongly heated until nothing further distils. The distillate, which forms a solid, dark-red mass, is washed with a little dilute hydrochloric acid and water, and then pressed on a porous plate. It is crystallised from ligroin, in which it is very soluble.

$$C_6H_5N - N.C_6H_5 + Fe = C_6H_5N : N.C_6H_5 + Fe\overline{\cup}.$$

Properties.—Red plates; m. p. 68'; b. p. 295°. See Appendix, p. 274.

Azobenzene from Nitrobenzene by Electrolysis. – A good yield of azobenzene can he obtained by the electrolytic reduction of nitrobenzene in alcoholic solution. The apparatus is similar to that shown in Fig. 77, p. 144, but in the present case the cathode chamber is the outer vessel, which should be a deep, narrow glass cylinder or beaker. The cathode liquid is a solution of 20 grams nitrobenzene and 5 grams sodium acetate crystals in 200 c.c. 70 per cent. spirit. The cathode is a cylinder of nickel gauze. A large porous cell forms the anode chamber, COHEN'S ADV. P. O. C. and contains a cold saturated solution of sodium carbonate. The anode is a wide strip of sheet lead. A current density of 6 to 9 amperes per 100 sq. cms. is passed for 17'4 ampere hours, and then a lower current density for a further I-2 ampere hours. During the reduction the cathode liquid becomes very hot and the alcohol which evaporates must be replaced. The cathode liquid at the end of the process contains, in addition to azobenzene, azoxybenzene and hydrazohenzene. It is poured into a flask and the hydrazobenzene is oxidised to azobenzene by aspirating a current of air through the solution for half an hour. The greater part of the azobenzene separates and can be filtered; the remainder, which is less pure, is precipitated from the filtrate by the addition of water. It is recrystallised from ligroin. Yield 90 per cent. of the theory.

(Elbs, *Electrolytic Preparations*, trans. by R. S. Hutton, p. 78.)

PREPARATION 51.

Hydrazobenzene (Diphenylhydrazine)C₆H₅NH.NHC₆H₅

Alexejew, Zeitschr. f. Chem., 1867, 33; 1868, 497; E. Fischer, Anleitung zur Darstellung org. Präparate, p. 23.

> 50 grms (42 c.c.) nitrolienzene. 54 " caustic soda (in 200 c.c. water). 50 c.c. alcohol. 100-125 grms. zinc dust.

The apparatus is shown in Fig. 78. It consists of a large, round, wide-necked flask $(1\frac{1}{2}$ litre) furnished with a cork perforated with three holes. Through one hole a stirrer, moved by a water-turline or electric motor, passes in the manner shown in Fig. 78. To the stem of the stirrer a short, wide glass tule is attached which revolves in the annular space formed at the end of an adapter by fusing to it an outer concentric piece of wider tubing. When this space is filled with water it serves as a water seal. Through a second hole a wide glass tube is inserted hy which the zinc dust is introduced, and is fitted with a cork. The third hole is furnished with an adapter to which a condenser is attached. The nitrobenzene, caustic soda solution, and the alcohol are poured into the flask and the stirrer set in rapid motion so that the contents are kept thoroughly agitated. The thorough mixing of the materials is essential to the success of the process. The zinc dast is added in quantities of 3-4 grams at a time through the wide glass tube, which is closed by a cork after each addition. The mixture soon becomes warm and eventually boils. To prevent the liquid boiling over the frothing is allowed to subside before fresh zinc dust is added. The operation is usually completed in $\frac{3}{4}$ hour, when the liquid.

which has first a deep red colour (azobenzene), becomes hale vellow. To examine the colour a sample should be withdrawn with a pipette and filtered. The stirring is continued for another] hour. A litre of cold water is added which precipitates the hydrazobenzene. The mixture of hydrazobenzene and zinc residues is filtered at the pump and washed free from alkali with water. The



precipitate is then pressed down and extracted with 750 c.c. of spirit on the water-bath with reflux condenser and filtered. On cooling in a freezing mixture, the hydrazobenzene crystallises in colourless plates, which are filtered and washed with a little spirit. The mother liquor is used for a second extraction of the zinc residues, and from the filtrate a further quantity of bydrazobenzene is precipitated with water. If the second crop of crystals have a yellow colour crystallisation from alcohol will remove it. Yield 30 15 grams.

 $C_{\mathfrak{g}}[1_{\mathfrak{h}}NO_{\mathfrak{g}} + \frac{1}{3}Zn + \mathfrak{h}NaO]] = C_{\mathfrak{g}}[1_{\mathfrak{h}}N1], N[1C_{\mathfrak{g}}]]_{\mathfrak{h}} + \frac{1}{4}Zn(G\overline{1}1)_{\mathfrak{h}}$

Properties. -- Colourless plates ; m. p. (25'.

Reactions, 1. Iterat a small quantity in a dry test-tube. Notice the colour. On cooling add a little water and pour a few drops into a solution of sodium hypochlorite. A violet colouration indicates aniline. $2C_6H_5NH.NH.C_6H_5 = C_6H_5N:NC_6H_5 = 2C_6H_5NH_2$.

2. Heat a small quantity with Fehling's solution and observe the formation of cuprous oxide. The hydrazobenzene is oxidised to azohenzene.

Benzidine.—Five grams of powdered hydrazobenzene are shaken with 125 c.c. hydrocbloric acid (3 per cent.) at $20-30^\circ$. In a quarter to half an hour the substance will have completely dissolved. Finally, the mixture is heated to $45-50^\circ$, a little water added to redissolve any benzidine hydrochloride, and filtered warm. The henzidine is precipitated from the solution of the hydrochloride by adding to the cold solution an excess of caustic soda solution. It is filtered and washed free from alkali, and recrystallised from boiling water or dilute alcohol. It crystallises in plates with nacreous lustre, m. p. 127°.

 $C_6H_5NH.NHC_6H_5 = NH_2C_0H_4.C_6H_4NH_2.$

See Appendix, p. 275.

PREPARATION 52.

Phenylhydroxylamine, C₆H₅.NH.OH

Bamberger, Bcr., 1894, 27, 1548; Wohl, Bcr., 1894, 27, 1432; Friedländer, Theerfurbenfubrikation, IV., 48.

- 6 grms. ammonium chloride (in 200 c.c. water).
- 12 " nitrobenzene.
- 18 ,, zinc dust.

Mix the nitrobenzene and ammonium chloride solution in a flask ($\frac{1}{2}$ litre). The zinc dust is added in portions of about a grann at a time with constant shaking or stirring by turbine, the temperature being maintained below 15°, by cooling if necessary in ic e water. The addition of the zinc dust should take about an hour. The shaking is continued for another quarter of an hour, when the small of nitrobenzene will have disappeared. The contents of the flask are filtered and washed with 100 c.c. water, so that the water trickles slowly through the filter. The filtrate is saturated with clean salt (80 grams) and cooled to 0°. Colour-less crystals of phenylhydroxylamine fill the liquid. They are filtered at the pump, dried on a porous plate, and recrystallised if necessary from beuzene. Yield $\zeta - 8$ grams.

148

Properties .-- Colourless needles ; m. p. St'.

Reactions.--Add to a solution of phenylhydroxylamine Fehling's solution and warm. Coprous oxide is precipitated. To another portion add ammoniacal silver nitrate and warm. Silver is deposited. See *Appendix*, p. 276.

Nitrosobenzene. Dissolve 4 grams of phenylhydroxylamine in the equivalent quantity of ice cold 6 per cent, sulphuric acid (4 e.c. in 66 e.c. water), and add a well-cooled solution of 4 grams potassium bichromate in 200 e.c. water. Yellow crystals of nitrosobenzene are deposited which distil in the vapour of steam with an emerald-green colour; m. p. 67-68'.

 $C_{0}H_{0}NHOH + O = C_{0}H_{0}NO + H_{2}O.$

p-Aminophenol.—Add gradually i gram of phenylhydroxylamine to 10 c.c. cone, sulphuric acid and 55 grams of ice, dilute with 100 c.c. of water and hoil. Test a small sample with bichramate solution in order to see if the smell is that of nitrobenzene or quinone. In the latter case conversion is complete. The acid liquid is neutralised with sodium bicarbonate, saturated with common salt and extracted with ether. On distilling off the ether, *u*-amidophenol crystallises ; m. p. 1867.

 $C_{d}II_{5}$, N11, O11 = O11, $C_{6}II_{4}$, N11₂.

PREPARATION 53.

Aniline (Aminobenzene; Phenylamine), C_pH₂NH₂

Zinin, Annalon, 1842, 44, 283.

50 grms. nitrobenzene.
90 " granulated tin.
170 c.c. conc. hydrochloric acid (sp. gr. 146).

Introduce the tin and nitrobenzene into a round flask (1) litre), and fit it with a straight upright tube about 2 feet long (air-condenser). Iteat the mixture for a few minutes on the water-batb. Then remove the flask and add the concentrated hydrochloric acid in quantities of 5 to c.c. at a time, and shake repeatedly. The liquid should become bot and boil quietly : but, if the action becomes too violent it nears be moderated by

cooling the flask in cold water. In the course of $\frac{1}{2} - \frac{3}{4}$ hour all the acid should have been added; the flask is then replaced on the water-bath without the air-condenser, and heated for an hour or more until the reduction is complete. This is ascertained by the absence of any smell of nitrobenzene. The contents of the flask, on cooling, solidify to a crystalline mass (a double salt of stannic chloride and aniline hydrochloride) Whilst still warm, water (100 c.c.) and strong caustic socla solution (140 grams in 200 c.c. water) are added until the stannic oxide, which is first precipitated, nearly redissolves and the liquid has a stongly alkaline reaction. If the mixture begins to boil during the addition of the caustic soda solution it must be cooled. The aniline, which separates out as a darkcoloured oil, is distilled in steam. The apparatus is shown in Fig. 68, p. 107. The flask containing the aniline is gently heated on the sand-bath, and steam is passed in from the tim bottle. It is advisable to heat the aniline mixture on the water-bath before steam is admitted, as otherwise a large quantity of water condenses in the flask. On distillation. aniline and water collect in the receiver, the former as a colourless oil. When the distillate, as it comes over, appears clear instead of milky, the distillation is stopped. The oil is now extracted from the distillate hy shaking up the liquid in a separating-funnel three times with small quantities (30 c.c.) OT chloroform. The chloroform solution, separated as far as possible from water, is further dehydrated by adding a little solid potassium carbonate. The clear liquid is decanted into a distillingflask, the flask rinsed with a little chloroform, and the chloroform removed by distillation until the temperature reaches 100°, when the receiver is changed. Aniline distils at 182-183°, and has usually a faint amher colour. Yield, about 30 grams.

 $2C_6H_5NO_2 + 3Sn + 12HCl = 2C_6H_5NH_2 + 3SnCl_4 + 4H_9O$

Properties.—Colourless, highly refractive liquid, which soon darkens in colour; b, p. 183° ; sp. gr. 10265 at 15° .

Reactions.—I. Add a drop of the oil to a solution of bleaching powder or sodium hypochlorite. An intense violet colour ation is produced, which gradually fades.

2. Heat a drop of the oil with a few drops of chloroform, and

150

about 1 c.c. of alcoholic potash, *in the fume-cupboard*. Phenyl carbanine is formed, which possesses an intolerable smell. (Hofmann's reaction for primary amines.)

3. Add to a drop of aniline in a basin a few drops of concentrated sulpharic acid, and stir with a glass rad. Then add a few drops of potassium bichromate solution. An intense blue colour is obtained.

4. Dissolve a few drops of aniline in 5 c.c. dilute hydrochloric acid, cool under the tap and add a few drops of a solution of sodium nitrite. Then pour some of the solution into about half a gram of phenol dissolved in a few c.c. of caustic soda solution. An orange solution of sodium hydroxyazobenzene is formed (see Reaction 6, p. 163).

 $\begin{array}{rl} C_{\mathfrak{g}} \Pi_{5} N \Pi_{2} . \Pi C I + \Pi N O_{2} \leftarrow C_{\mathfrak{g}} \Pi_{5} . N_{2} C I + 2 \Pi_{2} O \\ C_{\mathfrak{g}} \Pi_{5} . N_{2} C I + C_{\mathfrak{g}} \Pi_{5} . O N_{2} \leftarrow C_{\mathfrak{g}} \Pi_{5} . N_{2} C_{\mathfrak{g}} \Pi_{3} O N_{3} \\ & + Na O \Pi & + Na C I + \Pi_{2} O. \\ \text{See } \mathcal{A} p fendix, \text{ p. 277.} \end{array}$

PREPARATION 54.

Acetanilide (Phenylacetamide), Colls.NII.CO.Clla

G. Williams, Trans. Chem. Soc., 1864, 2, 106.

25 gmms, aniline (freshly distilled). 30 c.c. glacial acetic acid.

Boil the mixture gently in a flask (250 c.c.), fitted with an aircondenser, for a day (7 + 8 hours). As the liquid solidilies on cooling, it is at once ponred out, while hot, into a basin of cold water (500 c.c.). It is filtered and washed with cold water. Acetanilide crystallises best from hot water, in which, however, it is not very soluble. Place the moist acetanilide in a large basin, and add gradually about a fitre of boiling water. If the substance does not dissolve completely on boiling, a small quantity of spirit will bring it into solution. Filter through a large fluted filter or hot-water finnel (p. 53) and set the solution aside to crystallise. If the product is dark coloured it is redissolved as hefore, and heated with a little animal charcoal (5-10 grams) for half hour and then filtered. Yield, 30-35 grams.

 $C_{6}H_{3}NH_{2}+CH_{2}COOH=C_{6}H_{5}NH.CO.CH_{2}+H_{2}O$

Properties.-Rhombic plates ; m.p. 112° ; b.p. 295°.

Reaction.—Introduce about 05 gram of the substance into a test-tube, and add 3 c.c. concentrated hydrochloric acid. Boil for a minute. On diluting with water, a clear solution is ob-

 $C_6H_5NHC_2H_2O + H_2O + HCl = C_6H_5NH_2 HCl + CH_3 COO I-J$. See Appendix, p. 278.

PREPARATION 55.

p-Bromacetanilide, $C_6H_4 < B_r = 4$

Reminers, Ber., 1874, 7, 346.

5 grms. acetanilide. 25 c.c. glacial acetic acid. 6 grms. hromine.

Dissolve the acetanilide in the acetic acid in a flask ($\frac{1}{2}$ litre), and add gradually the bromine, dissolved in about twice its volume of glacial acetic acid, and shake well. When the bromine has been added, let the mixture stand $\frac{1}{4}$ hour and then pour into 200 c.c. water and rinse out with watter. Filter the crystalline precipitate at the pump and wash three or four times with water. Press it well down and let it drain. Dissolve the moist substance in spirit (about 60 c.c.) and pour into a beaker to crystallise. Filter the crystals, wash with a little dilute spirit, and dry on filter paper. Yield 6-7grams.

 $C_6H_5NH.C_2H_3O + Br_2 = C_6H_4Br.NH.C_2H_3O + HBr$

Properties.—Colourless needles; m.p. $165-166^{\circ}$. On hydrolysis with concentrated hydrochloric acid, p-hromaniline is formed (see above reaction for acetanilide).

152

PREPARATION 56.

p-Nitraniline.

Bender and Erdmann, *Chemische Prüppratenkunde*, vol. ii., p. 448.

25 grms. acetanilide.
25 c.c. acetic acid (glacial).
50 " conc. sulphuric acid.
10 " fuming nitric acid (sp. gr. 1'5).

The acetanilide, acetic acid, and sulphuric acid are mixed by means of a mechanical stirrer and cooled in a freezing mixture. The finning nitric acid is then gradually added from a tapfinnel at such a speed that the temperature does not exceed 20°. After the acid has been added, the mixture is stirred for an hour and powed on to ice. The product is then diluted with water, left to stand for a time, filtered, washed, and dried on a porous plate. It may be recrystallised from dilute alcohol, but is usually pure enough for further treatment. Yield is So per cent, of the theory ; the remaining 20 per cent, is orthocompound and remains in solution ; m. p. 207'.

 $C_{B}H_{a}$ N11.COCH_a + 11NO_a = NO₂·C₆H_a.N11.COCH_a + H_aO

The p-nitracetanilide is either boiled with $2\frac{1}{2}$ times its weight of concentrated hydrochloric avid, or heated on the water-bath with twice its weight of equal volumes of sulpharic acid and water until the liquid remains clear on diluting with water. The p-nitraniline which is now present in the liquid as the hydrochloride or sulphate, is diluted with water and precipitated by the addition of an excess of caustic soda or animonia. When cold, the yellow crystalline precipitate is filtered, washed and re-crystallised from boiling water. Yield, 25 grams.

$$\frac{\text{NO}_2C_0[1_1\text{NIICOCH}_2 + 1]_2\text{O} + 1]\text{CI} = \text{NO}_2C_0[1_2\text{NII}_2 + 1]\text{CI}}{4|\text{CI}_2\text{COOH}|}$$

Properties.—Yellow medles ; m. p. 147'; soluble in hot water ; very soluble in alcohol.

PREPARATION 57.

m-Dinitrobenzene. C_6H_4 NO₂ I NO₃ 3

Deville, Ann. Chim. Phys., 1841 (3), 3, 187; Hofmann, Muspratt, Annulen, 1846, 57, 2(4.

30 grnis. nitrobenzene.

35 " (24 c.c.) fuming nitric acid ; sp. gr. 1'5.

35 " (20 c.c.) conc. sulphunc acid.

The acids are mixed in a flask (500 c.c.), and the nitrobenzene added in portions of 5—10 c.c. at a time. Heat is evolved, and the mass becomes somewhat deeper in colour. When the nitrobenzene has been added, the flask is heated for a short time on the water-bath. A few drops are then poured into a test-tube of water. The dinitrobenzene should, if the reaction is complete, separate out as a hard pale yellow cake. If it is semisolid, the heating must he continued. The contents of the flask are then poured, whilst warm, into a large quantity of water. The dinitrobenzene, which separates out, is filtered at the pump and well washed with water. It is then dried. The yield is nearly theoretical. A few grams should be recrystallised from spirit. The remainder may be used for the next preparation without further purification.

 $C_{6}H_{5}NO_{2} + HNO_{3} = C_{6}H_{4}(NO_{3}) + H_{3}O_{3}$

Properties.—Colourless long needles; m. p. 90'; b. p. 297°. See Appendix, p. 279.

PREPARATION 58.

m-Nitraniline. C_6H_4 NO₂ I NH₂ 3

Hofmann, Muspratt, Annulen, 1846, 57, 217.

25 grms. *m*-dinitrobenzene.
75 " (95 c.c.) spirit.
12 " (13 c.c.) conc. ammonia.

The powdered dinitrobenzene, spirit and ammonia, are mixed together in a flask ({ litre) and weighed. Hydrogen sulphicle,

washed through water, is passed into the dark red pasty mass. which is occasionally shaken.* The dinitrohenzene slowly dissolves, whilst, at the same time, flakes of crystallised sulphur are denosited. When the gas has been passing for an hour the flask is removed and heated on the water-bath for a few minutes. After cooling, the liquid is again saturated with hydrogen subhide and then heated on the water-bath as hefore. When the gas has been passing in a steady stream for fully two hours the process is complete. Water is now added to the liquid until nothing further is precipitated. The mixture is filtered at the numn and washed with a little water. The solid residue is transferred to a flask and shaken up with successive small quantities of hot dilute hydrochloric acid and the liquid decanted through the original filter. The nitraniline dissolves, leaving the sulphur. When no more nitraniline is extracted (this may be ascertained by adding ammonia in excess to a portion of the acid solution, when no precipitate is formed), the acid solution is somewhat concentrated, cooled, and concentrated ammonia added. The *m*-nitraniline is precipitated, filtered when cold, and jurified by recrystallisation from boiling water. The filtrate from the nitraniline may be concentrated on the water-bath and a further small quantity obtained. Yield, about 15 grams.

 $C_{6}II_{4}(NO_{2})_{2} + 3NII_{4}HS = C_{6}II_{4}NO_{2}NH_{2} + 3NH_{3} + 3S + 2H_{2}O$

Properties. – Yellow needles ; m. p. 114°; b. p. 285°. With tin and bydrochloric acid it is reduced to *m*-phenylenediamine, $C_{\mu}ll_{4}(N1l_{2})_{2}$.

m-Phenylenediamine. Dissolve 30 grams stannous chloride $(SnCl_2+2ll_2O)$ in 50 c.c. conc. hydrochloric acid in a round flask ($\frac{1}{2}$ litre) and gradually add 5 grams *m*-nitraniline. The mixture is heated on the water-bath until no precipitate is formed on adding water ($\frac{1}{2}$ hour). The liquid is diluted with 500 c.c. water, heated nearly to boiling and a current of hydrogen sulphide passed in until all the tin is precipitated as sulphide ($\frac{1}{2}-\frac{3}{4}$ hour). With this object a small quantity should be filtered and tested from time to time by passing in hydrogen sulphide. The precipitate is left overnight to subside, the clear liquid decanted and the residue filtered at the pump through a

double-filter. The clear filtrate is concentrated on the waterhath until crystallisation commences and allowed to cool. The crystals of the hydrochloride of phenylenediamine separate and are filtered. A further quantity may be obtained hy concentrating the mother-liquors. Yield 6.5 grains.

$$C_6H_4$$
 $\bigvee NO_2 + 3SnCl_2 + 8HCl = C_6H_4(NH_2)_2 HCl + 3SnCl_4 + 2H_0O.$

Reaction.—Dissolve a few crystals in water, acidify with dilute hydrochloric acid, and add a drop of sodium nitrite solution. A deep brown solution (Bismarck brown) is obtained, See *Appendix*, p. 279.

PREPARATION 59.

Dimethylaniline, $C_6 H_{\delta} N(CH_3)_2$

Poirrier, Chappat, Jahresb., 1866, p. 903.

20 grms. aniline hydrochloride. 15 " aniline.

22 " methyl alcohol,

The aniline hydrochloride is prepared by gradually aclding conc. hydrochloric acid to aniline (20 grams in a beaker) until a drop brought on to a piece of filter paper, stained with methyl violet, turns it green. The liquid is quickly cooled and sourced so as to produce small crystals. It is then filtered, well pressed and dried on a porous plate. The dry hydrochloride is brought into a thick-walled tube closed at one end, and the mixture of aniline and methyl alcohol added. The tube is then sealed in the ordinary way and heated in the tube furnace gradually to 150° during two hours, and then to 180-200° for six hours more. The contents of the tube divide into two layers, the lower one consisting of the hydrochloride of the base and water, and the upper one of the free bases. The whole of the contents are poured out into a large separating funnel, and caustic soda added in excess. The addition of a little ether causes the bases to separate out more readily. The top layeris removed, and the lower aqueous portion is shaken up twice. with small quantities of ether. The ethereal solution is dehydrated over solid caustic potash, the liquid filtered and the ether rentroved on the water-hath. The residue is now holled with 25 grams acetic anhydride, using an upright condenser, for an hour in the same flask, the side limb of which is stoppered. The contents are then distilled. Unchanged acetic anhydride passes over at $130-150^\circ$; the thermometer then rises, and the portion boiling at 190 - 200° is collected separately. When the higher temperature is reached, it is advisable to keep only the lower half of the condenser filled with water. The distillate has a bright amber colour. Yield, 20 grams. The residue in the flask consists of acetanilide and methylacetanilide and solidifies on cooling.

 $\mathbf{C_{6}H_{5}N} + C_{6}H_{5}NH_{2}HCI + 4CH_{3}OH = C_{6}H_{5}N(CH_{3})_{2}HCI + C_{6}H_{5}N(CH_{3})_{2} + 4H_{2}O$

Properties.-- Colourless liquid ; h. p. 192°; sp. gr 0957 at 20°. Reaction.-- Warm, with an equal volume of methyliadide ; the crystalline quaternary ammonium iodide will be formed,

 $C_0H_5N(CH_3)_2 + CH_3I = C_0H_5N(CH_3)_2 \cdot CH_3I.$

See Appendix, p. 279.

PREPARATION 60.

p-Nitrosodimethylaniline,

 $C_{6}H_{4} \xrightarrow[N]{(CH_{9})_{2}}_{O} \text{ or } C_{6}H_{4} \xrightarrow[NO]{(CH_{9})_{2}}_{NO} 4$

Bacyer, Caro, Box, 1874, 7, 810 and 963; Meldola, Trans. Chem. Soc., 1881, 39, 37.

20 grus, dimethylaniline.
 52 ", (45 c.c.) cone, hydrochloric acid diluted with coo c.c. of water.
 12 ", sodium nitrite (in 20 c.c. of water.)

The dimethylaniline is dissolved in the dilate hydrochloric acid in a beaker and cooled in a freezing mixture. The sodium nitrite, dissolved in a small quantity of water, is then slowly added with frequent stirring. The separation of the hydrochloride of nitrosodimethylaniline in the form of small yellow needles soon begins, and the liquid is gradually filled with a thick crystalline deposit. When, after standing for a short time (half an hour), no further increase in the quantity of crystals is observed, the mass is filtered at the pump and washed with spirit, to which one or two c.c. of concentrated hydrochloric It is then washed once or twice with acid has been added. spirit, drained and pressed on a porous plate. Yield, nearly theoretical. It may be recrystallised by adding small quantities of hot water, until the salt is just dissolved, and then setting aside to cool. If the free base is to be prepared, recrystallisation is unnecessary. Ten grams of the hydrochloride are mixed into a paste with water in a flask, and caustic soda solution adcled in the cold until alkaline. The yellow colour of the salt changes to green of the free base. Sufficient ether is added to dissolve the green precipitate. The ethereal solution is carefully separated by means of a separating-funnel and most of the ether is then removed by distillation. The remaining liquid is poured out into a beaker and set aside to crystallise. The base remains on evaporation of the ether in the form of brilliant green foliated crystals.

 $C_6H_5N(CH_3)_2HCl+HNO_2=(NO)C_6H_4N(CH_3)_2HCl+H_2O$

Properties.-Large green foliated crystals; m. p. 85².

Reactions.—I. Dissolve a few crystals in dilute hydrochloric acid and add a little zinc dust. The solution is decolourised through the formation of dimethyl p-phenylenediamine, (CH₃)₂N.C₆H₄NH₂.

2. Warm a few of the crystals with yellow ammonium sulphide solution for a few minutes, acidify with hydrochloric acid, and finally add a little ferric chloride. A deep hlue colouration is produced, due to the formation of methylene blue.

3. Dissolve 6 grams of caustic soda in 250 c.c. of water and heat to boiling. Add 5 grams of the hydrochloride of nitrosodimethylaniline gradually. The free base, which separates out in oily drops, is allowed to dissolve before each fresh addition. The boiling is continued until the dark green colour of the liquid

158

changes to reddish-yellow. Dimethylamine is evolved and is easily recognised by its smell. After cooling, acidify the liquid in the flask and extract with ether. On distilling off the ether, nitrosophenol (quinoucoxime) remains in the form of darkcoloured crystals, which are difficult to purify.

 $C_{\mathfrak{g}}H_{4} \begin{pmatrix} N(CH_{\mathfrak{g}})_{2} + H_{\mathfrak{g}}O = C_{\mathfrak{g}}H_{4} \\ NOH + NH(CH_{3})_{2} \end{pmatrix}$

The presence of a nitroso-compound may be detected as follows: Melt together a minute quantity of nitrosophenol and a few crystals of phenol. Add about 2 c.c. concentrated sulpharic acid and warm very gently. A blue solution is obtained, which changes to red on dilution with water, and hack to hlue on adding alkali (Liebermann's "nitroso" reaction; see Reaction, p. 180). See Appendix, p. 280.

PREPARATION 6C

Thiocarbanilide (Diphenylthiourea), $CS < NHC_{\mathfrak{g}}H_5$

Hofinann, Annalen, 1849, 70, 142

30 gr	rnıs.	aniline.
30	"	carbon bisulphide.
30	,,	alisolute alcohol.

The aniline, carbon bisulphide,¹ and alcohol are poured into a round flask ($\frac{1}{2}$ litre), and heated for a day (8 hours) on the waterbab with upright condenser. As hydrogen sulphide is evolved the operation must either be conducted in the fume cupboard or an exit tube numst be attached to the top of the condenser tube dipping into soda-line. The contents of the flask solidify after a time. When the reaction is complete, the condenser is reversed, and excess of carbon bisulphide and alcohol distilled off on the water-batb. The residue is washed on to a filter with very dilute hydrochloric acid, to remove any unchanged aniline, and then with water. The crystals are dried on a porous plate, and a portion crystallised from spirit. Yield 30-35 grams.

 $2C_0H_2 \otimes NH_2 + CS_2 \otimes CS(NHC_0H_2)_2 + H_2S$

1 Carbon bisulphide being very volatile and exceedingly inflammable, great care must be taken when using it in the neighbourhood of a flame. *Properties.*—Colourless rhombic plates ; m.p. 151° ; scarcely soluble in water, easily soluble in alcohol or ether.

Phenyl Thiocarbimide (Phenyl Mustard Oil), $C_6H_6N:CS$

The thiocarbanilide is boiled with two to three times the weight of concentrated hydrochloric acid in a flask with an upright condenser for half an hour. It is decomposed into triphenylguanidine, which remains as the hydrochloride in solution (it is subsequently separated) and phenyl mustard oil, which separates out as a brown oil. On distilling the product in steam, the phenyl mustard oil is carried over into the receiver. It is separated by shaking out with ether, and removing the ethereal layer with a tap-funnel. It is dehydrated over calcium chloride, and decanted into a small distilling flask. The ether is removed on the water-bath and the mustard oil distilled, with the thermometer, using a short condenser tube. Yield, 9-10 grams.

Properties. – Colourless oil with a peculiar smell; b. p. 220° ; sp. gr. 1'135 at (5°) .

Reactions.— I. Heat gently for a few minutes o'5 c.c. phenyl mustard oil, o'5 c.c. alcohol and $1\frac{1}{2}$ c.c. concentrated animonia. On cooling, thiocarbanilamide, NH₂.CS.NH.C₆H₅, crystallises in needles.

2. Heat gently 0.5 c.c. phenyl mustard oil, and 0.5 c.c. aniline; on cooling and rubbing with a glass rod, thiocarbanilicle crystallises.

3. Heat on the water bath in a small flask with upright condenser 3 grams of phenyl mustard oil and 10 c.c. alisolate alcoliol for 3 hours, and pour into cold water. Phenylthiourethane, $C_6H_3NH.CS.OC_2H_5$, separates out and may be recrystallised from alcohol. Yield, $2\frac{1}{2}$ grams; m. p. 67°.

4. Heat a few drops of the mustard oil with yellow mercuric oxide and notice the irritating smell of phenyl carbinide.

$C_6H_5N:CS+HgO=C_6H_5N:CO+HgS$

Triphenylguanidine.—In order to separate the triphenylguanidine remaining in the flask as hydrochloride after distilling off the phenyl mustard oil, the hot solution must be somewhat concentrated. The colourless salt, which crystallises out on cooling, is filtered and washed with a little water. It is then warned gently for a few minutes with dilute caustic soda solution. The base is liberated, filtered, washed with water and recrystallised from spirit.

 $\begin{array}{c} .N HC_B H_5 \\ 2CS(N HC_6 II_b)_2 + H Cl = CSN C_0 H_5 + C.N HC_6 H_5. HCl + H_9 S \\ :N C_9 H_5 \\ Theorem bandle e. Pheny Mustard Tripheny type and time Hydrochloride. \\ Oit. Hydrochloride. \end{array}$

Properties.-Colourless needles ; m. p. 143°.

Reaction.-Boil for a short time with moderately strong caustic soda solution. Aniline is formed.

 $C: NC_0H_5(NHC_0H_5)_2 + 2NaOH + 11_2O = 3C_0H_5NH_2 + Na_2O_3$

See Appendix, p. 281.

PREPARAT IN 62.

Diazobenzene Sulphate, $C_6H_5:N.SO_4H$

(criess, Annahm, 1866, 137, 76; Knoevenagel, Ber., 1895, 28, 2049.

15 grms. aniline.
(40 " (175 c.c.) absolute alcohol.⁴
30 " (16 c.c.) conc. sulphuric acid.
20 " amyl nitrite.

Mix the aniline and alcohol and add the concentrated sulpharic acid in a slow stream with constant shaking. The precipitate of aniline sulphate, which first appears, redissolves. Cool the mixture to 30° and keep at $30-35^{\circ}$ (thermometer in the liquid) and out of direct sunlight whilst the amyl nitrite is dropped in from a tap-funnel. Then cool in ice water and leave for half an hour. The diazobenzene sulphate separates as a colourless or pale green mass of needle-shaped crystals.³⁴ It is filtered at the pump and washed with a little alcohol. Although diazobenzene sulphate is much more stable than the

¹ Neither methylated spirit nor methyl alcohol can be substituted. COHEN'S ADV, P. O, C, M nitrate, it is undesirable to let the precipitate become quite dry. The various reactions described below are carried out with the slightly moist and well pressed precipitate.

 $\begin{array}{c} (C_{6}H_{5}NH_{2})_{2}H_{2}SO_{4}+2C_{5}H_{11}ONO+H_{2}SO_{4}=2C_{6}H_{5}N:N.SO_{4}H\\ +2C_{5}H_{14}OH+2H_{2}O. \end{array}$

Properties.—Colourless needles; soluble in water and methyl alcohol; slightly soluble in ethyl alcohol.

Reactions.—The following reactions are performed in testtules with about a gram of the substance.

I. Warm the substance with a few c.c. of ethyl alcohol. Vigorous effervescence occurs and the liquid turns red. When effervescence ceases, add water. An oil separates out on the surface consisting of benzene mixed with a little phenetol.

 $C_{6}H_{5}N_{2}SO_{4}H + C_{2}H_{6}O = C_{6}H_{6} + N_{2} + C_{2}H_{4}O + H_{2}SO_{4}$ $C_{6}H_{5}N_{2}SO_{4}H + C_{2}H_{6}O = C_{6}H_{5}OC_{2}H_{5} + N_{2} + H_{2}SO_{4}.$

2. Dissolve about a gram of the substance in a little water, cool in ice and make alkaliue with caustic soda. Make an alkaline solution of stannous hydrate by dissolving 3-4 grams of stannous chloride in twice its weight of water and adding strong caustic soda solution until the precipitate redissolves. Cool the diazo solution and add the alkaline stannous hydrate. Effervescence occurs, nitrogen is liberated and benzene separates on the surface of the liquid and can be detected by its smell.

 $C_6H_5N_2$. ONa + Sn(ONa)₂ + H₂O = $C_6H_6 + N_2 + Na_2SnO_3 + NaOII.$

3. Dissolve the substance in a few c.c. of cold water and add a solution of bromine in potassium bromide until no further turbidity is produced. A black oil collects at the bottom of the test-tube. Pour off the top layer as far as possible, and let the oil stand in cold water. It solidifies. This is the perbromicle of diazobenzene.

 $C_6H_5N_2SO_4H + KBr + Br_2 = C_6H_5NBrNBr_2 + KHSO_4$

Decant any liquid and warm the perbromide with a little alcohol. Nitrogen and bromine are given off and bromobenzene is formed.

 $C_6H_5NBrNBr_2 = C_6H_5Br + N_2 + Br_2.$

4. Dissolve the substance in a little cold water and add

potassium iodide solution. Effervescence occurs and a clark coloured liquid separates out. This is iodobenzene.

 $C_6 II_5 N_2 SO_4 H + KI = C_6 H_6 I + N_2 + KHSO_4.$

5. Dissolve the substance in water and warm gently. Effervescence occurs and a dark coloured oil separates, which has the smell of phenol. When effervescence ceases, cool and shake up with a little ether. Decant the ether into a dry test-tuhe. Evaporate the ether and test the residue for phenol, see p. 179.

 $C_6 H_5 N_2 SO_4 H + H_2 O = C_6 H_5 O H + H_2 SO_4 + N_2$

6. Dissolve the substance in cold water and add it to a solution of phenol in caustic soda, drop hy drop. An orange crystalline precipitate of hydroxyazobenzene is formed. Repeat, using β -naphthol in place of phenol, A scarlet precipitate is obtained.

 $\begin{array}{r} C_6H_5N_2SO_4H + C_6H_5ONa = C_6H_5N:N.C_6H_4ONa + Na_2SO_4 \\ + 2NaOH + 2H_2O. \end{array}$

7. Dissolve in cold water and add a few drops of aniline, and shake up. Diazoaninobenzene separates out as a yellow crystalline precipitate.

 $C_6H_5N_2SO_4H + C_6H_5NH_2 = C_6H_5N:N.NHC_6H_5 + H_2SO_4$

8. Ileat o 5 gran of the dry substance on an iron tray. It decomposes with slight explosion.

Any of the diazo-compound which remains over should be dissolved in water and poured away. See *Appendix*, p. 282,

PREPARATION 63.

Toluene from p-Toluidine, C₆H₅,CH₃,

Friedländer, Ber., 1889, 22, 587.

co grms, p-taluidine.

- 30 c.c. conc. hydrochloric acid (in 60 c.c. water).
- 7.5 " sadium nitrite (in powder).
- 15 " of canstic socla (in 50 c.c. water).
- 30 " stannous chloride (in 75 c.c. water).

The p-toluidine, which is placed in a beaker, is dissolved in the hydrochloric acid by warming and is then cooled under the

tap, so as to obtain small crystals of the hydrochloride. The beaker is placed in a freezing mixture and the contents cooled below 10°. The sodium nitrite is added in small portions at a time with stirring, the temperature being kept below 10°. The hydrochloride gradually dissolves in the form of the soluble diazonium salt. Towards the end of the operation a drop of the solution is occasionally tested with potassium iodide and starch paper when an excess of nitrite is indicated by a blue stain. The solution is poured very slowly into the solution of caustic soda previously cooled in ice, so that the temperature does not rise above 10°.

 $CH_3 C_6H_4N_2CI + 2NaOH = CH_3 C_6H_4N_2ONa + NaCI + H_2O.$

Meantime the stannous chloride solution is converted into soclium stannite by adding a 50 per cent. solution of caustic soda until the precipitate of the hydrate nearly redissolves (about 30 grams of caustic soda). The liquid is placed in a round flask (500 c.c.) attached to a condenser and cooled in i.e. The alkaline cliazo solution is poured through the top of the condenser in small quantities at a time. After each addition there is a vigorous effervescence and evolution of nitrogen, and a brown oil separates which consists of inpure toluene.

When the solution has all been added the toluene is distilled off in steam, separated from the water, and dehydrated over calcium chloride. It distils at 110°. Yield 5-6 grams. See *Appencia*:r, p. 284.

PREPARATION 64.

p-Cresol, C_6H_4 CH_3 I OH 4

Griess, Annalen, 1866, 137, 39; Ihle, J. prakt. Chem., 1876, 14, 451.

25 grins. p-toluidine.

25 " conc. sulphuric acid (in 750 c.c. water).

20 " sodium nitrite (in 40 c.c. water).

Mix the dilute sulphuric acid and toluidine in a large round flask $(1\frac{1}{2}$ htre) and cool to the ordinary temperature. The nitrite

solution is gradually added. The clear solution is then gently warmed on the water-bath until the evolution of nitrogen ceases. The solution, which has become very dark coloured, is distilled in steam until the distillate produces only a slight precipitate with bromine water (500 c.c.). A small quantity of tarry residue remains. The distillate is then extracted three times with small quantities (50 c.c.) of ether. The ethereal solution is dehydrated over anhydrous sodium sulphate, filtered, and the ether removed on the water-bath. The p-cresol is then distilled over the flame with a condenser tube, and collected at 195–200°. The distillate, which has a yellow colour, solidilies on cooling. Yield IO -15 grams.

$$\begin{array}{l} (CH_{2}, C_{p}H_{4}N11_{2})_{2} & 11_{2}SO_{4} + 2NaNO_{2} = 2CH_{3}, C_{6}H_{4}, OH \\ & + 2N_{2} + Na_{2}SO_{4} + 2H_{2}O. \end{array}$$

Properties.-- Colourless crystals ; m. p. 36° ; b. p. 202°.

Reactions.—Make a solution of *f*-cresol by shaking up a few drops with 5 c.c. of water. To one portion add a few drops of Ironnine water. A white precipitate of tetrahromocresol is formed. To another portion add a drop of ferric chloride. A blue colouration is produced. See *Appendix*, p. 284.

PREPARATION 65.

p-Chlorotoluene,
$$C_{1}H_{4} \leftarrow CH_{1}H_{4}$$

Sandmeyer, Rev., 1884, 17, 2651; Wynne, Trans. Chem. Soc., 1892, 61, 1072.

50 grms. p-toluidine.

- 120 c.e. conc. hydrochloric acid (in 80 c.e. water),
- 40 grms, sodimu nitrite (coarsely powdered).
- 30 " copper carbonate to be dissolved in 300 c.c. conc. hydrochloric acid

Dissolve the p-toluidine in the hydrochloric acid and then cool quickly in a beaker, and stir so as to obtain small crystals. Place the beaker in ice and salt and, whilst it is cooling, prepare a solution of cuprous chloride. Dissolve the copper carbonate in the hydrochloric acid, and boil with excess of copper turnings until a nearly colourless solution is obtained. The solution is decanted into a large round flask (2 litres)

which is loosely corked, and placed in ice. this Whilst solution is cooling to o° the diazotoluene chloride is prepared by adding the powdered sodium nitrite gradually to the ptoluidine hydrochloride and stirring. The temperature should not rise above 10°. When three-quarters of the nitrite has been added. test occasionally with potassium iodide-starch paper until a drop gives an immediate deep blue or dark brown colouration. Add this solution gradually in portions of about 20 c.c. at a time to the cold solution of the cuprous chloride, and shake up well A thick crystalline mass of orange coloured after each addition. needles, consisting probably of the diazo-copper salt separates, and, on standing, decomposes slowly, forming a dark-coloured liquid. After standing a short time, the liquid is distilled in steam. The distillate is shaken up with a little caustic soda to remove cresol, and the chlorotoluene, which sinks to the bottom, is separated. The liquid is further shaken out with a little chloroform, which is then added to the chlorotoluene, and the whole dehydrated with calcium chloride. The liquid is decanted, the chloroform distilled off and the residue collected at 115-165°. Yield, about 45 grams.

 $CH_{3}C_{6}H_{4}NH_{2}HCl+NaNO_{2}+HCl=CH_{3}C_{6}H_{4}N_{9}Cl+NaCl+2H_{2}O.$ $CH_{3}C_{6}H_{4}N_{9}Cl=CH_{3}C_{6}H_{4}Cl+N_{9}.$

Properties.-Colourless Iiquid ; b. p. 162°; m. p. 7'4

Reactions.—Chlorobenzoic Acid.—Boil 10 grams p-chlorotoluene with 20 grams permanganate dissolved in 500 c.c. of water in a brine or calcium chloride bath, with upright condenser, for a day. The bath should keep the contents of the flask boiling briskly whilst the permanganate is gradually added. The oily drops of chlorotoluene will gradually cease to drip from the condenser and the permanganate will be nearly decolourised.

The precipitated manganese dioxide is now dissolved as sulphate by passing in sulphur dioxide gas until the last trace of brown precipitate has disappeared. The colourless chlorobenzoic acid comes down in the acid solution on cooling, and is filtered, washed with water, and recrystallised from spirit; m. p. 236°. The yield is theoretical.

 $CH_3.C_6H_4Cl+O_3=COOH.C_6H_4Cl+H_2O.$ See Appendix, p. 284. PREPARATION 66.

p-Bromotoluene,
$$C_6H_4$$
 CH_3 I
Br 4

Sandineyer, Ber., 1884, 17, 2651 ; Gattermann, Ber., 1890, 23, 12(8.

50 grms. p-tolnidine.

(oo c.c. conc. hydrochloric acid (in 60 c.c. water).

- 35 grms. sodium nitrite (in powder).
- 90 , crystallised copper sulphate (in 300 c.c.water).
- 45 " patassium bromide (in 100 c.c. water).
- 150 c.c. hydrohromic acid (sp. gr. 1'49=47 per cent. HBr).

The p-tolnidine is diazotised as described in the previous experiment (Prep. 65) by forming the hydrochloride, cooling and gradually adding the sodium nitrite. The solution of the diazonium chloride is then noured into cuprous bromide dissolved in hydrobromic acid. The cuprous Iromide is prepared ly adding the patassium bromide solution to the copper sulphate solution and passing in sulphur dioxide until no more precipitate forms. The white cuprous hromide (about 35 grams) is filtered. washed, and well pressed on the funnel and introduced into a round flask (11 litre). It is dissolved in 150 c.c. hydrobromic acid and well cooled in ice. The diazonium chloride is now added slowly with constant shaking. A thick pasty mass separates and nitrogen is evolved. When the evolution of gas has slackened the flask is heated on the water-hath until effervescence ceases and the bromotolnene is then distilled in steam. The heavy yellow liquid is extracted with chloroform, shaken with caustic soda solution to remove traces of cresol, dehydrated over calcium chloride, and distilled. The distillate is collected at 180-190° On cooling, it solidilies to a pale yellow mass, m. p. 28°; b. p. 185°. Yield, 35 grams.

 CH_3 , $C_6H_4N_2Cl + CuBr = CH_3$, $C_6H_4Br + CuCl + N_2$.

Gattermann's Method.—According to this method the diazonium hromide is first prepared and then decomposed by finely divided metallic copper. The 50 grams p-toluidine is dissolved in 200 c.c. hydrohromic acid previously diluted with 100 c.c. water and diazotised in the usual way. To this solution

the copper powder is gradually added. It is prepared by dissolving 100 grams crystallised copper sulphate in 300 c.c. water and dusting in through a fine muslin bag 25 grams zinc dust with constant stirring. It is left until the blue colour of the copper salt has nearly disappeared. The precipitated powder is washed hy decantation two or three times with cold water and then with very dilute hydrochloric acid to remove metallic zinc and finally filtered and washed at the pump. The pasty mass is not allowed to dry, but is added at once in small quantities to the diazonium solution with constant stirring. After the evolution of nitrogen has ceased the bromotoluene is distilled in steam and purified as described above. See *Appendix*, p. 284.

PREPARATION 67.

p-Iodotoluene.

Griess, Annalen, 1866, 137, 76.

25 grms. p-toluidine.

- 50 " (27 c.c.) conc. sulpharic acid (in 250 c.c. water).
- 20 " sodium nitrite (in 40 c.c. water).
- 60 " potassium iodide (in 100 c.c. water).

Mix the dilute sulphuric acid and p-toluidine in a large beaker ($\frac{3}{4}$ litre) and cool to o° in a freezing mixture. Stir. whilst cooling, to produce small crystals of the sulphate. Add the solution of sodium nitrite slowly, and if the temperature rises above 10°, add a few lumps of ice. When three-quarters of the nitrite solution has been added, test occasionally with potassium iodide-starch paper until a blue or brown stain is produced. Now add the solution of potassium iodide gradually, and, after well stirring, leave the mixture at the ordinary temperature for an hour, and then warm cautionsly on the water-loath until effervescence ceases. The liquid is dark coloured, and a black oil settles to the bottom of the vessel, which when cold solidifies. The oil consists of iodotoluene, and the dark colour of the solution is due to free iodine, which may be removed by the addition of a gram or two of sodium bisulphite. The mixture is now distilled in steam, using a beaker as receiver. Care must be taken to prevent the condenser tube becoming blocked by the iodotoluene, which is solid at the ordinary temperature. This is

effected by running the water very slowly through the condenser so that the upper part remains warm. The iodotoluene solidifies in the receiver. It has a yellow tint, which may be removed by recrystallisation from spirit. Yield, 45-50 grams.

 CH_3 , $C_6H_4NH_2 + NaNO_2 + 2H_2SO_4 = CH_3$, $C_6H_4N_2$, $SO_4H + NaHSO_4 + H_aO_3$

$$CH_3 C_0 H_4 N_2 SO_4 H + KI = CH_3 C_0 H_4 I + N_2 + KHSO_4.$$

Properties.-Colourless plates ; m. p. 35°; b. p. 211-212°.

c. Tolyliodochloride.—Dissolve 10 grams iodotoluene in five times its weight of chloroform, cool in ice, and pass in dry chlorine until saturated. If a chlorine cylinder is not available, the chlorine is conveniently made by dropping concentrated hydrochloric acid from a tap-funnel on to powdered potassium hichromate or permanganate in a round flask, heated on the water-bath. The chlorine is dried through concentrated sulpharic acid. When chlorine is no longer alsorbed, the yellow needle-shaped crystals of the iodochloride are filtered, washed with a little chloroform, and dried on a porous plate.

 $CH_{2}C_{11}H_{4}I + Cl_{2} = CH_{2}C_{0}H_{4}ICl_{2}.$

2. Iodosotoluene.—Dissolve 2'5 grams caustic soda in 20 c.c. water, and grind with 5 grams of iodochloride in a mortar. I.cave overnight and then filter and wash with water. The colourless crystals of the iodoso-compound are dried on a porous plate.

 $Cll_{2}C_{6}H_{4}ICl_{2}+2NaOH = CH_{3}C_{6}H_{4}IO+2NaCl+H_{2}O.$ See Appendix, p. 285.

PREPARATION 68.

p-Tolyleyanide,
$$C_6 H_1 < CH_1 = I$$

Sandmeyer, Rev., 1884, 17, 2653.

20 grms. p-tohidine.

45 c.c. conc. hydrochloric acid (in 150 c.c. water).

c6 grms. sodium nitrite (in 40 c.c. water).

50 " copper sulphate (in 200 c.c. water).

55 " potassium cyanide (in 100 c.c. water).

The copper sulphate is dissolved in 200 c.c. water on the water-hath in a round flask (2 litres). Pure potassium cyanide

is gradually added to the warm solution.* The cuprous cyanicle dissolves in excess of the potassium cyanide and cyanogen gas is liberated. $2CuSO_4 + 4KCN = 2CuCN + 2K_0SO_4 + (CN)_2$. The solution is left, whilst the p-toluidine is diazotised. The base is dissolved in the dilute hydrochloric acid, cooled in ice, and well stirred. The mixture is kept cold whilst the sodium nitrite solution is gradually added, until it gives an immecliate colouration with potassium iodide-starch paper. The cliazosolution is then added in portions of about 10 c.c. at a time to the warm cuprous cyanide solution, with frequent shaking. A rapid effervescence occurs, nitrogen and some hydrocyanic acid being evolved. When, in the course of a bout fifteen minutes, the diazo-solution has been added, it is left on the water-bath until effervescence ceases $(\frac{1}{2} \text{ hour})$. The liquid turns a dark colour, and a black tarry deposit îs formed. The product is distilled in steam. This should be carried out in the fume cupboard, as not only is hydrocyanic acid liberated, but a small quantity of isocyanide, which is formed in the reaction, and produces an intolerable smell. The distillation is continued until no more yellow oil passes over. The tolyl cyanide solidifies in the receiver on cooling as a vellow crystalline mass, which is filtered, dried on a porous plate, and may be purified by distillation; but for the preparation of toluic acid this is unnecessary. Yield about 15 grams.

 $\begin{array}{l} CH_3 \cdot C_6H_4NH_2 \cdot HCl + NaNO_2 + HCl = CH_3 \cdot C_6H_4N_2Cl + \\ NaCl+2H_2O. \end{array}$

 $CH_3.CH_4N_2Cl+CuCN=CH_3.C_6H_4.CN+N_2+CuCl$ -

Properties. - Colourless crystals ; m. p. 29°; b. p. 218°,

Reaction.—p-Toluic Acid.—Boil up 10 grams tolylcyanide with a mixture of 30 c.c. conc. sulphuric acid and 20 c.c. water, in a round flask with upright condenser until colourless crystals of toluic acid appear in the condenser tube (about half an hour). On cooling, the acid crystallises out, and is separated by filtration, washed with water, and recrystallised from hot water; m. p. 170".

$$CH_3.C_6H_4.CN + 2H_2O + H_2SO_4 = CH_3.C_6H_4.CO.O H$$

+ NH₄.H.SO₄.

The yield is nearly theoretical.

170

Terephthalic A cid.—Dissolve 5 grans p-toluic acid in dilute caustic soda solution and hoil with reflux condenser, adding 12 grams of permanganate in 250 c.c. water gradually from a tap funnel inserted through the top of the condenser. When the red colour of the permanganate persists after continued boiling the solution is treated with sulphur dioxide (see p. 166), which dissolves the manganese dioxide and precipitates the terephthalic acid as a white anorphous powder. The latter is filtered, washed, and dried. It sublines without melting at 300° and is insoluble in water and alcohol. The yield is nearly theoretical.

 Cll_3 , C_6H_4 , $COONa + N_4OH + 2KMnO_4 =$ NaOOC, C_6H_4 , $COONa + 2KOH + MnO_2 + 2H_8O$.

PREPARATION 69.

Diazoaminobenzene, C_vH₅N:N.NH.C₆H₅.

Griess, Annalon, 1866, 137, 58 ; Staedel, Bauer, Ber., 1886, 19, 1952.

20 grins. aniline.

6 " conc. sulphuric acid.

600 " water.

7'4 " sodium nitrite.

The acid is poured into the water contained in a large beaker (1 litre) and the aniline then added. About half the aniline dissolves as sulphate. The liquid is warmed in the water-bath to 27° and the sodium nitrite, dissolved in a small quantity of water, is slowly added and the whole well stirred. The temperature is maintained at $27 - 30^\circ$ for a quarter of an hour. As soon as the sodium nitrite is added the liquid turns yellow and rapidly becomes turbid from the formation of diazoaminobenzene, which separates out in yellowish brown crystalline crusts. The solution is now allowed to stand at the ordinary temperature for half an hour, when nearly the whole of the diazoaminobenzene crystallises out. It is filtered, washed with cold water, pressed well on the filter, and dried on a porous plate or a pad of filter mper. It forms a brown sandy powder and may be purified by recrystallisation from benzene or alcohol. In crystallising, it is necessary to bring the substance into solution as quickly as possible. Boiling spirit (about three times the

weight of substance) should be added and the liquid heated for a moment until a clear solution is obtained and then allowed to cool. On prolonged boiling it decomposes. For the preparation of aminoazobenzene the dry powder is sufficiently pure. Yield, nearly theoretical.

 $\begin{array}{l} (C_{6}H_{5}NH_{9})_{9}H_{2}SO_{4}+2NaNO_{9}+2H_{2}SO_{4}=\\ 2C_{6}H_{5}N_{2}SO_{4}H+Na_{2}SO_{4}+4H_{2}O.\\ C_{6}H_{5}N_{9}SO_{4}H+C_{6}H_{5}NH_{9}=C_{6}H_{5}N:N.NHC_{6}H_{5}+H_{2}SO_{4}. \end{array}$

N.B.—The sulphuric acid, set free in the second phase of the reaction, acts upon the sodium nitrite, so that one solicitle only is required.

Properties.—Golden yellow plates (from alcohol) m. p. 98° ; insoluble in water; it explodes when heated above its melting point.

Reaction.—Dissolve a little of the substance in alcohol and add a drop or two of an alcoholic solution of silver nitrate. A red crystalline precipitate of $C_6H_5N:N.NAg.C_6H_5$ is deposited. See Appendix, p. 285.

PREPARATION 70.

Aminoazobenzene (Aniline yellow), C₆H₅N:NC₆H₄NH₂-

Mène, Jahresb., 1861, 496; Kekulé, Zeitsch. f. Ch., 1866, 2, 689; Staedel, Bauer, Ber., 1886, 19, 1953.

> 10 grms. diazoaminobenzene. 25 " aniline. 5 " aniline hydrochloride.

The finely powdered diazoaminobenzene, aniline hydrochloride (see p. 156), and aniline are mixed together and heated to 40° for an hour. The mixture forms a clear, deep red solution. After standing for 24 hours at the ordinary temperature, the diazoaminobenzene is converted into anninoazobenzene. A slight excess of moderately strong hydrochloric acid is adclecd, care being taken that no great evolution of heat occurs. On cooling, the aminoazobenzene separates out together with aniline hydrochloride. It is filtered and washed with cold, very dilute hydrochloric acid, when small violet crystals of aminoazobenzene hydrochloride remain on the filter. In order to obtain the free base, the hydrochloride is warmed with dilute ammonia The base, which has a brown colour, is filtered and dissolved in hot spirit, with the addition of a few drops of concentrated ammonia. Yield, about 8 grams.

 $\begin{array}{rl} C_6H_5N:N.NHC_6H_5 + H.C_6H_4NH_2.HCl = \\ C_6H_5N:N.C_6H_4.NH_2 + C_6H_5NH_2.HCl. \end{array}$

Properties .- Orange prisms ; m. p. 127°.

Reaction.—Make a solution of 4 grams stannous chloride in 10 c.c. conc. hydrochloric acid, add 2 grams aminoazobenzene, and boil for a few minutes. On cooling crystals of the hydrochlorides of aniline and p-phenylenediamine separate out. The liquid is filtered and washed with a little conc. hydrochloric acid to remove the tin salts. If the precipitate is dissolved in water and made alkaline with caustic soda, a mixture of liquid aniline and solid p-phenylenediamine is precipitated, from which the former may be removed by filtering, washing, and draining on a porous plate.

 $C_{6}H_{5}N:N.C_{6}H_{4}NH_{2} + 2SnCl_{2} + 4HCl = C_{6}H_{5}NH_{2} + H_{2}N.C_{6}H_{4}NH_{2} + 2SnCl_{4}.$

p-Phenylenediamine, when warmed with dilute sulphuric acid and potassium bichromate or lead peroxide, gives the odour of quinone (p. 192). After warming and cooling, extract with ether. The ethereal solution has a yellow colour. Decant the ether extract on to a watch-glass and leave it to evaporate in the air. A deposit of microscopic yellow crystals remains. See Appendix, p. 286.

PREPARATION 71.

Phenylhydrazine, C₆H₅NH.NH₂

E. Fischer, Annalen, 1878, 190, 167; Meyer, Lecco, Ber., 1883, 16, 2976; Meyer and Jacobson, Lehrbuch, 2, 305.

20 grms. aniline.
200 ,, (170 c.c.) conc. hydrochloric acid.
20 ,, sodium nitrite (in 100 c.c. water).
120 ,, crystallised stannous chloride (in 100 c.c. conc. hydrochloric acid).

The aniline is dissolved in the concentrated hydrochloric acid and cooled to o° in a freezing mixture. The solution of

sodium nitrite is gradually added, the temperature being kept helow 10°, until a drop of the mixture, diluted with water, turns potassium iodide-starch paper blue. To the mixture, still cooled in ice, 120 grams stannous chloride, dissolved in about an equal weight of conc. hydrochloric acid, is added. A thick white crystalline precipitate of phenylhydrazine hydrochloride separates. It is allowed to stand for half an hour and filtered at the pump; it is then separated as far as possible from the mother liquor, and transferred to a flask. The free base is obtained by decomposing the hydrochloride with caustic soda. An excess of caustic soda is added, and the mixture well shaken. The free base, which separates as a reddish coloured oil, is extracted with ether, and the ethereal solution dehydrated over solid potassium carbonate. The ether is then removed on the waterbath, and the residual oil either used without further purification or distilled in vacuo. Yield, 15-20 grams.

$$C_{6}H_{5}NH_{2}HCl + NaNO_{2} + HCl = C_{6}H_{5}N_{2}Cl + NaCl + 2H_{0}O.$$

 $C_6H_5N_9$.Cl+2SnCl₂+4HCl $\leq C_6H_5$ NH.NH₂HCl+2SnCl₄

Properties.—Nearly colourless oil when freshly distilled ; b. p. 241—242°; m. p. 17'5°; sp. gr.1'097 at 23°.

Reactions.—1. Add a few drops of phenylhydrazine to 2 c.c. of water, then a drop or two of copper sulphate solution and excess of caustic soda. Cuprous oxide is precipitated with effervescence and benzene separates, $C_6H_6NH.NH_2+2CuO = C_6H_6+N_2+Cu_2O+H_2O$. The same reaction takes place if the phenylhydrazine is dissolved in dilute acetic acid and copper sulphate solution added and warmed.

2. Add 2 grams of phenylhydrazine to 4 c.c. water in a boiling tube, warm until dissolved, and then add about 3 c.c. of a warm saturated solution of cupric hydrate dissolved in conc. ammonia. Nitrogen is evolved and cuprous hydroxide dissolves. Add a 10 per cent. caustic potash solution until there is a slight permanent precipitate of cuprous hydroxide and heat the liquid in the water-bath. A copper mirror is deposited on the surface of the glass (Chattaway).

3. Add to a few drops of phenylhydrazine an equal quantity of glacial acetic acid, dilute with a little water, and acld a drop of benzaldehyde. In a short time the phenylhydrazone of benzaldehyde will crystallise out.

4. Phenylmethylpyrazolone. — Mix together 10 grams dry phenylhydrazine hydrochloride and 9 grams acetoacetic ester in a flask (200 c.c.), add 3 or 4 drops conc. hydrochloric acid and warm for 10—15 minutes. A clear reddish solution is obtained, which is poured into water and carefully neutralised with caustic soda. The precipitated oil solidifies almost immediately and can be recrystallised from alcohol; m. p. 127°. Yield 8 grams.

See also the Reactions on pp. 70, and 135, and Appendix, p. 287.

PREPARATION 72.
Sulphanilic Acid,
$$C_6H_4$$

SO₃H 4

Gerhardt, Annalen, 1846, 60, 312; Buckton, Hofmann, Annalen, 1856, 100, 163.

> 25 grms. aniline. 80 " conc. sulphuric acid.

The aniline and sulphuric acid are cautiously mixed in a round flask (250 c.c.) and heated to $180-190^{\circ}$ in an oil or metal bath for four to five hours until a sample dissolved in water remains clear on the addition of caustic soda in excess and no aniline separates. The product is poured into cold water, which precipitates the sulphanilic acid as a grey crystalline mass. It is filtered, washed with a little cold water, recrystallised from hot water with the addition of a little animal charcoal, and dried in the air. Yield, 25-30 grams.

 $C_6H_5NH_2 + H_2SO_4 = NH_2C_6H_4SO_3H + H_2O.$

Properties.—Colourless rhombic plates, containing 2 mols. of water of crystallisation, which they lose slowly in the air, and the crystals fall to powder. See *Appendix*, p. 289.

PREPARATION 73.

Methyl Orange (Helianthin), $SO_3Na.C_6H_4N:N.C_6H_4N(CH_3)_2$

10 grms. sulphanilic acid.

- 2.5 " anhydrous sodium carbonate (in 100 c.c. water).
- 3.5 " sodium nitrite (in 20 c.c. water).
- 6 " conc. hydrochloric acid (in 10 c.c. water).
- 6 " dimethylaniline (in 6 c.c. conc. HCl and 20 c.c. water),

The sulphanilic acid is dissolved in the sodium carbonate $(\frac{1}{2} \text{ mol.})$ solution and the sodium nitrite (I mol.) solution added. The mixture is cooled in ice, and the solution of hydrochloric acid (I mol.) gradually added. The solution of dimethylaniliue (I mol.) is now poured in, and the liquid made alkaline with caustic soda. The separation of methyl orange at once begrins, and is assisted by the addition of a little common salt (20 gramis). The precipitate is filtered at the pump, and crystallised from hot water. Yield, nearly theoretical.

$$\begin{split} \text{SO}_3\text{Na}.\text{C}_6\text{H}_4\text{NH}_2 + \text{Na}\text{NO}_2 + 2\text{HCl} &= \text{SO}_3\text{Na}.\text{C}_6\text{H}_4\text{N}_2.\text{Cl} + \\ & \text{Na}\text{Cl} + 2\text{H}_2\text{O}. \end{split}$$

 $\begin{aligned} &\text{SO}_3\text{Na.C}_6\text{H}_4\text{N}_2\text{.Cl} + \text{C}_6\text{H}_3\text{N}(\text{CH}_3)_2\text{HCl} = \\ &\text{SO}_3\text{H.C}_6\text{H}_4\text{N}_2\text{.C}_6\text{H}_4\text{N}(\text{CH}_3)_2 + \text{NaCl} + \text{HCl.} \\ &\text{SO}_3\text{H.C}_6\text{H}_4\text{N}:\text{N.C}_6\text{H}_4\text{N}(\text{CH}_3)_2 + \text{NaOH} = \end{aligned}$

 $SO_3Na.C_6H_4N:N.C_6H_4N(CH_3)_2 + H_2O.$

Properties.—Methyl orange is the sodium salt of the sulphonic acid, and dissolves in water with a yellow colour. The free acid is red, and its action as an indicator depends upon this change on the addition of mineral acid.

Reaction.—Methyl orange is decomposed, like the majority of azo-compounds, by stannous chloride in hydrochloric acid into two molecules, produced by the addition of hydrogen to the double-linked nitrogen atoms (see p. 173).

 $HSO_3.C_6H_4N:N.C_5H_4N(CH_3)_2 + 2SnCl_2 + 4HCl = HSO_3.C_6H_4NH_2 + H_2NC_6H_4N(CH_3)_2 + 2SnCl_4.$

Make a solution of 4 grams stannous chloride in 10 c.c. conc. hydrochloric acid, add 1 gram of methyl orange dissolved in a few drops of hot water, and boil for a few minutes until the red colour disappears. On cooling a crystalline precipitate consisting of sulphanilic acid and dimethyl p-phenylenediamine is deposited. In order to separate the base, dilute with water, add caustic soda solution until the precipitate of stannous hydrate redissolves, shake out the cold solution with ether, and dehydrate over potassium carbonate. On distilling off the ether, the dimethyl p-phenylenediamine remains as a crystalline solid; m. p. 41°. On warning with dilute sulphuric acid and lead peroxide the odour of quinone is readily perceived (see p. 192). It also gives the 'methylene blue' reaction, like nitrosodimethylaniline (see p. 158). See Appendix, p. 289.

PREPARATION 74.

Potassium Benzenesulphonate, C_6H_4 , $SO_3K + \frac{1}{2}H_6O$

Mitscherlich, Pogg. Ann., 1834, 31, 283 and 364; Michael, Adair, Ber., 1877, 10, 585.

60 c.c. benzene. 60 " conc. sulphuric acid.

The benzene and sulphuric acid are heated together on a sand-bath in a round flask $(\frac{1}{2}$ litre) with upright condenser. The mixture is kept at a gentle boil with frequent shaking (an apparatus like that shown in Fig. 78, p. 147, with mechanical stirrer is preferable) until the top layer of benzene has been nearly absorbed by the sulphuric acid (six to eight hours).⁴ On cooling, the dark-coloured liquid is poured into cold water (1 litre) contained in a large basin, boiled up and neutralised with powdered chalk or thick milk of lime. The mass is filtered hot through a porcelain funnel or cloth from the precipitate of calcium sulphate, washed with hot water and somewhat concentrated. The solution, which contains the calcium salt of benzene sulphonic acid, is treated with just sufficient potassium carbonate solution to precipitate the calcium as carbonate and convert the sulphonic acid into the potassium

COHEN'S ADV. P. O. C.

salt. This is ascertained by filtering small samples and testing the filtrate with potassium carbonate. The liquid is again filtered through cloth or through a porcelain funnel and concentrated first over a ring burner, and finally on the water-bath, until a sample crystallises on cooling. The potassium salt is drained at the pump and dried on porous plate. Yield, about 80 grams.

$$C_{6}H_{6} + H_{2}SO_{4} = C_{6}H_{3}SO_{3}H + H_{2}O.$$

$$2C_{6}H_{3}SO_{3}H + CaCO_{3} = (C_{6}H_{3}SO_{3})_{2}Ca + CO_{2} + H_{2}O.$$

$$(C_{6}H_{3}SO_{3})_{2}Ca + K_{2}CO_{3} = 2C_{6}H_{3}SO_{3}K + CaCO_{3}.$$

Properties.—Colourless pearly plates, which slowly effloresce in the air and which melt above 300° with slight decomposition; very soluble in water. See *Appendix*, p. 292.

PREPARATION 75.

Benzenesulphonic Chloride, C₆H₃SO₂Cl

Gerhardt, Chiozza, Annalcn, 1853, 87, 299.

15 grms. potassium benzene sulphonate.

25 " phosphorous pentachloride.

The potassium benzenesulphonate is carefully dried on the water-bath, powdered, and mixed with the phosphorus pentachloride in a flask.* A vigorous reaction sets in. When it has abated, the flask is heated on the water-bath for one hour,* and the mass occasionally stirred with a glass rod. The product is poured into a flask containing 200 c.c. cold water and allowed to stand an hour. The sulphonic chloride, which separates as an oil, is then extracted with ether, dehydrated over calcium chloride, decanted, and the ether removed on the water-bath. Yield, 10 grams of a light brown oil.

 $C_6H_5SO_3K + PCl_5 = C_6H_5SO_5CI + POCl_3 + KCl_5$

Propreties.—Colourless oil when pure; b. p. 246—247° with decomposition; m. p. 14"; distils undecomposed in tucuo.

Reaction.—1. Griad up in a mortar 1 c.c. of sulphonic chloride with 5 grams powdered ammonium carbonate, and leave on the water-bath until the smell of the sulphonic chloride has gone. Add water, filter, and wash, and crystallise the residue of benzene sulphonamide from spirit, $C_6H_5SO_2Cl + 2NH_4HCO_3 = C_6H_5SO_2NH_2 + 2H_2O + 2CO_2 + NH_4Cl$.

2. Add I c.c. of the sulphonic chloride to 2 c.c. aniline, stir up well, add water, and acidify with a few drops of concentrated HCl (methyl violet paper). Filter, wash, and crystallise the benzenesulphonanilide from spirit, $C_6H_3SO_2Cl+NH_2C_6H_5 = C_6H_5SO_2NHC_6H_5+HCl$.

3. Add 2 c.c. absolute alcohol to 1 c.c. sulphonic chloride and excess of caustic soda until alkaline; warm gently for five minutes and add more caustic soda if necessary. Cool, and extract with ether. The residual liquid consists of benzene ethyl sulphonate, $C_6H_6SO_9Cl + HOC_9H_6 = C_6H_5SO_9CO_8H_6 + HCl$.

4. Repeat 3, using phenol in place of alcohol. See Appendix, p. 293.

PREPARATION 76,

Phenol (Carbolic acid, Hydroxybenzene), C₆H₃.OH

Kekulé, Wurtz, Dusart, Zeitschr. f. Ch. N. F., 1867, 3, 299-301; Degener, J. prakt. Chim. 1878, (2), 17, 394.

20 grms. potassium benzenesulphonate. 35 " caustic potash.

The caustic potash is dissolved in the smallest quantity of water (5 c.c.) by heating in a silver or nickel basin or crucible, and the powdered potassium benzenesulphonate added. The temperature of the melt, which during the process is kept constantly stirred, must not exceed 250°. It is convenient to use the thermometer as stirrer, the bulb and part of the stem being encased in a glass tube closed at one end. When the requisite temperature has heen reached, a small flame is sufficient to maintain it. The mass is first thick and pasty, but soon becomes semi-fluid and remains in this condition, gradually changing in colour from yellow to brown. Towards the end of the operation (one hour) it regains somewhat its original consistency. On cooling, the melt is dissolved in a little water and the alkaline reddish-brown liquid (potassium phenate and excess of alkali) acidified with concentrated hydrochloric acid in the cold. Phenol separates out as a light yellow oil, which is extracted three times with ether. The ethereal solution dehydrated over anhydrous sodium sulphate is distilled, first on the water-bath until the ether is removed, and then over the flame. The portion boiling at $175-185^{\circ}$ is nearly pure phenol. It distils as a colourless liquid and solidifies at once on cooling. Yield, 6-7 grams.

 $C_6H_5SO_3K + KOH = C_6H_5OK + KHSO_3.$ $C_6H_5OK + HCl = C_6H_5OH + KCl.$

Properties.—Colourless needles, with a characteristic smell; m. p. $42-43^{\circ}$; b. p. 182° ; easily soluble in alcohol and e ther; and in about 15 parts of water at the ordinary temperature; produces blisters on the skin.

Reactions.—I. Make a solution of phenol in water, and to one portion add a drop of ferric chloride. A violet colouration is produced.

2. Add to another portion a drop of bromine water. A white crystalline precipitate of tribromophenol is formed.

3. To a third portion add an equal volume of dilute an moniaand a few drops of sodium hypochlorite and warm gently. A copper-sulphate-blue colour is produced.

4. Add a small fragment of solid sodium nitrite to 5 c.c. concentrated sulphmic acid and warm very gently until dissolve (I. On adding about 0.5 gram of phenol, a brown solution is obtained, which rapidly changes to deep blue. If the blue solution is poured into water, a cherry red colouration is produced, which changes to blue on the addition of an alkali (Liebérmann's 'nitroso' reaction, see p. 159).

5. Mix I gram of phenol with I c.c. of dimethyl sulphate ¹ and add 4 c.c. of a Io per cent. solution of caustic socla. Warm and shake. The odour of phenol is replaced by that of anisole, which can be extracted from the liquid by ether (Ullmann's reaction). See *Appendix*, p. 294.

 $C_6H_5ONa + (CH_3)_2SO_4 = C_6H_5OCH_3 + CH_3NaSO_4$

¹ The vapour of dimethyl sulphate is very poisonous, and care should be taken not to breathe it.

PREPARATION 77.

Anisole (Methyl phenate, Phenyl methyl ether), C_6H_6 .O.CH₃

Cahours, Annalen, 1851, 78, 226.

5 grms. sodium. 100 c.c. methyl alcohol. 20 grms. phenol. 40 " niethyl iodide.

The methyl alcohol is poured into a round flask (250 c.c.) connected with an upright condenser. The sodium, cut into small pieces, is then added, the flask being detached from the condenser for a moment and replaced. When the sodium has dissolved, the phenol and methyl iodide are added. The mixture is heated on the water-bath until the solution has no longer an alkaline reaction (two to three hours). As much as possible of the methyl alcohol is distilled off on the water-bath and water added to the amber-coloured residue. A colourless oil separates out, which is extracted with ether. The ethereal solution is dehydrated over calcium chloride and distilled, first on the water-bath until the ether has been driven off, and then over the flame. Almost the whole of the residue distils at 150--155². Yield, nearly theoretical.

 $C_6H_5OH + CH_3ONa = C_6H_5ONa + CH_3OH.$ $C_6H_5ONa + CH_3I = C_6H_5OCH_3 + NaI,$

Properties.—Colourless liquid, possessing an agreeable smell; b. p. 154°; sp. gr. 0.991 at 15°. See *Appendix*, p. 294.

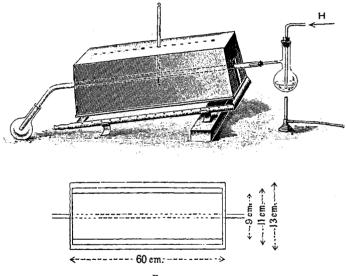
PREPARATION 78.

Hexahydrophenol (Cyclohexanol), C₆H₁₁.OH

Sabatier and Senderens, Compt. rend., 1901, 132, 210.

50 grms, phenol.

The phenol is reduced with hydrogen in presence of finely divided metallic nickel; which acts as a catalyst. The apparatus is shown in Fig. 79. It consists of an oblong Lothar-Meyer air-bath about 60 cms. (24 ins.) long and 15 cms. (6 ins.) wide. It is heated on each side by a series of small gas jets made by perforating an iron pipe which runs below the air-bath. The hot air passes up the space between the outside metal casing and an inner rectangular metal box, and then down and into the interior of the air-bath through a number of cound holes at the bottom of a central



F1c. 79.

rectangular chamber, and finally escapes through a series of holes in top of the outer cover. The air-bath is perforated at both ends so as to admit a piece of wide glass tubing. This tubing $(1^{-5}-2 \text{ cms. diam.})$ is of such a length that it projects about $2-3 \text{ cms. at one end and } 5-6 \text{ cms. at the other, the latter being bent and connected to a receiver. The shorter end is attached by a cork to a small distilling flask through which a current of dry hydrogen is passed from a Kipp by a delivery tube, which reaches to the bottom of the flask.$

Small pieces of pumice impregnated with a paste of nickel oxide (NiO) and water is dried on the water-hath and packed into the wide tube, which is then loosely plugged at each end with asbestos. The phenol is melted and poured into the distilling flask, The air-bath is slightly tilted so that any liquid which may collect in the tube can run down into the receiver. The process is conducted as follows: the delivery tube from the Kipp is first raised above the surface of the phenol and a slow current of pure dry hydrogen passed through the apparatus, the temperature of which is maintained at 300° for 20 minutes. The nickel oxide is thereby reduced and changes from black to pale yellow, After reduction, the temperature is lowered to 160-670° and kent at this point. The phenol in the tlask is now melted and heated just below its hoiling-point, whilst a fairly rapid current of hydrogen is passed through the delivery tube, which is thrust well into the liquid. The hexahydrophenol slowly distils and condenses in the receiver. Care must be taken that the phenal does not condense in the tabe, but that only the vapour passes over. When sufficient liquid has collected, it is shaken with caustic soda solution, extracted with other, dehydrated over potassium carbonate and distilled.

$$C_6 H_5 O H + 6 H = C_8 H_{11} O H.$$

Properties— Colourless liquid ; b. p. 170[°] : pleasant aromatic smell distinct from phenol ; insoluble in water and solutions of caustic alkalis. See *Appendix*, p. 295.

DREPARATION 79,
o- and **p-Nitrophenol**,
$$C_{B}II_{4}$$

NO₂ 2 4

Hofmann, Annalen, 1857, 103, 347; Fritsche, Annalen, 1859, 110, 150; Kekulé, Lehrbuch d. org. chem., 3, 40.

40 gruns, phenol. 70 " (50 c.c.) conc. nitric acid (in 170 c.c. w:uer).

The phend, melted in a basin on the water-bath, is slowly added in small quantities to the nitric acid and water contained

in a large round flask (1 litre), and the contents of the flask well shaken. On the addition of the phenol, the liquid immediately changes to a deep brown or black colour, and a heavy dark-brown oil separates out. When the phenol has been added the mixture is allowed to stand for 12 hours. The oil has by that time collected at the bottom of the vessel, and may be freed from acid by repeatedly decanting and pouring in fresh water (three or four times). The contents of the flask consist of nearly equal quantities of para- and ortho-nitrophenol mixed with resinous products. In order to separate the two isomers, the product is distilled in a current of steam (see Fig. 68, p. 107) until the distillate is almost colourless. The orthocompound distils in the form of a yellow oil, which may solidify in the condenser, in which event the water is temporarily run out of the condenser. The solid in the receiver is separated by filtration and dissolved in spirit at 40°, to which water is then added, drop by drop, until a turbidity is produced. Yield, 15 grams. The solid residue contains the para-compound mixed with black, resinous substances, from which it is separated by repeatedly extracting with boiling water. The united portions of the aqueous extract are boiled with animal charcoal for half an hour in a large basin, and filtered through a fluted filter moistened with water. The filtrate is made alkaline with caustic soda solution, and concentrated to a small hulk (100 c.c.). If tarry matter separates, it must be filtered through a wet filter. To obtain the free para-compound, the concentrated aqueous solution of the sodium salt is couled, and the separated sodium salt filtered. The crystals are dissolved and acidilied with concentrated hydrochloric acid, and the nitrophenol, which separates, is filtered and recrystallised from hot water. Yield, to grams.

 $C_6H_5OH + HONO_2 = OHC_6H_4NO_2 + H_2O.$

Properties.—o-*Nitrophenol*, sulphur-yellow needles, possessing a peculiar smell ; m. p. 45° ; b. p. 214° ; distillable with steam; soluble in alcohol, ether, and hot water; less soluble in cold water.

p-Nitrophenol, colourless needles; m. p. 114° ; easily soluble in alcohol and hot water; slightly soluble in cold water. See Appendix, p. 295. PREPARATION 80.

Pieric Acid (Trinitrophenol), $C_{11}H_2(OH) \stackrel{NO_2}{\underset{NO_2}{\leftarrow}} \frac{2}{4}$

Woulfe, (77(; Schmidt, Glutz, Ber., 1869, 2, 52,

25 grms. nhenol.

25 " conc. sulphuric acid.

100 " (70 c.c.) conc. nitric acid, sp. gr. 1.4.

25 " (20 c.c.) finning nitric acid, sp. gr. 1.5.

The phenol and concentrated sulphunic acid are heated together in a porcelain basin for a few minutes, until a clear solution of phenol subphonic acid is obtained. It is diluted with half its volume of water, well cooled, and then slowIvadded, in small quantities at a time, from a tap-funnel, to the nitric acid contained in a llask (c litre), and well shaken.* The liquid assumes a deep red colour, a considerable rise of tenmerature occurs, and red fumes are evolved. When the phenol sulphonic acid has been added, the flask is placed on the water bath and heated, with the addition of 25 grams funing nitric acid, for 1-2 hours.* On cooling, picric acid separates out as a yellow, crystalline mass. It is diluted with water. filtered at the jump, and washed free from the mother liquor with cold water. It is then purified by recrystallisation from a large quantity of hot water acidified with a few drops of sulphuric acid. Vield, about 30 grams.

 $C_{g}\Pi_{2}(O11) + \Pi_{2}SO_{4} = C_{g}H_{4}(OH).SO_{3}H + H_{2}O.$ $C_{g}\Pi_{4}(O11)SO_{3}\Pi + 3HONO_{2} = C_{g}\Pi_{2}(OH)(NO_{2})_{4} + 3H_{2}O + H_{2}SO_{4}.$

Properties.—Yellow, prismatic crystals ; m. p. (22'5°; sublimes on gently heating ; explodes on detonation ; easily soluble in alcohol and ether ; with difficulty in cold, more readily in hot water ; the solution has a bitter taste.

Reactions. -1. To an aqueous solution of pieric acid add a little potassium cyanide solution, and warm. A brown crystalline precipitate of isoparparic acid separates.

2. Add picric acid and a few drops of caustic soda to a dilute solution of grape sugar, and warm. The liquid turns deep brown.

3. Dissolve naphthalene in a little spirit, and add an equal quantity of a solution of picric acid in spirit. On cooling, yellow needles of naphthalene picrate separate, $C_{10}H_8$, $C_6H_2OH(NO_2)_3$. Benzene forms colourless crystals. anthracene, scarlet needles, having a similar composition. See Appendix, p. 295.

PREPARATION 81.

Phenolphthalein, $C \begin{pmatrix} (C_6H_4OH)_2 \\ C_6H_4CO.O \end{pmatrix}$

Baeyer, Ber., 1876, 9, 1230, and Annalen, 1880, 202, 68. 10 grms, phthalic anhydride.

20 " phenol.

" conc. sulphuric acid. 8

The phthalic anhydride, phenol, and concentrated sulphuric acid are heated together to 115-120° in the oil-bath 8-9 hours. The mass becomes semi-fluid and of a dark red colour. It is poured, whilst hot, into a basin of water (500 c.c.) and boilecl until the smell of phenol has disappeared, the water being renewed as it evaporates. The undissolved yellow granular precipitate on cooling, is separated from the liquid by filmation, and washed with water. It is then dissolved in dilute caustic soda solution, filtered from the undissolved residue, and the filtrate acidified with acetic acid and a few drops of hydrochloric acid. The phthalein separates out, after standing for some hours, as a light yellow, sandy powder, which is filtered and dried. It is purified by dissolving in absolute alcohol with the addition of animal charcoal (I part phenolphthalein, 6 parts alcohol, and $\frac{1}{2}$ part charcoal) and boiling the solution on the water-bath for an hour. The mass is filtered hot, washed with 2 parts boiling alcohol, and the filtrate evaporated down to two-thirds its bulk on the water-bath. On adding 8 times the quantity of cold water to the cooled solution, the latter becomes turbid. The liquid is well stirred, and, after standing a few seconds, filtered through cloth from the resinous oil which separates. On heating the filtrate on the water-bath to expel

excess of alcohol, phenolphthalein crystallises out in the form of a white powder. Yield, 5 grams.

$$2C_{6}II_{5}(OII) + C_{6}II_{4} \begin{pmatrix} CO \\ CO \end{pmatrix} O - C_{6}II_{4} \begin{pmatrix} C(C_{6}II_{4}OH)_{2} \\ >O \\ CO \end{pmatrix} + II_{2}O.$$

Properties.—White, granular, crystalline powder; m. p. 250–253°; very slightly soluble in water, readily soluble in hot alcohol; soluble in alkalis with a crimson colour. See *Appendix*, p. 296.

PREPARATION 82.

Fluorescein and Eosin,

$_{\rm C_{c}II_{3}OII}$	∠C ₆ 11Br ₂ OH
C	c' > 0
$C_{\rm C_6H_3OH}$	$\begin{array}{c} C \\ C_{\mu} \Pi Br_{\nu} O H \\ C_{\eta} \Pi_{4} C O O \end{array}$

Baeyer, Annalon, 1876, 183, 3.

to grus. phthalic anhydride.

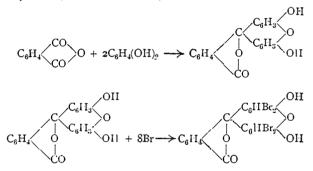
15 " resorcinal.

7 " zinc chloride (fused and powdered).

The phthalic anhydride and resorcinol are ground together and heated in a deep tin dish or cylinder to 180°. To the fused mass the zine chloride is added with continual stirring in the course of ten minutes. The temperature is now raised to 210° and the heating continued until the mass is quite hard (about 2 hours). On cooling, the melt is chipped ont, pulverised, and boiled for ten minutes with 150 c.c. water and 10 c.c. cone, hydrochloric acid. The throrescein is filtered off, washed, and boiled with a small quantity of absolute alcohol to dissolve impurities. The residue is then dried on the water-hath. Yield 20 grams.

Eosin, --Fifteen grams of the fluorescein are mixed in a flask with 80 c.c. spirit and 11 c.c. bromine are dropped in from a burette in the course of quarter of an hour. Theat is developed and the fluorescein gradually dissolves until, when half the bromine has been added, a clear solution is obtained. Further addition of bromine precipitates the tetrabromo-compound (eosin). After standing two hours the precipitate is filtered, washed with spirit, and dried at 110° to expel alcohol of crystallisation. Yield 30 grams.

In order to obtain the sodium compound, 6 grams of the product are ground in a mortar with 1 gram of sodium carbonate, placed in a beaker, and moistened with alcohol. Five c.c. of water are added and the mixture boiled until the evolution of carbon dioxide ceases. To the sodium salt 25 c.c. spirit are added and the mixture boiled and filtered. On standing for a day or two, the sodium salt crystallises in brown needles.



See Appendix, p. 296.

PREPARATION 83. Salicylaldehyde (o-Hydroxybenzaldehyde) p-Hydroxybenzaldehyde,

Reimer, Tiemann, Ber., 1876, 9, 824.

 $\begin{array}{cccc} C_{6}H_{4} & \begin{array}{ccc} OH & I & I \\ CO.H & 2 & 4 \end{array} \\ \begin{array}{cccc} \text{50 grms. } \mu \text{henol.} \\ \text{100} & , & \text{caustic soda.} \\ \text{160} & , & \text{water.} \\ \text{75} & , & \text{chloroform.} \end{array}$

The phenol, caustic soda and water are mixed together in a round flask (I litre) attached to an upright condenser and heated to $50-60^{\circ}$. The chloroform is then added gradually

through the top of the condenser and, after each addition, the flask is well shaken. A gentle reaction sets in, and the temperature rises. At the same time the surface of the brownish vellow solution takes a violet tint, which rapidly fades, the liquid finally assuming a deep red colour. When all the chloroform has been added, the contents of the flask are boiled for half an hour. A yellow semi-solid mass senarates out of the solution. The mattacked chloroform is now distilled off on the waterbath, the liquid diluted with water and strongly acidified with dilute hydrochloric or sulphinic acid. A thick red oil separates out on the surface and is subjected to distillation in steam. An oil, having a faintly yellow colour, distils over with the water, andsettles to the hottom of the receiver. When drops of oil cease to condense, the distillation is stopped. The distillate, which contains salicylaldehyde and phenol, is extracted with ether, and the ethercal solution well shaken with a saturated solution of sodium bisulphite (see Reaction 2, p. 67). The bisulphite compound of salicylaldelight separates out in colourless needles, which are filtered, washed free from traces of phenol with alcohol and then decomposed by heating with dilute sulpharic acid. The aldebyde which separates is taken up with ether, dehydrated over calcium chloride, the ether driven off and the aldehyde distilled. Yield, co grams. In the distilling flask from which the salicylaldehyde has in the first instance been removed with steam, there remains a brownish liquid and a dark red substance, which sinks to the bottom of the vessel, and forms a brittle resin on cooling. The aqueons purtion is filtered hot through a moistened filter, which retains the resin, and the filtrate, containing p-hydroxybenzaldehyde, is extracted when cold with other. On distilling off the solvent, the aldehyde remains in the form of a yellow mass of stellar-shaped needles, which may be purified by crystallisation from hot water. Vield, about 2 grams.

 $C_{g}II_{g}ONa + 3NaOII + CIICI_{a} = C_{g}II_{4} \langle CO, If + 3NaCI + 2II_{2}O. \rangle$

Properties.--Salicylald/hyde. Colourless fragrant oil, b. p. 1965⁵; sp. gr. 1¹173 at 13⁵⁹; solidifies at 20[°], forming large crystals. Volatile in steam; soluble in water; miscible in all proportions with alcohol and ether.

Reaction.—Add a drop of ferric chloride to the aqueous solution of the aldehyde. A deep violet colouration is produced *p*-Hydroxybenzuldehyde.—Colourless needles, m. p. 115—116°; scarcely soluble in cold water, readily in hot water, alcohol and

ether. Non-volatile in steam. The bisulphite of soclium compound dissolves readily in water.

Reaction.—The same as above; but the colouration is Iess intense. See Appendix, p. 297.

PREPARATION 84.

Salicylic Acid (o-Hydroxybenzoic Acid), C_6H_4 OH

Kolbe, J. prakt. Chem., 1874, (2), 10, 95.

10 grms. caustic soda. 23 " phenol.

This preparation should be commenced first thing in the morning. Dissolve the caustic soda in about 10 c.c. of water in a small porcelain basin and add the phenol. Heat the basin on wire-gauze over a very small flame, and, whilst holding it firmly with a small clamp (tongs are too insecure), keep constantly stirring with a glass rod. After a short time the mass becomes stiff and balls together. The basin should now be removed from the gauze, and the mass stirred and broken up as it cools. When still warm, it is sufficiently hard to powder in a mortar. It is quickly powdered and transferred to a small retort (200 c.c.)heated in an oil or paraffin hath to 130-140°, and dried by passing over it a fairly rapid current of dry hydrogen from a Kipp. In about an hour all the moisture is removed, and the body of the retort appears dry. The light coloured mass in the retort is allowed to cool whilst the hydrogen is passing through, then broken up and shaken into a mortar, when it is quickly powdered and replaced. The object of the above operation is to obtain perfectly dry, uncharred and well-powdered sodium phenate, upon which the success of the preparation entirely depends. A moderate stream of carbon dioxide, dried through concentrated sulphuric acid, is now passed over the surface of

the sociation phenate by means of a bent tube fixed through the tubulus of the retort, and terminating just above the substance. The temperature of the oil-bath is gradually raised from 140° to 180-190°, whilst fresh surfaces are exposed by occasionally stirring with a glass rod inserted for a moment through the tubulus. At the end of four hours the temperature is raised to 190 -200° for another hour, and the process stopped. During the heating a considerable quantity of phenol distils, and solidifies in the neck of the retort, whilst the contents become dark coloured. The mass is shaken out into a basin without disturbing the phenol in the neck, and the residue dissolved by filling the retort twothirds full of water. This is poured into the basin containing the other portion, which soon dissolves. The solution is acidified with concentrated hydrochloric acid, which throws down impure salicylic acid in the form of a dark brown pre-When cold, the precipitate is filtered at the pump, cipitate and washed with a little cold water. A further quantity may be obtained by evaporating the filtrate to a small balk. It is purified by dissolving in water, boiling with a little animal charcoal and filtering. The filtrate deposits the acid, on cooling, in colourless needles. Yield about 6 grains.

1.
$$C_{\mathbf{G}} \mathbf{FI}_{\mathbf{0}} \mathbf{O} \operatorname{Na} + CO_2 = C_{\mathbf{0}} ll_{\mathbf{0}} O.CO.ONa$$

Solium phenyt earlouage

2. $C_{0}H_{5}O_{-}CO_{-}ONa + C_{0}H_{5}ONa = C_{0}H_{4} \begin{pmatrix} ONa \\ CO_{-}ONa \\ ONa \end{pmatrix} + C_{0}H_{5}OH$

Reactions. 1. Dissolve a little of the acid in water and add a drop of ferric chloride. A violet colouration is obtained.

2. G₁-ind up some of the acid with soda-line and cover with a shallow layer of the same substance. On heating strongly the smell of placenol is perceived.

 $\mathbf{C}_{6}\mathbf{F}\mathbf{I}_{4}(OH)CO.OH + CaO = C_{6}H_{5}OH + CaCO_{3}$

See Appendix, p. 297.

PREPARATION 85.

Quinone and Quinol (Hydroquinone),

 C_6H_4 O and C_6H_4 OH 4

Woskresensky, Annalen, 1838, 27, 268; Nietzki, Ber., 1886, 19, 1467; Meyer and Jacobson, Lehrbuch, vol. ii., 421.

25 grins. aniline. 200 ,, (110 c.c.) conc. sulphuric acid. 750 c.c. water. 80 grms. potassium bichromate.¹

The water and aniline are mixed together in a large glass jar (11 litres) and the sulphuric acid added. The mixture is cooled in ice and stirred with a turbine (see Fig. 64, p. 91). The finelypowdered hichromate is added every few minutes in small quantities on the end of a small spatula, until about one-third has been added, care being taken that the temperature does not exceed 10°. The mixture is then left to stand over night, and the remaining two-thirds of the bichromate introduced as before. Aniline black separates out in the first part of the operation, and in the second part of the process gradually dissolves, giving a deep brown solution. The liquid, after standing for four to five hours more, is divided into two about equal portions. One half is shaken up, not too vigorously, with a large quantity (200 c.c.) of ether three times. The same ether may be distilled and used again. Vigorous shaking produces an emulsion, which very slowly separates. On distilling off the ether, the quinone remains in the form of yellow needle-shaped crystals, which may be purified by sublimation. The substance is placed in a flask attached to a condenser, and a rapid current of steam blown through. The quinone sublimes and collects in the receiver, and is separated from the water by filtration, and dried. Yield about 10 grains.

1 Or an equivalent quantity of sodium bichromate (75 grams), which may be dissolved in 3-4 times its weight of water and delivered from a tap-funnel

The reaction consists in the oxidation and elimination of the animogroup and simultaneous replacement of two hydrogen atoms in the betwene nucleus by oxygen, and cannot well be expressed in the form of equation.

Properties. -- Colden-yellow, needle-shaped crystals ; m. p. 116³ ; with difficulty soluble in water, readily soluble in alcohol and ether ; subbines on beating ; its vapour has a penetrating smell and attacks the eyes.

Reaction, \neg -Dissolve a few crystals in water and add a solution of sulphur dioxide. The solution first darkens from the formation of quinhydrone, $C_6 \Pi_{\Psi} O_{\Psi} C_6 \Pi_4 (O11)_{\Psi}$ and then becomes colourless and contains quinol.

Quinol. The other half of the product is treated with a current of sulphur dioxide until, after standing for a time, it retains the smell of the gas.* The sulphur dioxide is most conveniently obtained from a hottle of liquid, or it may be prepared by dropping concentrated sulphuric acid from a tapfinmel on to sodium sulphite. The biquid, after standing one to two hours, is extracted with ether until no more quinol is removed. The ether is distilled off, and the dark coloured residue recrystallised from water with the addition of sulphur dioxide and a little animal charcoal. Yield about to grams.

 $C_6 \Pi_4 O_2 + SO_2 + 2\Pi_2 O = C_6 \Pi_4 (O\Pi)_2 + \Pi_2 SO_4.$

Properties.--Colourless prisms; m.p. (69'; sublimes at a gentle heat; easily soluble in alcohol, ether, and bot water.

 $C_0H_4(OH)_2 + 2FeCl_2 \approx C_0H_4O_2 + 2FeCl_2 + 2HCl.$

2. Add to the solution of quinnl in water, a drop of copper sulphate, and vanstic soda, and warm. Cuprous oxide is precipitated.

 $C_6 \Pi_4 (O \Pi)_2 + 2Cu \oplus C_0 \Pi_4 O_2 + Cu_2 O + \Pi_2 O.$

See Appendix, p. 297.

COHEN'S ADV. P. O. C.

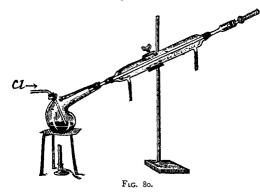
PREPARATION 86.

Benzyl Chloride, C₆H₅CH₂Cl

Cannizzaro, Annalen, 1853, 88, 129.

100 grms. toluene. 1 ,, phosphorous trichloride.

The apparatus consists of vessels for evolving and drying **chlo**rine (see Fig. 62, p. 88) and a weighed retort (300 c.c.) standing on wire-gauze, into which the toluene is brought. (Fig. 80.) The chlorine enters through an inlet tube, fixed through the tubulus of the retort, the neck being fixed to a reflux condenser. The



dry chlorine is conducted into the toluene, which is kept botling gently until it has gained about 37 grams in weight.* The liquid turns yellow, and hydrochloric acid fumes are evolved at the upper end of the condenser. When the reaction is complete the contents of the retort are distilled.* At first unchanged toluene distils : the fraction boiling at $165-185^\circ$ contains nearly "the whole of the benzyl chloride, and forms the greater part of the product. The liquid, which passes over above 185° , is a mixture of higher chlorinated compounds, and consists chiefly of benzal chloride, $C_6H_5CCl_3$. The portion containing the henzyl chloride is repeatedly fractionated until a liquid is obtained, boiling at 176 - 180°, which is nearly pure bernzyl chloride. Yield 80 - 90 grams.

 $C_{\alpha} \vdash I_{\beta} C \amalg_{2} + C \amalg_{2} = C_{\mu} \amalg_{\beta} C \amalg_{2} C \amalg + \Pi C \amalg_{2}$

properties. — Colourless liquid with an irritating smell; b. p. 176°; sp. gr. **1**^{*}**107** at 14°. See *Appendix*, p. 299.

PREPARATION 87.

Benzyl Alcohol, CellaCll2OH

Söclerhamn, Widman, Ber., (892, 25, 3290.

20 gr1145. Denzyl chloride. 16 ,, Dotassion carbonate (in 200 e.c. water).

In a round flask (1 hire) attached to a refux condenser, boil the mixture of benzyl chloride and potassiant carbonate solution over wire-gauze with the addition of a few bits of porcus pot. The boiling must be continued until the smell of benzyl chloride has disappeared (6-8 hours). Extract the liquid with ether, dehydratte over potassiant carbonate, decant through a filter and distil off the ether on the water-bath. Continue the distillation over wire-gauze, run the water out of the condenser and collect at 200-210°. Yield 12-15 grams.

 $\mathbf{2C_0H_5CH_2C1} \leftarrow \mathbf{H_2O} + \mathbf{K_2CO_0} + \mathbf{2C_0H_5CH_2O1} + \mathbf{2KCl} + \mathbf{CO_2}$

Properties.—Colourless liquid with a finit aromatic smell; b. p. 206.5°; sp. gr. 105 at 15'4°; moderately soluble in water.

Reactions, -1. Boil 2 or 3 drops with 2-3 c.c. dilute nitric acid (1HNO₃, $4H_{2}O$); benzaldehyde is first formed and is detected by the smell. On continued boiling, benzoic acid is formed and separates on cooling in crystals.

2. Warm t c.c. of the alcohol with 1 e.e. concentrated hydrochloric acicl. The clear solution becomes turbid and benzyl chloride separates ont.

 $C_0 I I_0 C II_0 O I + II C = C_0 I_0 C H_2 C I + H_2 O$

Sec Appendia, p. 300.

195

PREPARATION 88.

Benzaldehyde (Bitter Almond Gil), C₆H₅.CO.H

Liebig, Wöhler, Annalen, 1837, 22, 1; Lauth, Grimaux, Annalen, 1867, 143, 186.

50 grms. benzyl chloride. 40 " copper nitrate. 500 c.c. water.

The nixture of benzyl chloride, copper nitrate and water is heated to boiling in a round flask (14 litre) with unright condenser on the sand-bath for a day (8-9 hours). A slow current of carbon dioxide is at the same time passed through the liquid to prevent oxidation of the benzaldehyde by absorption of oxygen from the air. During the process nitrous fumes are slowly evolved. When the reaction is complete, the contents of the flask are extracted with ether, and the yellow oil remaining, after distilling off the ether, is well shaken with a saturated solution of sodium bisulphite¹ and allowed to stand for The colourless crystalline mass which separates a time. out is filtered, washed with a little alcohol and ether, and then drained on a porcelain filter. The aldehyde is regained by adding dilute sulphuric acid in excess and distilling in steam, The distillate is extracted with ether, dehydrated over calcium chloride, decanted, and the ether distilled off. Vield, about 15 grains.

 $2C_6H_5CH_2Cl + Cu(NO_3)_2 = 2C_6H_5COH + CuCl_2 + 2HNO_2$

Properties.—Colourless liquid, with a pleasant smell; h. p. 179°; sp. gr. 10504 at 15°; it quickly oxidises in the air, forming benzoic acid.

Reactions.—I. Leave a drop of benzaldehyde on a watchglass. It solidifies by becoming oxidised to benzoic acid.

2. Add 5 c.c. concentrated ammonia to 1 c.c. benzaldehyde, cork up and leave two days. Crystals of hydrobenzamide,

¹ The solution is prepared either by distolving solid sodium bisulphide in water or by passing sulphur dioxide into powdered sodium carboutte covered with a rhallow layer of water. The carbouate dissolves with effervescence, forming a heavy applegreen liquid smelling strongly of sulphur dioxide

 $(C_6H_5CH_1)_{12}N_2$, separate out, which may be recrystallised from spirit.

 $\mathcal{3}^{\mathsf{C}_{6}} \mathcal{H}_{5} \mathcal{C}^{\mathsf{OH}} + 2 \mathcal{N} \mathcal{H}_{3} = (\mathcal{C}_{6} \mathcal{H}_{5} \mathcal{C} \mathcal{H})_{3} \mathcal{N}_{2} + 3 \mathcal{H}_{2} \mathcal{O}.$

3. If call on the water-bath 2 c.c. benzaldehyde and 2 c.c. aniline for an hour. Crystals of benzalaniline are formed on coolings, $C_6 H_5 COH + C_6 H_5 NH_2 = C_6 H_5 CH: N.C_6 H_5 + H_2 O$, which may be filtered and crystallised from spirit; m. p. 42².

4. Shake up together 10 grams of benzaldehyde with 9 grams caustic potash in 6 c.c. of water until a permanent emulsion is formed and let stand 3-4 hours. Dissolve the solid product in a little water and shake out with ether twice. On acidifying the acqueous portion with hydrochloric acid, benzoic acid is precipitated. Filter and wash with a little cold water and dry. Distil the ether from the ethereal solution. The residue is benzyl alcohol (Cannizzaro).

 $2C_{6}H_{3}COH + KOH = C_{6}H_{5}COOK + C_{6}H_{3}CH_{9}OH,$ See also Reactions on p. 135 and p. 174, and *Appendix*, p. 300.

PREPARATION 89.

a^{-} and β -Benzaldoximes, $C_{6}H_{5}CH:NOH$

Beckmann, Ber., 1890, 23, 1684.

²¹ grms, benzaldehyde.

- 15 ,, hydroxylamine hydrochloride.
- 14 ,, caustic soda (in 40 c.c. water).

The solution of caustic soda and benzaldehyde are mixed and the hydroxylamine hydrochloride gradually added with constant shaking. The liquid becomes slightly warm and the oil eventually clissolves, forming a yellow solution which has lost the smell of benzaldehyde. On cooling, a crystalline mass of the hydrochloride of benzaldoxime separates. Sufficient water is added to form a clear solution, through which a current of carbon clioxide is passed. A colourless emulsion of the *a*- or *anti*-alcloxime separates on the surface and is extracted with ether, dehydrated over anhydrous sodium subpate and the ether removed on the water-bath. Impure benzantialdoxime remains and is purified as follows. It is poured into a saturated solution of sodium ethoxide in alcohol (prepared by dissolving 5 grams sodium in 60 c.c. alcohol), when the aldoxime separates as the sodium compound in the form of a semi-solid mass. It is filtered and washed with a saturated solution of sodium ethoxide in alcohol to dissolve out the β -oxime. The product is dissolved in water, saturated with carbon dioxide and extracted with ether as before. Dry air is then drawn through the liquid to remove the last traces of ether when, if pure, the oxime, on cooling to o° , solidifies. If not, it should lie distilled *in vacuo*. At 12 mm. it boils at 122-124": at 10 mm. at 118-1(9° .

Yield, 10 grams.

+ 3HO.,

 C_6H_5 CHO + NH.OH. HCl + 2NaOH = C_6H_5 CH:NONa + NaCl

 $C_{g}H_{5}CH:NONa + CO_{2} + II_{2}O = C_{6}H_{5}CH:NOH + NaHCO_{8}$

Properties of α -Benzaldoxime.—Colourless needles, m. p. $34-35^{\circ}$

Reaction.—Dissolve a small quantity of the *a*-oxime in a few drops of acetic anhydride, warm if necessary, and cool quickly by adding a little ice. Add to the clear solution solid sodium carbonate and a little caustic soda solution. The solution becomes clear on slaking or warming.

 β -Benzaldoxime.—The various steps in the preparation of the β -oxime must be carried out continuously, and it is therefore necessary to be provided beforehand with about 300 c.c. of pure anhydrous ether.

The a-compound is dissolved in 50 c.c. pure dry ether, and dry hydrogen chloride is passed in with constant shaking to prevent the delivery tube from becoming blocked. Colourless crystals of the hydrochloride of the β -oxime separate and are filtered and washed with dry ether and then placed in a separating funnel and covered with a layer of ether. A concentrated solution of sodium carbonate is gradually added with constant shaking until no further effervescence is observed. Sodium chloride is precipitated and the β -oxime dissolves in the ether. The ether extract is separated, dehydrated over sodium sulphate, and the ether removed as rapidly as possible at the ordinary temperature by evaporation *in vacuo*. The residue crystallises, and when pressed on a porous plate leaves a mass of small silky needles, m. p. 126–130°. It may be recrystallised by dissolving it in the smallest quantity of ether and then adding petroleum ether.

The yield is theoretical.

 $\begin{array}{ccc} C_6[1_5C]I & IlCl & C_6[1_5C]I & Na_2CO_3 & C_6T]5CH \\ || & \longrightarrow & || & NOII.IICl & \longrightarrow & || \\ ||O,N & & NOII.IICl & & NOII \\ \textbf{a. or anti-oxime.} & & \boldsymbol{\beta} \cdot \text{ or sym-oxime.} \end{array}$

Properties of the β -Renzaldoxime.—Colourless needles, in. p. 1 30° ,

Reaction.—Repeat the reaction for a-henzaldoxime. In this case benzonitrile is formed, which separates in oily drops having a characteristic smell. See *Affondix*, p. 301.

PREPARATION 90.

Benzoic Acid, C_nH₅CO.OH

5 grms, henzyl chloride.

4 " anhydrons sodium carbonate (in 50 c.c. water),

8.5 " potassium permanganate (in 150 c.c. water).

The benzyl chloride and sodium carhonate solution are mixed in a round flask ($\frac{1}{2}$ litre) attached to a reflux condenser, and boiled gently over wire-gauze, whilst the permanganate solution is gradually dropped in from a tap-funnel pushed through the top of the condenser. In the course of 2---3 hours the pink colour of the permanganate will have vanished and been replaced by a mass of dark brown precipitate of manganese dioxide. When the liquid is cold, a stream of sulphur dioxide is passed in until the manganese dioxide is dissolved (see p. 166). The liquid is allowed to cool and the benzoic acid, which separates, is filtered at the pump, washed with a little cold water and recrystallised from hot water; m. p. 121°. The yield is theoretical. The reaction prohably occurs in two steps.

1.
$$2C_{d}H_{b}CH_{2}CI + Na_{2}CO_{3} + H_{2}O_{3} = 2C_{5}H_{5}CH_{2}OH + 2NaCI + CO_{2}$$

2. $3C_6H_5CH_2OH + 4KMnO_4 = 3C_6H_5COOK + 4MnO_2 + KOH + 4H_2O$.

Properties.—Crystallises in needles; m. p. 121°; on heating it melts and sublimes; soluble in hot water, alcohol and ether. It distils in steam.

Reactions.—1. Make a neutral solution of ammonium henzoate by adding excess of ammonia to benzoic acid and boiling until neutral. To different portions add solutions of calcium chloride, ferric chloride, silver nitrate and lead acetate and note the results.

2. Grind up 0.5 gram of the acid with four times the weight of soda-lime and heat gently at first and then more strongly. Vapours of benzene will be given off, which may be detected by the smell. $C_6H_5CO.OH + CaO = C_6H_6 + CaCO_3$.

See Appendix, p. 302.

PREPARATION 91.

m-Nitro-, m-Amino- and m-Hydroxybenzoic Acid,

 $\begin{array}{c|c} C_6H_4 & \begin{array}{c} NO_4\\ COOH \end{array}, C_6H_4 & \begin{array}{c} NH_2\\ COOH \end{array}, C_6H_4 & \begin{array}{c} OH & I\\ COOH \end{array} \\ \begin{array}{c} 40 \text{ grms. benzoic acid.} \\ 80 & , potassium nitrate. \\ 100 & c.c. \text{ conc. sulphuric acid.} \end{array}$

The benzoic acid and potassium nitrate are mixed and carefully powdered. The sulphuric acid is warmed to 70° and stirred mechanically, whilst the mixture of benzoic acid and nitrate is added slowly, so that the temperature does not exceed 80° . When all is added the temperature is raised to 90° , and kept at this temperature until the nitrated acid separates as an oily layer on the surface. On cooling, the layer solidifies and can be separated. It is then distilled in steam to remove benzoic acid. The residue containing the nitrobenzoic acid is heated to boiling and made slightly alkaline with baryta. Two litres of water are added and the liquid raised to the boiling point hy passing in steam and then filtered. On cooling, the barium salt crystallises and is filtered off and decomposed with hot dilute hydrochloric acid. The precipitated acid is recrystallised from water ; m. p. 141°, Yield, 28 grams.

m-Aminobenzoic Acid

20 grans. nitrobenzoic acid.
40 " granulated tin,
120 c.c. conc. hydrochloric acid.

The nitrobenzoic acid, tin, and hydrochloric acid are mixed in a litre flask and warmed until the reaction hegins. When the first vigorons action is over, the mixture is heated on the water-bath until the tin is dissolved. The liquid is poured into a hasin and evaporated on the water-bath to expel the excess of bydrochloric acid. The tin is then precipitated by passing into the hot, dilute solution a current of hydrogen sulphide. The sulphide is filtered and washed with hot water, and the filtrate evaporated to dryness. To obtain the free acid, a small portion of the residue is dissolved in very little water made alkaline with animonia, and acidified with acetic acid. It is recrystallised from water, and melts at 174°.

m-Hydroxybenzoic Acid,

15 grms. *m*-aminobenzoic acid hydrochloride (in 200 c.c. water). 6'5 " sodium nitrite (in 15 c.c. water).

The nitrite solution is slowly added to the solution of the hydrochloride dissolved in water. The liquid is heated on the water-bath until the evolution of nitrogen ceases, and then filtered and concentrated. The hydroxylienzoic acid separates on cooling as a brown mass, which may be purified by dissolving in water and boiling with animal charcoal. It separates in colourless crystals, m. p. 200^o. Yield, 7 grams. See *Appendix*, p. 303.

PREPARATION 92. m-Bromobenzoic Acid, C_qH₄ Br I Häbner, Petermann, Annalen, 1869, 149, 131. 5 grms. benzoic acid. 7 ,, bromine. 10 c.c. water.

The mixture is brought into a thick-walled tube, closed at one end and scaled in the usual way. The tube is heated in the tube furnace to $140-150^{\circ}$ for eight to nine hours. After cooling, the capillary is opened and the tube removed from the furnace. The bronnine will have completely disappeared, and colourless crystals of bromobenzoic acid now fill the tube. The contents are removed, filtered, and boiled with water (100 c.c.) in a basin to drive off unchanged benzoic acid. The liquid is cooled, filtered, and the bronnobenzoic acid crystallised from hot water. Yield, 5 grams.

 $C_6H_3CO.OH + Br_2 = C_6H_4Br.CO.OH + HBr.$

Properties.-Colourless needles; m. p. 155°.

PREPARATION 93.

 $\begin{array}{c} C_{6}H_{5}.CHOH\\ \textbf{Benzoin}, & |\\ C_{6}H_{5}.CO \end{array}$

Liebig, Wöhler, Annalen, 1832, 3, 276; Zinin, Annalen, 1840, 34, 186.

25 grms. benzaldehyde.

5 " potassium cyanide (in 20 c.c. water).

50 c.c. absolute alcohol.

The mixture of benzaldelyde, potassium cyanide and alcohol is heated on the water-bath with an upright condenser for about half an hour. On cooling the liquid, the benzoin separates out as a mass of small colourless crystals, which are filtered and washed with a little alcohol. Yield, about 20 grams. A portion of the substance may be purified by recrystallisation from spirit.

 ${}_{2}C_{6}H_{5}COH = C_{6}H_{5}CO.CH(OH).C_{6}H_{5}$

Properties.-Colourless prisms; m. p. 137²; slightly soluble in water; soluble in alcohol and ether.

Reaction.-Add Fehling's solution to benzoin dissolved in alcohol. Benzil is formed and cuprous oxide precipitated. Benzil is also formed on oxidation with nitric acid.

Benzil, C₆H₅CO.CO.C₆H₅

15 grms. benzoin.

35 " conc. nitric acid, sp. gr. 1'4.

The henzoin and nitric acid are heated on the water-bath with an air condenser, the flask being occasionally shaken. Nitrous fumes are evolved, and the crystals of benzoin are converted into a yellow oil, which, after two hours' heating, is free from unchanged benzoin. The contents of the flask are now poured into water, and the yellow crystalline deposit separated by filtration, washed with water, and recrystallised from alcohol. Yield, 10-12 grams.

Properties.—Yellow prisms; m, p. 95°; insoluble in water; soluble in hot alcohol,

Reaction.—I. Dissolve a small quantity of benzil in a little alcohol, add a fragment of caustic potash and boil. A violet solution is obtained.

Benzilic Acid, $(C_6H_{\$})_2C(OH).CO_2H$

10 grms. benzil.

50 " caustic potash.

The caustic potusk is melted with a small quantity of water in a silver or nickel crucible. The temperature of the mass is brought to 150°, and the finely powdered benzil added. The benzil melts, and the inixture shortly changes to a solid mass of potassium henzilate. The cooled melt is dissolved in water, and the alkaline solution acidified with hydrochloric acid, which precipitates the benzilic acid. The crystalline mass, which contains small quantities of benzoic acid, is separated from the mother-liquor and washed with cold water. It is then transferred to a porcelain basin, dissolved in hot water, and the solution boiled until the smell of henzoic acid has gone. On cooling, benzilic acid crystallises out, and is purified by a second crystallisation from hot water.

 $C_0H_5.CO.CO.C_0H_5 + KOH = (C_0H_5)_2C.(OH).COOK.$

l'roperties.—Colourless needles ; m. p. 150° ; scarcely soluble in cold, readily in hot water and alcohol.

Reaction.—Add a little concentrated sulphuric acid to benzilic acid. It dissolves with an intense red colour. See *Appendix*, p. 303.

PREPARATION 94.

Cinnamic Acid (Phenylacrylic Acid), C₆H₂CH:CH.CO₂H

Bertagnini, Annalen, 1856, 100, 126; Perkin, Trans. Chem. Soc., 1868, 21, 53; Fittig, Ber., 1881, 14, 1826.

20		benzaldehyde.
10	,,	sodium acetate (fused).
30	. ,,	acetic anhydride.

The mixture of benzaldehyde, sodium acetate, and acetic anhydride is heated to 180° in a small round flask with upright condenser in an oil-hath for ahout eight hours. The mass is poured out whilst hot into a large round flask (1 litre), sodium carbonate added until alkaline, and any unchanged benzaldehyde distilled off with steam. After filtering from undissolved resinous by-products, hydrochloric acid is added, which precipitates the free cinnamic acid in white crystalline flakes. It may be purified by recrystallisation from hot water. Yield, 15-20 grams.

1. $C_6H_5CO.H + CH_3.CO.ONa = C_6H_5CH:CH.CO.ONa + H_2O_1$

2.

 C_6H_5 .CH:CH.CO.ONa+ H_2O +(CH₂,CO)₂O = C_6H_5 .CH:CH.COOH+CH₄CO.ONa+CH₄.COOH.

Properties.—Colourless prisms; m. p. 133°; b. p. 300—304°. See Appendix, p. 304

PREPARATION 95.

Hydrocinnamic Acid (Phenylpropionic Acid), C₆H₅CH₂,CH₂,CO₂H

Erlenmeyer, Alexejeff, Annalcn, 1862, 121, 375, and 1866, 137, 237.

> 10 grms. cinnamic acid. 100 " water. 170 " sodium an:algam (2½ per cent.).

The sodium amalgam is prepared by warming 200 grams of mercury in a porcelain basin for a few minutes. The mercury

is poured out into a mortar which is placed in the fume cupboard, the window of which is drawn down so as to protect the face. Five grams of sodium are introduced in small pieces, the size of a pea, and pressed with a pestle under the surface of the mercury. Each piece dissolves with a bright flash. The amalgam is poured out whilst semi-fluid on to an iron tray, broken up, and kept in a wide-necked stoppered bottle.¹

The cinnamic acid and water are introduced into a strong beaker or bottle (300 c.c.), and the liquid made slightly alkaline with caustic soda, which dissolves the acid forming the sodium salt. The sodium amalgam is added in small pieces from time to time and the liquid thoroughly agitated. The solution, which remains clear, becomes slightly warm, and the amalgam soon liquefies, but no hydrogen is evolved until towards the end of the operation. When the whole of the amalgam has been added, and hubbles of gas cease to be given off, the solution is decanted from the mervury, which is rinsed with water. On acidifying the solution with hydrochloric acid, hydrocimamic acid is precipitated as a colourless oil, which solidifies on standing. It may be recrystallised from a large quantity of warm water. Yield, 8--9 grams.

 $C_6 H_5$.CH:CH.CO₂H + $H_2 = C_6 H_6$.CH₂.CH₂.CO₂H,

Propertiex.-- Long colourless needles; m. p. 47[°]; b. p. 280[°]; soluble in water and alcohol; volatile in steam. See *Appendix*, p. 306.

PREPARATION 96.

Mandelic Acid, C₆II₅.CH(OH).COOH

Friedländer, Theerfurbenfabrikation 1V, 160.

15 gruns, benzaldehyde.

50 c.c. conc. sodium bisulphite solution.

c2 grms. potassium cyanide (in 20 c.c. water).

The benzaldehyde and sodium bisulphite are mixed together and stirred. The mixture forms a semi-solid mass of the

¹ If larger quantifies of studgent are required, the intervery is heated in a small enancelled prot or crucible, the softyue abled, in one lot, and the vessel inmediately closed with a lid, which is held down with long crucible tongs until the reaction is over, and then pomed out whilst fluid.

lisulphite compound, which after standing for half an hour is filtered and pressed at the pump and washed with a little water and spirit. The mass is then ground to a thick paste with water and the solution of potassium cyanide added. After a short time mandelic nitrile separates as a reddish oil and is removed by means of a tap-funnel with the addition of a little ether.

 $C_6H_5CH(OH)SO_3Na + KCN = C_6H_5CH(OH).CN + (K)(Na)SO_3$

The ether is allowed to evaporate on the water-bath and the nitrile is then hydrolysed by continuing to heat it on the water-bath with the addition of 4-5 times its volume of conc. hydrochloric acid until crystals appear on the surface. Water is added and the hot liquid decanted and filtered from any oil. On cooling, the crystals are filtered, washed with a little cold water and dried. A further quantity can be extracted from the filtrate with ether. It may be recrystallised from benzene. Yield, 10-15 grms.

 $C_{6}H_{5}CH(OH)CN + HCl+2H_{2}O = C_{6}H_{5}CH(OH).COOH + NH_{4}Cl.$

Properties.—Colourless needles, m. p. 118–119°; dissolves readily in hot water and in 6 parts of water at 20°. The acid is racemic; the active components exhibit a rotation of $[a]_D^{uv} = \pm 157^\circ$ in aqueous solution. See Appendix, p. 306.

PREPARATION 97.

Phenyl Methyl Carbinol, C₆H₅ CH(OH).CH₃

Grignard, *Compt. rend.* 1900, **130**, 1322; Klages and Ullendorf, *Ber.*, 1898, **31**, 1003.

36 grms. methyl iodide.

- 150 c.c. ether (purified and carefully dried over sodium).
 - 6 grms. magnesium ribbon or powder.

26 " benzaldehyde.

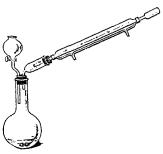
The magnesium methyl iodide is first prepared and is formed by the action of methyl iodide on the metal. The magnesium ribbon or powder is placed in a dry, round flask

206

(1 fitre), connected with a long condenser and dropping funnel as shown in Fig. \$1.

The methyl iodide and 50 c.c. of dry ether are noxed in a

separate vessel and 20 c.c. of this mixture poured on to the magnesium. In a few seconds a vigorous action usually sets in or if it is delayed may be started by adding a crystal of iodine. When the first reaction has subsided, 70 c.c. of dry ether are added, and the remainder of the alkyl iodide and ether mixture run in drop by drop from the tap-funnel. The contents of the tlask are



F145. 81.

then boiled on the water-hath for half an hour when (if there has been no loss of alkyl iodide) the magnesium completely dissolves.

$$CH_{9}l + Mg = Mg \langle CH_{3} I \rangle$$

The flask is now disconnected and whilst it is kept cool in icewater the benzaldehyde mixed with an equal volume of dry ether is dropped in from a tap-funnel with constant shaking. The white solid magnesium compound separates and is left overnight.

$$Mg \begin{pmatrix} CII_{9} \\ I \end{pmatrix} + C_{B}II_{5}CHO = C_{6}H_{5}CH \begin{pmatrix} OMgI \\ CH_{9} \end{pmatrix}$$

The contents of the flask are cooled under the tap whilst water and just sufficient hydrochloric acid to dissolve the magnesia are added, the acid being cautiously dropped in from a tapfunnel. The aqueous layer is removed in a separating funnel and the ether washed first with sodium bicarlionate solution, then with sodium bisulphite (to remove free iodine) and again with sodium bicarbonate.

$$C_{\mathfrak{g}}H_{\mathfrak{s}}CH \left\langle \begin{array}{c} OMg^{1}\\ Cll_{\mathfrak{a}} \end{array} \right| + HCl = C_{\mathfrak{g}}H_{\mathfrak{s}}CH(OH).CH_{\mathfrak{a}} + Mg(Cl)(1).$$

The ether extract is then dried over potassium carbonate and the ether removed by distillation on the water-bath. The phenyl methyl carbinol which remains is distilled under reduced pressure; b. p. 100° at 15 mm.; 110-111° at 28 mm.; 118° at 40 mm. Yield, 20 grams.

The same method may be used without inodification for preparing phenyl ethyl carbinol using a corresponding quantity of ethyl iodide. See *Appendix*, p. 307.

PREPARATION 98.

Benzoyl Chloride, C₆H₅CO.Cl

Wöhler, Annalen, 1832, 3, 262; Cahours, Annalen, 1846, 60, 255.

28 grms. benzoic acid.

50 " phosphorous peutachloride.

A round flask (250 c.c.) is fitted with an air-condenser. The phosphorous pentachlorlde is introduced from the bottle and weighed by difference. The operation must be conducted in the fume-cupboard. The benzoic acid is then added, and the air-condenser attached to the flask.* The action begins almost immediately, and clouds of hydrochloric fumes are evolved. The whole contents become liquid and consist of benzoyl chloride (b. p. 200[°]), phosphorous oxychloride (b. p. 107[°]), and unchanged pentachloride. Most of the oxychloride inay be removed by distilling *in vacuo* on the water-bath. The remainder is fractionated at the ordinary pressure and collected at 190–200[°]. Yield, 20–25 grams.

 $C_6H_5COOH + PCl_5 = C_6H_5CO.Cl + POCl_3 + HCl.$

Properties.—Colourless liquid, which fumes in the air and possesses a pungent smell; b. p. 1985°; sp. gr. 1214 at 19°.

Rractions.—1. Add a few drops of benzoyl chloride to 1 c.c. of water; the benzoyl chloride dues not decompose at once, and requires warming for some time before it is completely dissolved (compare acetyl chloride, p. 74).

2. Add 2 c.c. ethyl alcohol to I c.c. benzoyl chloride and caustic soda solution until alkaline, and warm gently. After a time the smell of benzoyl chloride disappears, and ethyl benzoate

remains as an oily liquid with a fragment smell. $C_{d}H_{\delta}COCl + C_{2}H_{\delta}Oll + NaOll + C_{0}H_{5}COOC_{2}H_{\delta} + NaCl + H_{2}O$. Repeat the same reaction with phenol and separate the solid phenyl benzoate. (Schotten-Banmann reaction.)

3. Add 5 grams benzoyl chloride to 10 grams ammonium carbonate in a mortar* and grind up well. The reaction proceeds quietly. If after ten minutes the smell of benzoyl chloride still remains, add a few drops of concentrated ammonia. Add cold water and liker. Benzamide remains on the filter in the form of a white crystalline powder, and may be recrystallised from hot water; n. p. 128'. $C_c \Pi_5 COCl + 2NH_4HCO_3 = C_b \Pi_5 CONH_2 + N\Pi_4 Cl + 2CO_2 + 2\Pi_2 O$. See Appendix, p. 308.

PREPARATION 99.

Ethyl Benzoate (Ethyl Benzoic Ester), C₀H₂CO.OC₂H₅

E. Fischer and Speier, Ber., 1895, 28, 1150

25 grins, benzoic acid. 75 ... (90 c.c.) absolute alcohol.

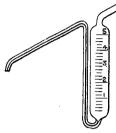
Pass dry hydrochloric acid gas (see p. 93) through the alcohol, cooled in water until it has increased about 3 grams in weight, Add the benzoic acid and boil the mixture with upright condenser over wire-gauze for two hours. On houring a small quantity of the product into water, only the ester, which is a heavy oil, should separate, but no solid benzoic acid. The excess of alcohol is now distilled off on the water-bath and the residue poured into water. Any free hydrochloric or benzoic acid is removed by slucking with a dilute solution of sodium carbonate. On adding other and shaking, the ester dissolves in the top layer of ether, which is separated and dehydrated over calcium chloride. The ether is removed on the water-bath, and the ethyl benzoate is then distilled over wire-gauze, a few bits of porcelain heing added to prevent bumping. The distillate is collected hetween 205" and 212". Vield, about 22 grams.

 $C_6H_5COOH + HOC_2H_5 = C_6H_5COOC_2H_5 + H_2O.$

Properties. –Colourless, sweet-smelling oil; b. p. 211°; sp. gr. 105 at 15°.

COLLEN'S ADV. P. O. C.

Quantitative Hydrolysis of Ethyl Benzoate.-The quantitative estimation of an ester by hydrolysis is conducted as follows: a standard half-normal solution of alcoholic potash is prepared by dissolving 7 grams of caustic potash in about an equal weight of water and diluting to 250 c.c. with absolute alcohol. The liquid is allowed to stand overnight in a stoppered



F1G. 82.

flask and filtered through ashestos into a clean day bottle closed with a cork through which a 25 c.c. pipette is inserted. The solution is first standardised by titration against halfnormal sulphuric acid, using phenolphthalein as indicator. About 1 gram of ethyl benzoate is carefully weighed by difference hy means of the apparatus shown in Fig. S2.

A volume corresponding to about I gram is delivered into a round

flask (2∞ c.c.) by attaching a piece of rubber tuling to the wide end of the apparatus and blowing until the liquid descends to the required graduation on the wide limb. Twenty-five c.c. of the standard alcoholic potash solution is added, and the mixture boiled on the water-hath with reflux condenser for twenty minutes.

 $C_{6}H_{5}COOC_{2}H_{5} + KOH = C_{6}H_{5}COOK + C_{2}H_{5}OH.$

The amount of free alkali is estimated by titration with standard sulphuric acid and the quantity of ester calculated.

12.1 × 0.120 ×	100		
2 × 1.1355	= 99'7	per	cent.

See Appendix, p. 308.

PREPARATION 100.

// Acetophenone (Phenylmethylketone, Hypnone), $C_{6}H_{5}$.CO.CH₃

Friedel, Crafts, Ann. Chim. Phys., 1884, 1, 507; 14, 455.

30 grms. benzene.

50 " aluminium chloride (anhydrous).

35 " acetyl chloride.

The various reactions, known as the Friedel-Crafts reactions, are effected by means of anhydrous adminium chloride. The aluminium chloride, heing very hygroscopic, cannot be kept long, even in a stoppered bottle, without undergoing gradual decomposition. As the success of the reaction depends entirely on the quality of the chloride, it should be either freshly procured from a reliable firm or resublimed from a retort. It may also be prepared on a small scale by passing dry hydrochloric acid over heated aluminium foil or filings, but the operation is troublesome and scarcely repays the time spent. Attach a round flask (500 c.c.) to an unright condenser, and bring into it the aluminium chloride, which should he well powdered, and inamediately cover it with the benzene. Place the flask in icewater, and add the acetyl chloride drop hy drop from a tap-funnel, which is pushed into the top of the condenser.* A vigorous effervescence occurs, and hydrochloric acid is evolved. The contents of the flask are converted into a brown, viscid mass, which, after standing an bour, is stirred up and shaken into a beaker containing ice and water (250 c.c.). The mass decompases with evolution of heat, and a dark oil separates on the surface. The liquid is poured into a separating-funnel and a little benzene added. The aqueous portion is drawn off, and the benzene laver shaken up with dilute caustic soda and then with water. The benzene solution is finally separated, dehydrated over calcium chloride, filtered, and distilled. The benzene first passes over. The thermometer then rises quickly to 195°. The receiver is now changed, the water run out of the condenser, and the distillate, which hoils at 195-200°, collected separately. It forms a pale yellow oil with a characteristic sweet smell, and solidifies completely on standing. Yield, 20-25 grams.

 $C_{t}H_{c} + CH_{3}COCl = C_{6}H_{5}CO.CH_{3} + HCl.$

Properties.—Colourless plates ; m. p. 20[°] ; b. p. 202[°] ; insoluble in water.

Reactions.—1. Acetophenoneoxime.—Mix together 5 grams of hydroxylamine hydrochloride dissolved in 10 c.c. of water, 8 grams of acetophenone, and 3 grams of caustic soda dissolved in a very little water. Add spirit until, on warming, the solution becomes clear, and hoil it on the water-bath 2-3 hours. Pour into 100 c.c. water, and extract with ether. Distil off the ether and crystallise the solid residue from petroleum spirit. Vield, 8 grams; m. p. $58-60^\circ$. C_6H_5 -CO.CH₂ + NH₂OH.HCl+NaOH = $C_6H_5C(NOH)$.CH₂ + NaCl + 2H₂O.

2. Acetophenonesemicarbazone. —Mix I gram of semicarbazide hydrochloride with 15 grams of crystallised sodium acetate, and dissolve in the smallest quantity of warm water. Add I gram of acetophenone and sufficient spirit to produce a clear solution when hot. Continue to heat for a few minutes. On cooling, the semicarhazone deposits as a yellow, crystalline mass. C_6H_3 -CO.CH₃ + NH₂·NH.CO.NH₂·HCl + NaC₂H₃O₂ = C_0H_3 C(N.NH.CONH₃)CH₃ + NaCl + $C_2H_4O_2$. Theoretical yield ; m. p. 185—188⁵.

3. Beckmann's Reaction.—Dissolve I gram of acetophenoneoxime in 30 c.c. anhydrous ether, and add gradually 1'5 grams of powdered phosphorus pentachloride. Distil off the ether, and add a little water to the residue. On cooling, crystals of acetanilide separate. Recrystallise from water, and determine the melting point.

1. C_6H_5 , C(NOH), $CH_3 + PCl_5$ = C_6H_5 , C(NCl), $CH_3 + POCl_5 + HCl_5$

2. $C_6H_5C(NCl)CH_3 + H_2O = C_6H_5NH.CO.CH_3 + HCl.$

4. Benzoylacetone (Claisen's Reaction) .- Six grams of dry, powdered sodium ethoxide are added to 20 grams of dry ethyl acetate, and cooled in water. The sodium ethoxide is prepared by dissolving 4 grams of sodium in 40 c.c. absolute alcohol, and distilling off the excess of alcohol, first from the water-bath, and then from the metal-bath, in a current of dry hydrogen, the temperature of the bath being raised gradually to 200°, until nothing more passes over. The white cake is detached rapidly powdered, and the requisite quantity quickly weighed out and added to the ethyl acetate. After standing a quarter of an hour, 10 grams of acetophenone are added, when sodium henzoyl acetone begins to separate. A little ether is added, and, after standing for a few hours, the sodium compound is filtered and washed with ether. The sodium compound is then dried in the air, dissolved in cold water, and acidified with acetic acid. Benzoylacetone separates out. Yield, 9-10 grams; m.p. 60-61°,

It behaves towards ferric chloride and copper acetate like ethyl acetoacetate (see Reactions, p. 84).

$$I. \qquad \begin{array}{l} \text{Cll}_{2}\text{Cll}_{3}\text{Cll}_{4} & \text{Cll}_{2}\text{Cll}_{5} + \text{Cll}_{2}\text{CO.C}_{6}\text{H}_{5} \\ \text{OC}_{2}\text{H}_{5} \\ = \text{Cll}_{2}\text{C(ONa)}\text{cll}_{1}\text{CO.C}_{6}\text{H}_{5} + 2\text{C}_{2}\text{H}_{5}\text{OH} \\ \text{Cll}_{2}\text{C(ONa)}\text{cll}_{1}\text{CO.C}_{6}\text{H}_{5} + \text{C}_{2}\text{H}_{3}\text{O}_{2} \\ = \text{Cll}_{2}\text{CO.C}\text{H}_{2}\text{CO.C}_{6}\text{H}_{5} + \text{NaC}_{2}\text{H}_{3}\text{O}_{2}. \end{array}$$

See Appendix, p. 309.

PREPARATION 101.

DiphenyImethane, $C_{6}\Pi_{5}C\Pi_{2}C_{6}\Pi_{5}$

Cohen, Hirst, Trans, Chem. Sec., 1895, 67, 826.

60 grms, benzene,

- 30 " benzyl chloride.
- 1 " aluminium-mercury couple.

The benzene is placed in a flask attached to an upright condenser.* The aluminiann-mercury couple is then added. It is prepared by pouring a saturated solution of mercuric chloride on to adminimum foil, which is cut into strips or formed into rolls. After about a minute, the surface of the aluminium is coated with a film of metallic mercury. The solution is poured off, the foil well washed with water, then with alcohol, and finally with a little benzene. This must be done quickly and the pieces of couple dropped into the henzene. The benzyl chloride is added slowly from a tap-funnel inserted through the top of the condenser. A brisk effervescence occurs, accompanied by a considerable rise of temperature, and fumes of hydrochloric acid are evolved. When, in the course of an hour, the benzyl chloride has been added, the flask is heated on the water-bath for ten to fifteen minutes. The contents of the flask are now shaken up with water containing a little caustic soda, and the benzene solution separated in a tap-funnel. The aqueons portion is again extracted with benzene, and the whole of the benzene solution is dehydrated over calcium chloride. The henzene is then distilled aff, and when the thermometer reaches 100° the distillation is continued in vacuo. At 80 pun. diphenylmethane bails at 174---176'. This fraction solidifies completely on cooling, and is pure diphenylmethane; m. p. 25-26", Yield, 14 grams.

$C_{g}H_{3}CH_{2}CI + C_{6}H_{6} = C_{6}H_{5}CH_{2}C_{6}H_{5} + HCL$

Properties.—Colourless needles; m. p. 26-27; b. p. 262. On boiling with potassium dichromate and sulphuric acid it is oxidised to henzophenone, $C_6H_5CH_2C_6H_5 + O_2 = C_6H_6CO.C_6H_5$ + H₂O. See Appendix, p. 312.

PREPARATION 102.

Triphenylmethane, $CH(C_6H_5)_3$

Friedel, Crafts, Compt. rend., 1877, 1450; E. and O. Fischer, Annalen, 1878, 197, 252; Biltz, Ber., 1893, 26, 1964.

200 g	rms.	(230 c.c.) henzene.
40	"	(26 c.c.) chlorafarm.
30	"	aluminium chloride.

The benzene and chloroform are mixed together and dehydrated over calcium chloride overnight before use. The liquid is then decanted into a retort connected with an upright condenser,* and the powdered aluminium chloride added in portions of about 5 grams at a time at intervals of five minutes and well shaken. On the addition of the chloride the reaction sets in spontaneously, and the liquid begins to boil with evolution of hydrochloric acid. The aluminium chloride gradually dissolves, forming a dark-brown liquid. The reaction is completed by hoiling for half an hour on the sand-bath. When cold, the contents of the retort are poured into an equal volume of cold water, which decomposes the aluminium compound with evolution of heat, and the free hydrocarbon dissolves in the excess of henzene with a reddish-hrown colour. The upper layer of benzene is separated from the aqueous portion, and the former dehydrated over calcium chloride. The excess of benzene is distilled off on the water-liath, and the dark-coloured residuo fractionated up to 2007. It is then distilled in zurno from a retort without condenser. At first an oil distils, which consists of impure diphenylinethane. When most of the diphenyl compound has passed over, the distillation suddenly slackens. The receiver is now changed, and the retort more strongly

heated. An orange-coloured oil posses over, which crystallises in the receiver. The distillation is continued until the distillate nolonger solidifies on cooling. A black, resinous mass remains in the retort. The crude triphenylmethane in the receiver is recrystallised from hot benzene, with which it forms a crystalline compound of the formula $C_{18}H_{16}C_6H_6$. This is again crystallised. By heating the substance on the water-bath it loses hencene, and the hydrocarbon is finally crystallised from hot alcobol. Yield, 25 grams.

 $\operatorname{CHCl}_{\mathfrak{g}} + \operatorname{3C}_{\mathfrak{g}}\operatorname{H}_{\mathfrak{g}} = \operatorname{CH}(\operatorname{C}_{\mathfrak{g}}\operatorname{H}_{\mathfrak{g}})_{\mathfrak{g}} + \operatorname{3HCl}_{\mathfrak{g}}$

//m/crfi-x. Colourless plates : m. p. 92"; b. p. 366".

Relations. Synthesis of Pararosaniline. Dissolve a gram of the hydrocarbon in about 5 c.c. cold faming nitric acid, pour into water, filter, wosh, dry on porons plate, and dissolve in 5 c.e. glacial acetic acid. Add a gram of zine dust on the point of a knife gradually, and shake up. The colour changes to brown, and the leuco-base of pararosaniline is formed. It is diluted with water and precipitated by ammonia. It is then filtered and dried. On gently warming the dry precipitate with a few drops of concentrated hydrochlorie acid in a porcelain hasin and then diluting with water, a magenta colouration is produced from the formation of pararosaniline hydrochloride (E. and O. Fischer). See Appendix, p. 312.

PREPARATION 103.

Benzaldehyde Green (Malachite Green)

(Tetramethyldiaminotriphenylmethane),

$$C_{q}^{+}C_{q}^{-}\Pi_{2}^{+}$$

 $C_{q}^{+}C_{q}^{+}\Pi_{3}^{-}\mathbb{N}(C\Pi_{3})_{2}^{+}$
 $C_{q}^{-}\Pi_{4}^{-}\mathbb{N}(C\Pi_{2})_{2}^{-}C\Pi_{3}^{-}$

O. Fischer, Annalen, 1883, 217, 250, 262.

50 grms. dimethylaniline.

- 20 " benzaldehyde.
- 40 " zinc chloride (fised and powdered).

A mixture of the above is heated on the water-bath in a porcelain basin until the smell of henzaldehyde has disappeared

(4 hours). The viscous mass is melted in boiling water, transferred to a round flask $(1\frac{1}{2})$ litre) and distilled in steam until no more dimethylaniline passes over. On cooling, the base adheres to the flask and is washed by decantation. It is recrystallised from absolute alcohol and is colourless. The yield is nearly theoretical. This is the leuco-base, and is formed according to the following equation:

$$C_{6}H_{5}CHO + 2C_{6}H_{5}N(CH_{3})_{2} = C_{6}H_{5}CH \begin{pmatrix} C_{6}H_{4}N(CH_{3})_{2} \\ C_{6}H_{4}N(CH_{3})_{2} \end{pmatrix} + H_{2}O.$$

It is converted into the colouring matter by oxidation. Ten grams of the base are dissolved by slightly warming with dilute hydrochloric acid containing exactly 2.7 grams of hydrogen chloride (made by diluting conc, hydrochloric acid with twice its volume of water and then determining the specific gravity or titrating with standard caustic soda). The liquid is diluted with 800 c.c. water, and 10 grains of a 40 per cent. acetic acid solution added. The mixture is cooled with a few lumps of ice, and a thin paste of freshly precipitated lead peroxide containing exactly 7'5 grams PbO, (estimated by drying a small weighed sample on the water-bath) is added in the course of five minutes with frequent shaking. The product is left 5 minutes, and then a solution of 10 grams sodium sulphate in 50 c.c. water is run in and the solution filtered from lead sulphate. To the filtrate a solution of 8 grams zinc chloride in a little water is added, and then a saturated solution of common salt until no more of the dye is thrown down. It is filtered, and recrystallised by dissolving in water and adding salt solution. Yield, So per cent. of the theory of zinc salt.

$$C_{6}H_{5}CH \begin{pmatrix} C_{6}H_{4}N(CH_{3})_{2} \\ C_{6}H_{4}N(CH_{3})_{2} \end{pmatrix} + O + HCl = C \begin{pmatrix} C_{6}H_{5} \\ C_{6}H_{4}N(CH_{3})_{2} \\ C_{6}H_{4}:N(CH_{3})_{2}Cl \end{pmatrix} + H_{2}O.$$

See Appendix, p. 313.

Naphthalene, $C_{10}H_{z}$

Naphthalene is obtained from the "middle oil" in the distillation of coal-tar. It crystallises in colourless, glistening plates, which have a characteristic smell.

Properties.-M. p. 80°; b. p. 218°; sp. gr. 1'145 at 4°. It

sublimes readily, and can be distilled in steam. It is soluble in most of the common organic solvents.

Reaction.—Make strong solutions of about equivalent quantities of naphthalene and pieric acid in acetic acid, or alcohol, and pour them together. On cooling, yellow, needle-shaped crystals of naphthalene pierate separate ; $C_{10}H_8 + C_6H_2(NO_3)_3OH$; m. p. 149³.

PREPARATION 104.

Phthalic Acid, $C_{ij}\Pi_{ij}$ CO.OH I CO.OH 2

Friedländer, Theerfarbenfabrikation, iv, 164.

45 gruns, naphthalene,
120 c.e. conc. sulphurid acid.
75 gruns, mercuric sulphate.

The mixture of naphthalene, sulpharic acid, and mercuric sulphate is placed in a retort (300 c.c.). The retort is clamped with the neck sloping upwards, and heated gently over wiregaoze with occasional shaking until the liquid surface layer of naphthalene dissolves.^{*} The retort is now placed in the ordinary position, with the neck sloping down, to which a condenser tube is attached by means of a roll of asbestos paper, or a lute of plaster of Paris. The end of the condenser tube is provided with a receiver containing water (100 c.c.), and cooled in cold water.

The retort is now heated (at first cautiously and then strongly) over the bare tlame, and the contents distilled. The liquid rapidly darkens in colour. At about 250° oxidation hegins, with evolution of sulphur dioxide, which becomes very vigorous as the temperature of the liquid rises to the hoiling-point. A little naphthalene first distils, and after a time crystals of phthalic anhydride appear in the condenser tube, whilst phthalic acid collects in the receiver. The distillation is continued until the residue becomes viscid or even dry. The contents of the receiver, when cold, are filtered and washed, and then dissolved in caustic sola. Any undissolved naphthalene is removed by filtration, and the acid reprecipated by hydrochloric acid. The acid may be recrystallised from water or dibute ab obol. Yield, about 7 grams.

 $C_{10}H_8 + 9H_2SO_4 \approx C_0H_4(COOH)_2 + 2CO_2 + 9SO_2 + 10H_2O.$

Properties.—Crystallises in plates with no definite meltingpoint, as the acid passes into the anhydride on heating. Soluble in alcohol and in hot water, slightly soluble in cold water.

Reactions.—Sublime a little of the acid in a test-tube or in a clock glass covered with a filter paper and funnel. Pbthalic anhydride sublimes in long needles, m. p. 128.

$$\begin{array}{c} c \phi \\ c_{\alpha} H_{4}(C \phi \phi \Pi)_{2} = C_{\alpha} \Pi_{1} \\ c \phi + \Pi_{2} \phi, \\ c \phi \end{array}$$

Heat about 0.25 gram of the anhydride with 0.3 gram of resorcinol in a test-tabe over a small thank for a for minutes, so that the temperature remains at about 2.00. Cool, dissoive in dilute caustic soda solution, and pour into water. A green fluorescence is produced, due to the formation of theorescein (p. 187). See Alplendix, 314.

PREPARATION 105.

β Naphthalenesulphonate of Sodium, $\psi_{10} \psi_{1} S \psi_{1} S a$

Merz, Weith, Zzy., 1870, 3, 196.

50 gruns, naphthalene. 60 " conc. sulphuric acid.

The mixture is heated in a round thask (250 c.e.) in the metalbath to $100-470^\circ$ for four or live bours. The liquid is then poured into a basin of water (1 litre), which is heated up and neutralised with chalk or slaked lime in the form of a thick cream. The hot liquid is filtered through cloth, seprected out, and washed with hot water. The filtrate is evaporated on \mathfrak{k} ring-burner until a sample crystallises on cooling. The crystalline mass of the calcium [salt of naphthalene supplorate, and a solution of sodium carbonate added, until the calcium is just precipitated. The liquid is again filtered through cloth, or at the pump, washed and well pressed. The tiltrate is evaporated to crystallisation as before. The sodium naphthalene sulphonate is separated by filtration, and dried in a basin on the water-bath. The mother-liquor, on evaporation, yields a further quantity of the salt. Yield, about 60 grams.

1. $C_{10}H_s + H_2SO_1 = C_{10}H_2SO_3H + H_2O_3$

2. $2C_{10}H_{1}SO_{3}H + CaO = (C_{10}H_{1}SO_{2})_{2}Ca + H_{2}O_{2}$

 $3 - (C_{10}H_1SO_3)_2Ca + Na_2CO_3 = 2C_{10}H_1SO_3Na + CaCO_3$

Properties.—Foliated crystals; soluble in water. See Appendix, p. 305.

PREPARATION 106.

β-Naphthol, C₁₀11, OH

Eller, Annalen, 1860, 152, 275; E. Fischer, Anleitung z. d. prz. Prätharate.

30 grms. β -naphthølene sulphonate of sodium. 90 β_{22} constic soda.

j c.c. water.

The caustic soda and water are heated in a nickel 6r silver crucible, and stored with a thermometer, protected as described ander the preparation of phenol (p. 179). When the temperature reaches 250, the powdered naphthalene sulphonate is added a little at a time. When all has been added, the temperature is reised. At about 300° the mass froths up and becomes light yellow in colour, which indicates the commencement of the reaction. The temperature is maintained at $310^{\circ}-320^{\circ}$ for a few minutes, and the end of the process is indicated by the yellow mass becoming thinner and also darker in colour, and separating into two layers. The stirring is now stopped and the flame withdrawn. The product, when cold, is dissolved in a bitle water, and acidified with a mixture of equal volumes of concentrated hydrochloric acid and water.*

The naplathol is filtered off when cold, and is recrystallised rom water. Vield, 15 grams.

C₁₀II₅SO₃Na + NaOII -- C₁₀II₅ONa + Na IISO₅

Properties --- Colourless leaflets ; m. p. 122" ; h. p. 286'.

Reactions.—Add to a solution of the naphthol in water a few drops of ferric chloride. A green colouration is produced, and after a time a flocculent precipitate of dinaphthol, $C_{20}H_{14}O_{2}$.

See also Reaction 6, p. 163.

 β -Naphthyl methyl ether.—Dissolve 3'6grams β -naphthol in 12'5 c.c. 10 per cent. caustic soda solution, add 3 c.c. methyl sulphate, warm the liquid gently and shake vigorously. In a short time the naphthyl methyl ether separates as a solid mass. The product is heated for ten minutes on the water-bath, a little water is added, and the naphthyl ether filtered and washed with water. It is crystallised from alcohol and deposits in lustrous plates; m. p. 70–72°. The yield is theoretical. It may be used for analysis hy Zeisel's method.

Zeisel's Method.—The method consists in estimating methoxyl or ethoxyl groups by decomposing the substance with strong hydriodic acid and eliminating the alkyl group as alkyl iodide. The alkyl iodide is passed through an alcoholic solution of silver nitrate, which decomposes the alkyl iodide and the silver iodide is weighed.

$R.OCH_3 + HI = R.OH + CH_3I.$

The apparatus devised by W. H. Perkin, senior, is shown in Fig. 83 (*Proc. Chem. Soc.*, 1903, **19**, 1370).

It consists of a distilling flask (100 c.c.) with a long neck; thue distance between the bulb and side tube is about 20 cms. (8 ins. . It is provided with an inlet tube which terminates above the surface of the liquid and is attached at the other end with a carbon dioxide Kipp and wash-bottle containing silver nitrate solution to remove traces of hydrochloric acid or hydrogen sulphide. The side tube of the distilling flask is attached to two small 100 c.c. Erlenmeyer flasks, provided with doulie-bored rubber corks. The first bent tube which is attached to the side tube of the distilling flask is cut off helow the cork, the second terminates just above the surface of the liquid in the first flask and dips below the liquid in the second. The third or outlet tube is bent at right angles and is cut off helow the cork.

The distilling flask is heated in a basin containing glycerol. The first Erlenmeyer flask is charged with 20 c.c. alcoholic silver nitrate, and the second with 15 c.c. of the same solution which is prepared by dissolving 2 grams of fused silver nitrate in 5

220

c.c. water and adding 45 c.c. absolute alcohol. An accurately weighed quantity ($\sigma_3^{-1} - \sigma_1^{-1}$ grannol substance is introduced in a small weighing tabe into the distilling thesk and 15 c.c. of strong hydriodic acid (acid of sp. gr. 17 for Zeisel's estimations can be purchased). When the apparatus has been carefully fixed together the glycerol bath is heated to $130-140^{\circ}$ and a slow current of carbon dioxide (two bubbles a second) is passed through the apparatus. The temperature of the glycerol bath is slowly raised until the hydriodic acid begins to boil gently. A white deposit (a compound of silver iodide and nitrace) begins to

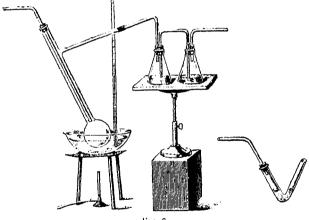


Fig. Sj.

form on the surface of the first flask and gradually settles to the batton, but usually only a trace appears in the second vessel. The operation is generally completed in one hoar; but before stopping the process it is advisable to test the vapour passing through by removing the flasks and attaching the small bent **U**-tube (shown in the Fig. and containing a little alcoholic silver nitrate solution) to the end of the side tube. If in the course of ten minutes no turbidity appears, the operation may be considered at an end, otherwise it is necessary to connect up the flask and continue the heating for another twenty minutes.

About 50 c.c. of water are heated to boiling in a heaker (250

c.c.) and the contents of both flasks gradually added and well washed out with hot water. The white precipitate changes to the yellow iodide and the alcohol is driven off.

When the top liquid is no longer opalescent but clear, the precipitate is collected in a Gooch crucible and dried and weighed as described on p. 26.

For volatile substances like anisole this method cannot be employed.

Example.-0'3150 grain naphthyl ether gave 0'468 gram Agl:

$$\frac{31 \times 0.468 \times 100}{235 \times 0.3150} = 19.6 \text{ per cent.}$$

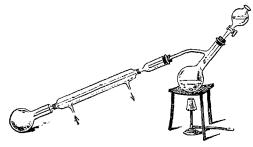
Calculated for $C_{10}H_{2}OCH_{3}:CH_{3}O = 19.6$ per cent.

 β -Naphthyl Acetate.—Boil gently 5 grams β -naphthol and 10 grams acetic anhydride for $\frac{1}{4}$ hour with air condenser and pour the product into water. Crystallise from dilute alcohol; m. p. 70°.

A. G. Perkin's Acetyl method. (*Proc. Chem. Soc.*, 1904, 20, 171). The method consists in hydrolysing the acetyl derivative in presence of alcohol and distilling off the ethyl acetate and then estimating the quantity by hydrolysis.

 $R.O.COCH_3 + C_2H_5OH = R.OH + CH_3.COOC_2H_5.$

The apparatus is shown in Fig. 84. It consists of a small distilling flask (200 c.c.) with bent side-tube which is fitted to a



F(G. 84.

long condenser A tap-funnel is inserted into the neck and the flask is heated over wire-gauze. About 0.5 gram of naphthyl acetate is accurately weighed out of a small sample tube by difference and any dust adhering to the neck of the flask washed down with 5 c.c. pure conc. sulphuric acid and 30 c.c. pure alcohol, which are slowly run in with shaking. A small fragment of porous pot is also added. Twenty c.c. half-normal alcoholic potash (see p. 210) are introduced into the roand flask (200 c.c.) which serves as receiver and 20 c.c. pure alcohol are pouredinto the tap-funnel. The liquid in the flask is slowly distilled whilst the alcohol is delivered drop by drop from the tap-funnel at about the same rate as the liquid distils. The distillation is continued until about half the balk of liquid originally present in the flask remains. This residue should be quite colourless. The receiver is now attached to a reflux condenser and boiled on the water-bath for $\frac{1}{2}$ hour and findly titrated with half-normal sublaric acid, using phenolphthalein as indicator.

The method does not give good results with acetamidacompounds like acetanilide, &c.

 $E_{comple.-0.663}$ gram naphtbyl acetate required 7.5 c.c. N/2 KOII.

$$7.5 \times 0.043 \times 100 = 23.6$$
 per cent.
2 × 0.633

Calculated for $C_{18}H_7$.O.COCH₂; $C_2H_3O = 23^{\circ}C$ per cent.

Tschugaeff's Hydroxyl Method,....This method rests upon the action of hydroxyl compounds on magnesium methyl iodide by which methane is evolved.

$$R.OH + Mg \langle 1^{CH_0} = R.MgI + CH_0$$

The apparatus is an ordinary Lange nitrometer filled with mercury, which together with the attached Erlenmeyer flask is kept at constant temperature by a flow of water through an outer jacket. The three-way cock is connected with the Erlenmeyer flask (± 50 c.c.) by stout rubbec tubing. A stock solution of magnesium methyl iodide is first prepared by mixing together in a flask connected with a reflux condenser 100 grams amyl ether distilled over sodium, ± 60 grams clean magnesium ribbon and 35°5 grams dry methyl iodide and a few iodine crystals. After the first reaction is over the mixture is heated for 1--2 hours on the water-bath with condenser to expel unchanged methyl iodide, and preserved in a vaselined stoppered vessel. About o⁻¹--o⁻¹5 gram β -naphthol is accurately

weighed in a tube which is of such a length that it rests against the side of the nitrometer flask. About 10 c.c. of the reagent are poured into the flask; the tube containing the substance, which is dissolved in a little amyl ether, is slipped in ; the flask is attached to the side tube of the nitrometer and is then cut off from the nitrometer tube by turning the tap. A little moisture and oxygen in the flask are absorbed by the reagent and the pressure falls. After standing for $\frac{1}{4}$ hour the nitrometer tube is nearly filled up with mercury, the tap is withdrawn for a moment to readjust pressure and the tube then completely filled with mercury. The tap is now turned so as to establish communication between the flask and nitrometer tube and the mercury reservoir lowered. The tube containing the solution of the naphthol is inverted and shaken. Evolution of methane rapidly occurs and in a short time the volume remains constant. The volume, temperature and pressure are read off and the percentage of hydroxyl calculated.

Example.—0.120 gram β -naphthol gave 20 c.c. methane at N.T.P.

 $\frac{20 \times 17 \times 100}{2240 \times 0.120} = 12.6.$

Calculated for $C_{10}H_7OH$; OH = 11.8 per cent.

(Tschugaeff, Ber., 1902, **35**, 3912; Hibbert and Sudborough, Proc. Chem. Soc., 1903, **19**, 285; Zerewitinoff, Ber., 1907, **40**, 2023.) See Appendix, p. 315.

PREPARATION 107.

OK

Naphthol Yellow, SO₃K NO₂

Friedländer, Theerfurbenfabrikation, I, 322, II., 215; Cain and Thorpe, The Synthetic Dyestuffs, p. 226.

20 grms. a-naphthol.

80 " (45 c.c.) conc. sulphuric acid.

40 ,, (30 c.c.) conc. nitric acid (sp. gr. 1.4).

The mixture of *a*-naphthol and sulphuric acid is heated for 2 hours to 120° and then dissolved in 120 c.c. water. The solu-

tion is cooled to 20° and stirred mechanically whilst the nitric acid is run in drop by drop. As the temperature should not rise above 40° it will be found necessary at the beginning to cool the vessel in a freezing mixture. After the nitric acid has been added the stirring is continued for another $\frac{1}{2}$ hour and the product is then left overnight. The naphthol yellow crystallises out and is filtered and washed with small quantities of a cold, saturated solution of salt. The precipitate is then dissolved in a large basin of hot water and potassium carbonate solution added until the liquid gives an alkaline reaction. On cooling, the potassium salt separates in small orange needles, and is filtered and dried on a porous plate. Yield, 20-25 grams.

$$\begin{split} C_{10}H_{7}OH + & 3H_{2}SO_{4} = C_{10}H_{4}(OH)(SO_{3}H)_{3}.\\ C_{10}H_{4}(OH)(SO_{3}H)_{3} + & 2HNO_{3} = C_{10}H_{4}(OH)(NO_{2})_{2}SO_{3}H \\ & + & 2H_{2}SO_{4}.\\ & 2C_{10}H_{4}(OH)(NO_{2})_{2}SO_{3}H + & K_{2}CO_{3} = & 2C_{10}H_{4}(OH)(NO_{2})_{2}SO_{3}K \\ & + & CO_{2} + & H_{2}O. \end{split}$$

See Appendix, p. 315.

PREPARATION 108.

Anthraquinone, C_6H_4 CO C_6H_4

Graehe, Liebermann, Annalen, Spl., 1869, 7, 284.

10 grms. anthracene (pure).

120 c.c. glacial acetic acid.

20 grms. chromium trioxide dissolved in 15 c.c. water, and then 75 c.c. glacial acetic acid added.

The anthracene is dissolved in the acetic acid by hoiling them together in a round flask ($\frac{1}{2}$ litre) with upright condenser over wire-gauze. The solution of chromium trioxide is then dropped in from a tap-finnel pushed into the top end of the condenser whilst the liquid is kept hoiling. The operation should last about an hour. The solution becomes a deep green. It is allowed to cool and poured into water (500 c.c.), which precipitates the anthraquinone in the form of a brown powder. After standing an hour, it is filtered through a large fluted filter, washed with a little

COHEN'S ADV. P. O. C.

hot water, then with warm dilute caustic soda and water again. Yield, 10-12 grams.

Sublimation.—A portion of the dry substance may be purified by sublimation. It is placed (2-3 grams) on a large watch-glass, which is heated on the sand-hath over a very small flame. The watch-glass is covered with a sheet of lilter paper, which is kept flat by a funnel placed above. After five minutes or so pale yellow, needle-shaped crystals of anthraquinone will have sublimed on to the filter paper.

$$C_{6}H_{4} \leftarrow C_{6}H_{4} + 2CrO_{3} + 6C_{2}H_{4}O_{2} = C_{6}H_{4} \leftarrow CO_{CO}C_{6}H_{4} + H_{3}O + Cr_{3}(C_{3}H_{4}O_{2})_{cc}$$

Properties.—Yellow needles: m. p. 277; sublimes at 250; b. p. 382° ; insoluble in water, soluble in acetic acid, less soluble in henzene and other organic solvents.

Reaction.—Add a little dilute caustic soda to a small quantity of anthraquinone, and then a little zinc dust. On beating to boiling, an intense red colouration is produced, which disappears on shaking. Sodium oxanthranolate, $C_6H_4 < CH_4 < CH_4$

PREPARATION 109.

Anthraquinone β -monosulphonate of Sodium,

$$C_6H_4$$
 CO C₆H₂SO₃Na + H₂O

Graebe, Liebermann, Annalen, 1871, 160, (31; A. G. Perkin. Private communication

30 grms. anthraquinone.

30 " funding sulphuric acid (40 per cent. SO₃).¹

The 40 per cent, furning sulphuric acid is removed from the hottle by cautionsly melting it in a sand-hath, and it is then weighed out in a flask ($\frac{1}{4}$ litre). The anthraquinoue is added, and the flask attached by a cork to an air-condenser. The

226

¹ As furning subhuric acid is difficult to keep in an ordinary subparent bottly without absorbing moisture, it is advisable to cost the slopper with a layer of paraffin wax, and a substantial covering of plaster of Paris above this.

mixture is heated in a paraffin or metal-hath to 150-160° for 8 hours. The dark coloured mass is poured whilst hot into a large hasin containing about a litce of cold water, and hoiled for an hour. The unattacked anthraquinone, which does not dissolve, is removed by filtration at the pump. The precipitate is then replaced in the basin and hoiled up again with about 4 litre of water, filtered and finally washed once or twice with boiling water. The combined filtrate and washings, which have a deep brown colour, are evaporated with the addition of or2 gram of potassium chlorate until about 3 litre of liquid remains. -It is now nearly neutralised with sodium carbonate solution (about (20 grams soda crystals) but not completely, as the sodium salt of the monosulphonic acid is less soluble in presence of acid. It is therefore convenient to your out half a test-tube of the acid liquid, and proceed to neutralise the remainder. The small quantity of acid liquid is then replaced. The liquid is evaporated on the water-bath until a scum covers the surface, and it is then left to cool. The sodium salt of the sulphonic acid crystallises in pale yellow, silky crystals, and is separated at the pump. After being washed three or four times with a very little slightly acid water, it is dried on a porous plate. Yield, 20-25 grams. A further quantity of the salt may be obtained by evaporating the mother-liquor, but it is liable to contain sodium sulphate.

$$C_{11}H_8O_2 + H_2SO_4 = C_{14}H_7O_2 \cdot SO_3H + H_2O_2$$

Properties.—The sodium salt of the sulphonic acid crystallises, when pure, in colourless leaflets, slightly soluble in cold water, insoluble in alcohol.

PREPARATION 110.

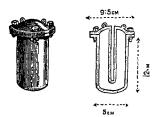
Alizarin, $C_0 H_1 < CO \\ CO \\ CO \\ C_0 H_2 < OH \\ \beta$

Graehe, Liebermann, Annalen, Spl., 1869, 300; Perkin, Engl. Patent, (869, No. 1948; A. G. Perkin. Private communication.

20 grms, anthraquinone monosulphonate of sodium.

- 90 " caustic soda
 - 5 " potassium chlorate.

The caustic soda is dissolved in about half its weight of water, and is added hot to the anthraquinone sulphonate of sodium, previously mixed into a paste with the Potassium chlorate dissolved in about 50 c.c. of water. The mixture, which forms a stiff paste, is transferred at once to a small metal pressure tube of steel or phosphor-bronze of the shape and dimensions shown



The thickness of the metal is a cut. Fig. 85. in Fig. 85^{1} The mixture fills it about two-thirds full. A sheet of asbestos cardboard is inserted between the body and the top of the vessel, and the metal top is then screwed firmly on. The pressure tube is heated for three hours in a paraffin or oil-bath, so that the thermometer inserted into the inner tube, which contains a little paraffin, registers 190-200°. The clark violet

coloured mass, after cooling, is scraped out and digested with boiling water for an hour. Milk of lime is added until the This can be ascerviolet calcium alizarate is all precipitated. tained in a small filtered sample by adding a little milk of line, when no violet precipitate should be formed. The precipitate is filtered at the pump and washed with boiling water until the filtrate is no longer red. The red filtrate contains a little monohydroxyanthraquinone, which may be precipitated by hydro-The calcium alizarate on the filter is suschloric acid. pended in a large quantity of hot water, and decomposed by adding hydrochloric acid. The alizarin, which separates as an orange, flocculent precipitate, is filtered cold, washed about eight times with cold water, and finally dried and crystallised from alcohol or preferably cumene. Yield, 10-15 grams.

 $3C_{14}H_{5}O_{2}SO_{3}Na + 9NaOH + 2KClO_{3} = 3C_{14}H_{6}O_{2}(ONa)_{2} + 3Na_{2}SO_{4} + 2KCI + 6H_{2}O_{2}$

Properties. Orange needles; m. p. 289—290°; sublimes completely at 140° without decomposition; soluble in alkalis with a deep purple colour (sodium alizarate). It is recluced to anthracene on heating with dry zinc dust.

1 The apparatus was made for us by West's Gas Improvement Co., Miles Platting, Manchester.

Reaction.—Make a small quantity of solution of alizarin in caustic soda, and pour into a beaker containing a strong solution of alum. The insoluble aluminium alizarate is precipitated as a red lake. See *Appendix*, p. 316.

PREPARATION 111.

Isatin from Indigo,
$$C_{c}H_{i}$$

Erdmann J. prakt. Chem., 1841, 24, 11; Knop, Jahresd. 1865, 580.

100 grms. indigo (in fine powder).

50 c.c. conc. nitric acid diluted with 10 c.c. water.

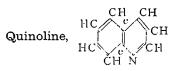
Mix up the indigo into a paste with 300 c.c. of boiling water in a large basin. Heat to boiling and remove the flame. Then add the nitric acid to the hot liquid from a tan-funnel at the rate of a drop or two a second, so that it is all added in the course of twenty minutes, and stir well all the time. The mass, which is at first pasty, froths up, and towards the end becomes thinner. Boil up for about two minutes, as soon as the acid has all been added, and then pour out about half the liquid into a second large basin and add a litre of boiling water to each. Boil up for live minutes, and decant from the floating lumps of tarry matter through a large fluted filter paper previously moistened with water. Add another litre of hot water to each basin, boil up, and filter. Evaporate the combined red coloured filtrates to about cl litre, and filter again, if necessary, from a further deposit On cooling, a quantity of red crystals discoloured with of tar. tar will separate. Filter and concentrate the filtrate. Redissolve the crystals in the smallest quantity of boiling water, and let the liquid cool somewhat, so that some of the tarry matter may separate; filter and evaporate the filtrate, until crystals of isatin nearly cover the surface; then cool and filter off the red crystalline deposit. A further quantity of crystals may be obtained by evaluating the mother-liquors, which must be frequently filtered from tarry deposit. The crystals obtained in this way may he purified by dissolving them in caustic potash solution, and adding concentrated hydrochloric acid to the clear liquid so long as a black precipitate is formed. The liquid is then filtered, and the purified is at in completely thrown down in the filtrate with more acid. The substance is then filtered and recrystallised from water. Yield, about 10 grams.

$$C_{10}H_{10}N_2O_2 + O_2 = 2C_8H_6NO_2$$

Properties. - Red monoclinic prisms; m. p. 201°; soluble in hot water and alcohol.

Reaction.—Dissolve a few crystals in concentrated sulphunic acid in the cold and shake up with a little coal-tar benzene. A blue colour due to thiophene is produced. See Appendix, p. 318.

PREPARATION 112.



Skraup, Monatsh., 1830, 1, 316; (881, 2, 14c; Königs, Ber., 1880, 13, 91 c.

24 grms. nitrolienzene.

38 ,, aniline.

120 " glycerol.

100 ,, conc. sulphuric acid.

A large round flask (13-2 litres) is attached to an upright condenser. The mixture of nitrobenzene, aniline, glycerol, and sulphuric acid is poured in and heated on the sand-bath unitil the reaction sets in (ten to fifteen minutes), *i.e.* until white valoours rise from the liquid. The flask is now raised from the sandbath or the humer extinguished, and when the first reaction is over the contents are gently hoiled for two to three hours. The dark coloured product is diluted with water, and unchanged nitrobenzene driven over with steam. The residue is mude strongly alkaline with caustic soda, and the oily layer (gulinoline and aniline) distilled off with steam. In order to remove the aniline present, the distillate is acidified with sulphuric acid, and sodium nitrite added, until a sample of the liquid ceases to give the aniline reaction with sodium hypochlorite. It is then boiled, whereby the aniline is converted into phenol. The biquid is again made alkaline with caustic soda, and submitted to a third distillation with steam. The distillate is extracted with ether, dehydrated over solid caustic potash, and, after decanting and driving off the ether, the residue is distilled. Yield, 40 grams of a pale yellow oil.

 $C_{9}H_{7}NH_{2} + C_{3}H_{5}(OH)_{3} + O = C_{9}H_{7}N + 4H_{2}O.$

Properties.—Colourless liquid; h. p. 237⁹; sp. gr. 1¹108 at o; insoluble in water ; soluble in alcohol and ether.

Reactions.—1. Dissolve a few drops of quinoline in a little hydrochloric acid and add platinic chloride. Orange crystals of the chloroplatinate are deposited $(C_0H_1N)_2H_2PlCl_c+H_2O$.

2. Add to a solution of quinoline in acid, notassium chromate solution; the dichromate, $(C_{\eta}[l_{1}N)_{2}H_{2}Cr_{2}O_{5})$, is precipitated.

3. Add to 1 c.c. of quinoline 1 c.c. of methyl iodide and warm. A reaction sets in, and on cooling, the quaternary ananonium iodide, $C_{3}ll_{7}N.Cll_{2}l$, crystallises in yellow crystals.

4. To a few draps of quinoline add a solution of hromine in chloroform. A crystalline compound, $C_{3}H_{7}N.Br_{2}$, is formed. See Appendix, p. 318.

PREPARATION 113.

Quinine Sulphate from Cinchona Bark,

 $C_{20}H_{21}N_2O_2SO_1H_2+8H_2O_1$

Pelletier, Caventou, Ann. Chim. Phys., 1820, (2), 15, 291.

100 grms, cinchona hark (ground in a coffee mill). 20 " quicklime.

Slake the quickline, and mix if into a thin cream with 200 c.c. water. Four the liquid into a hasin containing the powdered bork and stir up the mass well. Dry the mixture thoroughly on the water-bath, taking care to powder up the lumps that ball together. When cold place the powder in a flask, pour over it 200 c.c. chlorofurm, and let the mixture stand overnight. Filter through a porcelain funnel and wash with a further 200 c.c. chlorofurm. The chloroform solution, which has now a faint yellow colour, is shaken up well with 50 c.c. and again with 25 c.c. dilute sulphuric acid, and then with water until the aqueous solution has no longer a blue fluorescence. The combined acid and aqueous extracts are carefully neutralised

with ammonia and the liquid concentrated on the water-bah until crystals of quinine sulphate hegin to form on the surface. The liquid is allowed to cool and filtered. A further quantity of crystals may be obtained from the mother-liquor by evaporation, but the product is not so pure. The crystals are parified by recrystallisation from water. Yield, 1 to 2 grams, or more, according to the quality of the bark.

Properties.—The free base, which is precipitated with sodium carbonate from a solution of its salts, crystallises with 311₂O. The anhydrous base melts at 277°; soluble in alcohol and ether.

Reactions.—Use a solution of the hydrochloride prepared by adding a few drops of hydrochloric acid to the sulphate mixed with water.

I. Add to a little of the solution a few drops of iodine solution; a lown amorphous precipitate is formed. This reaction is given hy many of the alkaloids.

2. Add chlorine water and then ammonia in excess. An emerald green colouration is produced.

3. Add sodium carbonate solution and then shake with ether. The free base is precipitated and dissolves in the ether. Decaut the ether on to a watch-glass and let it evaporate. Crystals of the base remain.

4. Dissolve in a few drops of acetic acid and odd a large volume of water. A blue fluorescent liquid is obtained. See *Appendix*, p. 309.

PREPARATION 114.

Diazobenzolimide, C_{gll} , $N \subset_{ij}^{N}$

Phenylmethyltriazole carboxylic Acid,

N.C₆H₅ N C.CH₂ C.COOH

Dinroth, Ber., 1902, 35, 1,029.

30 grms. phenylhydrazine.

45 c.c. conc. hydrochloric acid (in 400 c.c. water).

24 grms. sodium nitrite (in 50 c.c. water).

The phenylbydrazine and hydrochloric acid are mixed together, stirred mechanically and cooled with a few lumps of ice whilst the nitrite solution is added, until the test with starchiodide paper shows that an excess is present. The hydrochloride dissolves, and diazohenzolimide separates out as an oil.

$$C_0 \Pi_5 N \Pi_1 N \Pi_2 + \Pi N O_2 = C_0 \Pi_5 N \left\langle \prod_{N=2}^{N} H_2 H_2 O_2 \right\rangle$$

Part of the water is removed by a syphon and the oil is extracted with ether; after removing the ether, the diazobenzolimide is purilied by distillation in steam. It is again extracted and separated with ether as before. Yield, about 25 grams.

> 4 grms, sodium, 68 c.c. absolute alcohol, 22 grus, acetoacetic ester, 20 " diazobenzulimide,

The sodium is dissolved in the alcohol, and to the cold solution a mixture of the acetoacetic ester and diazohenzolimide is added, and then warmed to hoiling with reflux condenser. As soon as this occurs, the flask is removed and cooled, if the action becomes too violent. After the reaction is over, the mixture is heated for an hour on the water-bath with reflux condenser, when the contents of the flask become almost solid. The mass is dissolved in the smallest quantity of hot water, and the liquid, if neutral, made strongly alkaline and hoiled again for an hour. About 350 c.c. hot water are added, and sufficient hydrochloric acid to precipitate the triazole carboxylic acid. It is liltered and washed with a little water, and is then nearly pure ; m. p. 155⁺. Vield, about 27 grams.

 $N.C_{g}H_{5}$ $N.C_$

See Appendix, p. 320.

APPENDIX

NOTES ON THE PREPARATIONS

PREPARATION 1.

Ethyl Potassium Sulphate. – The combination between alcohol and sulphuric acid is not complete, a condition of equilibrium being reached before either constituent is completely converted. The reaction is known as a *reversible* one and may be represented thus :

 $C_2 H_5 O H + H_2 S O_4 \equiv C_2 H_5 H S O_4 \pm H_2 O_5$

which implies that the alkyl sulphate reacts with water, cogenerating alcohol and sulpharic acid. The free alkyl acid sulphates are, as a rule, viscid liquids, which cannot be distilled without yielding the oleline. On hoiling with water, the alcohol is regenerated. The salts are used for preparing various alkyl derivatives, such as mercaptans, thio-ethers and cyanides.

$$\begin{split} & \mathrm{SO}_{2} \underbrace{\begin{smallmatrix} \mathrm{OC}_{2} \mathrm{II}_{5} + \mathrm{KIIS} = \mathrm{C}_{2} \mathrm{II}_{2} \mathrm{SII} + \mathrm{K}_{9} \mathrm{SO}_{4} \\ & \mathrm{Eutyt\ merespeca.} \\ & \mathrm{SO}_{2} \Big\langle \begin{smallmatrix} \mathrm{OC}_{2} \mathrm{II}_{5} + \mathrm{K}_{9} \mathrm{S} \mathrm{S} \\ \mathrm{OK} \end{smallmatrix} + \begin{smallmatrix} \mathrm{K}_{9} \mathrm{S} \end{smallmatrix} = \underbrace{(\mathrm{C}_{4} \mathrm{II}_{5})_{2} \mathrm{S} + 2\mathrm{K}_{9} \mathrm{SO}_{4} \\ & \mathrm{Eutyt\ divertier.} \\ & \mathrm{SO}_{2} \Big\langle \begin{smallmatrix} \mathrm{OC}_{2} \mathrm{II}_{5} + \mathrm{KCN} = \mathrm{C}_{2} \mathrm{II}_{2} \mathrm{CN} + \mathrm{K}_{2} \mathrm{SO}_{4} \\ & \mathrm{Eutyt\ divertier.} \\ & \mathrm{Eduyt\ divertier.} \\ & \mathrm$$

Compare the action of sulphuric acid on phenol (see Prep. 74, p. 177).

PREPARATION 2.

Ethyl Bromide.—The replacement of the hydrogen by halogen (Cl, Br) may be effected by the direct action of the halogen on the paraffin.

$$C_{s}H_{g} + CI_{s} = C_{s}H_{5}CI + HCI.$$

A simpler method is to replace the alcohol *hydroxyd* by halogen by the action of hydracid (HCl, HBr, H1),

 $C_2 H_5 O[I + HC] = C_2 H_5 C[I + H_2 O]$

Or by that of the phosphorus compound (PCl₂, PBr₂, PI₃),

$$3C_2II_5OII + PCI_3 = 3C_2II_5CI + P(OII)_3$$

The preparation of ethyl hromide may be taken as an example of the first method, in which the hydracid is liberated by the reaction,

 $KBr + II_2SO_4 = IIBr + KIISO_4.$

A further example is that of isopropyl iodide: see Prep. 31, p. 110, in which the hydriodic acid is obtained by the action of water on phosphorus iodide,

$$PI_{a} + 3II_{2}O = 3III + P(OII)_{a}.$$

The action of HCl is much more sluggish than that of HBr or H1, and in the preparation of ethyl chloride a dehydrating agent (ZnCl₂) is usually added to the alcohol, which is kept boiling whilst the HCl gas is passed in. In the case of polyhydric alcohols, all the hydroxyl groups cannot he replaced by Cl hy the action of HCl. Glycol gives ethylene chlorhydrin and glycerol yields the dichlorhydrin (see Prep. 32, p. 14). The use of PBr₃, PI₃ does not necessitate the previous preparation of these substances. Amorphous phosphorus is mixed with the alcohol, and hromine or iodine added as in the preparation of methyl iodide (see Prep. 6, p. 68). PCl₅ or PCl₃ will always replace OH by chlorine in all hydroxy-compounds, including phenols, on which HCl does not act.

The alkyl halides are utilised in a variety of reactions, examples of which are given, ethyl iodide being taken as the type.

1. Aqueous potash or water with metallic oxide (Ag_2O, PbO) yields the alcohol (see Prep. 87, p. 195),

$$C_2 II_5 I + KOII = C_2 II_5 OII + KI.$$

2. Alcoholic potash gives an olefine,

 $\mathbf{C_2}\mathbf{H_5}\mathbf{I} + \mathbf{K}\mathbf{O}\mathbf{H} = \mathbf{C_2}\mathbf{H_4} + \mathbf{K}\mathbf{I} + \mathbf{H_2}\mathbf{O}.$

3. Sodium alcoholate gives an ether,

 $C_2II_5I + NaOC_2II_5 = C_2II_5OC_2II_5 + NaI.$

4. Alcoholic ammonia forms a mixture of primary, secondary and tertiary amines,

 $\begin{array}{l} C_{1}|I_{5}|+N|I_{3}-C_{2}|I_{5}N|I_{3}+1|1\\ 2C_{1}|I_{5}|+N|I_{3}-(C_{1}|I_{3})_{2}N|1+2|1|\\ 3C_{2}|I_{5}|+N|I_{3}-C_{2}|I_{3})_{3}N+1|1|. \end{array}$

The tertiary amines unite with the alkyl iodide to form the quaternary ammonium iodide, which is produced at the same time as the other products.

 $(\mathbf{C}_{2}\mathbf{H}_{5})_{3}\mathbf{N} + \mathbf{C}_{2}\mathbf{H}_{5}\mathbf{I} = (\mathbf{C}_{2}\mathbf{H}_{5})_{4}\mathbf{N}\mathbf{I}.$

5. Potassium cyanide forms alkyl cyanide,

 $C_2 \prod_5 I + KCN = C_2 \prod_5 CN + KL$

6. Potassium hydrosulphide gives the mercaptan,

 $C_2 \Pi_5 I + KS \Pi = C_2 \Pi_5 S \Pi + K I.$

7. Potassium sulphide forms the thia-ether,

 $2C_2 \prod_5 I + K_2 S = (C_2 \prod_5)_3 S + 2KI$

8. Silver mitrite gives the nitro-paraffin,

 $C_2 \square_5 I + AgNO_2 - C_2 \square_5 NO_2 + AgI.$

9. Silver salts of organic or inorganic acids yield the alkyl esters,

 $\begin{aligned} & _2C_{2}H_{5}I + Ag_{2}SO_{4} = (C_{2}H_{5})_{2}SO_{4} + 2AgI, \\ C_{2}H_{5}I + CH_{3}COOAg = CH_{2}COOC_{2}H_{6} + AgI, \end{aligned}$

PREPARATION 3.

Ethyl Ether.—This reaction is of a general character. By using a different alcohol in the reservoir from that in the tlask, a *mixed* ether may be obtained. Thus, ethyl alcohol and anyl alcohol may be combined to form ethyl anyl ether,

That the sulphuric acid acts in the above manner and net merely as a dehydrating agent appears not only from the formation of mixed ethers, but also from the fact that the sulphuric acid may be replaced by phosphoric, arsenic and benzene sulphonic acids. The ethers are also formed by the action of sodium alcoholate on the alkyl iodide (Williamson),

 $C_{2}U_{5}ONa + C_{2}U_{5}I = C_{2}U_{5}O, C_{2}U_{5} + NaI,$

and by this method mixed ethers may also be prepared.

The inertness of the ethers arises probably from the fact that the whole of the hydrogen present is united to carbon. Note the action of sodium and PCL_a on alcohol and on ether. The ethers are not decomposed with PCL_b except on heating, when they give the all-yl chlorides,

$$(C_2 \square_5)_2 O + PCl_5 = 2C_2 \square_5 Cl + POCl_5$$

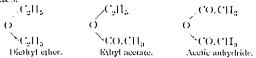
Hydracids, especially f11, have a similar action-

 $(C_2 \square_5)_2 O + 2 \square I = 2C_2 \square_5 I + \square_2 O.$

Hot, strong sulphuric acid breaks up other into othyl sulphuric acid and water,

 $(C_0[1_p]_2O + 2[1_2SO_1 - 2C_0]I_5,SO_4[1 + 1]_2O.$

Compare the action of caustic alkalis on ethers, esters and anhydrides.



PREPARATION 4.

Ethylene Bromide. "The formation of olefines by the action of cone, 11_2SO_4 and other dehydrating agents on the alcohols is a very general reaction. Among the higher alcohols the action of heat alone suffices; cetyl alcohol, $C_{16}H_{25}O_1$, gives cetylene, $C_{16}H_{25}O_1$ on heating. The olefines are also obtained by the action of alcoholic potash on the alkyl bromides and iodides,

 $C_2\Pi_5Br + KO\Pi = C_2\Pi_4 + KBr + \Pi_2O_r$

and by the electrolysis of the dibasic salts : potassium succinate gives ethylene,

 $C_{2}\Pi_{4}(COOK)_{2}=C_{2}\Pi_{4}+2CO_{2}+K_{2}(\Pi_{2}).$

The oletines combine with:

(1) Hydrogen in presence of platinum black, or buely divided nickel (see Prep. 78, p. 681).

(2) The hydracids (HCl, HBr, H1), in which case the halogen attaches itself to the carbon with the least number of hydrogen atoms.

$$\begin{array}{c} \text{CII}_{\text{it}} \text{C}\text{I}\text{I}\text{:}\text{C}\text{I}\text{I}_{\text{it}} + \text{III} = \text{C}\text{I}\text{I}_{\text{it}}\text{:}\text{C}\text{I}\text{I}\text{:}\text{C}\text{I}\text{I}_{\text{it}}.\\ \text{Propyleue,} & \text{Isopopyl iodide.} \end{array}$$

(3) The halogens (Cl, Br, I),

$$CII_2:CII_2 + Cl_2 = CII_2CI.CII_2CI.$$

(4) Conc. sulphuric acid,

$$CII_{2}: CII_{2} + O_{2}S \xrightarrow{OII} O_{2}S \xrightarrow{OII} O_{2}S \xrightarrow{OII} I_{2}: CII_{2}$$

(5) Hypochlorous acid,

$$CII_2:CII_2 + I|OCI = CII_2()II.CII_2CI.$$

Ethylene chlorhydrin.

Potassium permanganate oxides the olefine, forming in the first stage the corresponding glycol. By further oxidation the molecule is decomposed by the parting of the carbon atoms at the original double link,

$$C|I_{4}, C|I : C|I_{2} + |I_{2}O + O = C|I_{3}, C||O||, C||_{2}O||,$$

Propylene,

$$C|I_{3}, C|IO|I, C||_{2}O|| + 2O_{2} \approx C||_{3}, C|O||I + CO_{2} + 2||_{2}O,$$

Acctic acid.

Alkylene chlorides and bromides with both balogen atoms attached to the same carbon are obtained by the action of PCl_5 and PBr_5 on aldehydes and ketones.

 $\mathrm{ClI}_3,\mathrm{CO},\mathrm{ClI}_3 + \mathrm{PCl}_5 = \mathrm{ClI}_3,\mathrm{CCl}_2,\mathrm{ClI}_3 + \mathrm{POCl}_3,\\ _{\beta\beta}\mathrm{-Dichloropropaue.}$

PREPARATION 5.

Acetaldehyde.—The formation of aldehyde from alcohol prohably occurs by the addition of oxygen and subsequent elimination of water,

 $CH_{3}CH_{2}OH + O = CH_{3}CH(OH)_{2} = CH_{2}CO, H_{4}H_{2}O.$

The aldehydes may also be obtained by the reduction of acad chlorides and of anhydrides in some cases, but the method is rarely adopted. Aldehydes can only be obtained directly from the fatty acids by distilling the calcium salt with calcium formate; but in no case by direct reduction, unless in the form of lactones,

$$(C[]_a, COO)_2C_a + ([]COO)_2C_a = 2C[]_a, CO, [] + 2C_aCO_a.$$

The aldehydes are readily reduced to the alcohols. Characteristic properties of the aldehydes are the formation of aldehyde annonias, Schiff's reaction, the reduction of metallic salts and the production of *acetals* by the action of alcohol in presence of hydrocbloric acid gas (F. Fischer).

They also polymerise readily. These reactions should be compared with those of benzaldchyde (Prep. 88, p. 196). There are many reactions which are common to both aldehydes and ketones, *i.e.*, to all substances which contain a ketone CO group. Such, for example, are : (1) The formation of an additive compound with sodium bisidphite.

$$CO + NallSO_{a} \rightarrow C < SO_{3N_{3}C}$$

(2) The action of 1'Cl_{5t} which replaces oxygen by chlorine,

(3) The formation of a cyanhydrin with hydrocyanic acid,

$$>$$
CO + HCN = $>$ C $<$ C $($ CN $)$.

which on hydrolysis yields a hydroxy-acid.

(4) The formation of an oxime with hydroxylamine (see Preps. 9, p. 71, and 89, p. 197).

$$\sum CO + |I_{g}NO|| = \sum C:NO|I + |I_{g}O|$$

(5) The formation of a phenylhydrazone with phenylhydrazine.

$$CO + ||_2 N.N|I.C_6|I_5 = C:N.N|IC_6|I_5 + |I_2O.$$

(6) The formation of a semicarbazone with semicarbazide (see Peep. 100, p. 212).

$$CO + \Pi_2 N.NU.CO.N\Pi_2 = C:N.NII.CON\Pi_2 \in \Pi_2 O.$$

Both aldehydes and ketones readily indergo *condensation*, and a great variety of syntheses have been effected in this way (see Preps. 94, p. 204, and 103, p. 215).

The aldehydes unite with zinc alkyl (Wagner) and magnesium alkyl halide (Grignard, see p. 206) to form additive compounds, which decompose with water, yielding secondary alcohols.

$$\begin{split} & \operatorname{CH}_{\mathfrak{p}}\operatorname{CO}.11 + \operatorname{Zn}(\operatorname{CH}_{\mathfrak{g}})_{\mathfrak{p}} = \operatorname{CH}_{\mathfrak{g}}\operatorname{CH}_{\mathfrak{g}}^{(1)} \xrightarrow{\operatorname{COZn}\operatorname{CH}_{\mathfrak{g}}}_{\operatorname{CH}_{\mathfrak{g}}} \\ & \operatorname{CH}_{\mathfrak{p}}\operatorname{CH}_{\mathfrak{g}}^{(2)} \xrightarrow{\operatorname{CDZn}\operatorname{CH}_{\mathfrak{g}}}_{\operatorname{CH}_{\mathfrak{g}}} + \operatorname{Zn}(\operatorname{CH}_{\mathfrak{g}})_{\mathfrak{p}} + \operatorname{CH}_{\mathfrak{g}} \\ & \operatorname{CH}_{\mathfrak{p}}\operatorname{CH}_{\mathfrak{g}}^{(2)} \xrightarrow{\operatorname{CH}_{\mathfrak{g}}}_{\operatorname{CH}_{\mathfrak{g}}} + \operatorname{Zn}(\operatorname{CH}_{\mathfrak{g}})_{\mathfrak{p}} + \operatorname{CH}_{\mathfrak{g}} \\ & \operatorname{CH}_{\mathfrak{g}}\operatorname{CO}.11 + \operatorname{Mg}\operatorname{CH}_{\mathfrak{g}}^{(1)} \xrightarrow{\operatorname{CH}_{\mathfrak{g}}}_{\operatorname{CH}_{\mathfrak{g}}} + \operatorname{CH}_{\mathfrak{g}}^{(2)} \xrightarrow{\operatorname{CH}}_{\mathfrak{g}} \\ & \operatorname{CH}_{\mathfrak{g}}\operatorname{CH}_{\mathfrak{g}}^{(2)} \xrightarrow{\operatorname{CH}}_{\mathfrak{g}} + \operatorname{CH}_{\mathfrak{g}}\operatorname{CH}_{\mathfrak{g}}^{(2)} \xrightarrow{\operatorname{CH}}_{\mathfrak{g}} \\ & \operatorname{CH}_{\mathfrak{p}}\operatorname{CH}_{\mathfrak{g}}^{(2)} \xrightarrow{\operatorname{CH}}_{\mathfrak{g}}^{(2)} = \operatorname{CH}_{\mathfrak{g}}\operatorname{CH}\operatorname{OH}_{\mathfrak{G}} + \operatorname{Zn}(1))_{\mathfrak{p}} + \operatorname{CH}_{\mathfrak{g}}^{(2)} \\ \end{array}$$

Acetaldehyde, in presence of 14Cl, polymerises, forming aldal. With zinc chloride the reaction goes a step further and crotomaldehyde is formed,

PREPARATION 6.

Methyl Iodide.—Read notes on Prep. 2, p. 234.

PREPARATION 7.

Amyl Nitrite, ... The nitrites of the general formula R\O.NO are isomeric with the nitro-parallins R'NO₂. Whereas the nitrites are hydrolysed with KOII like other esters into the alcohol and the acid,

C₂11₅ONO + KOH ~ C₂11₅OH + KNO₃₄

and are decomposed by reducing agents into the alcohol and

animonia (and in some cases hydroxylanine), the primary nitroparaffins are not hydrolysed by potash, hut dissolve, forming the soluble potassium salt, and on reduction give the primary amine,

$$(C_{1})_{5}NO_{2} + 3I_{2} = C_{1}I_{5}NI_{2} + 2I_{0}O_{2}$$

Amyl nitrite is used in the preparation of diazo-salts (see Prep. 62, p. 161).

PREPARATION 10.

Acetyl Chloride.--Either PCl_{π} or PCl_{5} are almost invariably used in the preparation of acid chlorides. In the case of PCl_{5} only a portion of the chlorine of the reagent is utilised (see Prep. 98, p. 208), $POCl_{\pi}$ being produced in the reaction, The use of one or other reagent is determined by the nature of the product. If the latter has a low boiling-point the trichloride is preferred, if a high boiling-point, the pentachloride may be used and the oxychloride expelled by distilling *in vacuo* from a water-bath (see Prep. 16, p. 85). The pentachloride is more frequently used in the preparation of aromatic acid chlorides, but there are occasions, which experience can only determine, when the trichloride is preferable.

Phosphorus oxychloride and the sodium salt of the acid can also be used.

 $2CH_{\pi}COONa + POCI_{3} = 2CH_{\pi}COCI + NaPO_{3} + NaCL$

Also thionyl chloride, SOCl₂, may often be used with advantage in place of the chlorides of phosphorus,

 $CH_{p}COOH + SOCI_{2} - CH_{p}COCI + HCI + SO_{p}$

Acid chlorides react with alcohols and phenols, and in general with substances containing a "hydroxyl" (OH) group. Acid anhydrides have a similar hehaviour, and both substances may be used in determining the number of such groups in a compound. Thus glycerol forms a triacetyl derivative, whilst glucose yields a pentacetyl compound. By hydrolysing the acetyl derivative with alkali, and then estimating the amount of alkali neutralised by titration, the number of acetyl groups can be estimated (see p. 222).

The presence of the "amino" (NH₂) group is determined by a similar reaction.

The synthesis of aromatic ketones may be effected with the COHEN'S ADV. P, Q, C R

acid chlorides, using the Friedel-Crafts' reaction (see Prep. 100, p. 210), also of aliphatic ketones and tertiary alcohols with zinc methyl and ethyl, &c. (Butlerow) or magnesium alkyl halide (Grignard).

(1)
$$CH_3$$
, $COCI + Zn(CH_3)_2 = CH_3$, $C \leftarrow CI_3$
 CH_3 , CH_4 ,

An additive compound with zinc methyl is formed, in the first reaction with one molecule, in the second with two molecules, and the product in each case is then decomposed with water. The reaction with magnesium methyl iodide is similar.

PREPARATION 11.

Acetic Anhydride.—The anhydrides may be regarded as oxides of the acid radicals, just as ethers are the oxides of the alcohol radicals, and, like the ethers, both simple and mixed anhydrides may be prepared. The latter, however, on distillation decompose, giving a mixture of the simple anhydrides.

$$2 \begin{array}{c} C_2 | I_3 O \\ C_5 | I_9 O \end{array} O = \begin{array}{c} C_2 | I_2 O \\ C_2 | I_3 O \end{array} O + \begin{array}{c} C_5 | I_9 O \\ C_5 | I_9 O \end{array} O.$$

Anhydrides may also be prepared by the action of POCl₂ on the potassium salt of the acid in presence of excess of the latter, the reaction occurring in two phases:

$$\begin{aligned} & 2CH_{a}.CODK + POCI_{a} = 2CH_{a}.COCI + KPO_{a} + KCI, \\ & CH_{a}.COOK + C_{2}H_{a}OCI = (C_{2}H_{a}O)_{2}O + KCI. \end{aligned}$$

In addition to the reactions described under the Preparation, the anhydrides undergo the following changes :

I. With HCl, HBr, and HI they give, on heating, the acid chloride and free acid,

$$(CH_3CO)_2O + HCl = CH_3COCl + CH_3COOH.$$

 With Cl they form acid chloride and chlorinated acid, (Cl1₂CO)₂O + Cl₂ = Cl1₂COCl + CH₂Cl.COOH.

3. With Na analgam they are reduced to aldehydes,

PREPARATION 12.

Acetamide.—The acid amides, or simply amides, correspond to the amiges, being ammonia in which hydrogen is replaced by acid radicals, and, like the amines, exist in the form of printary secondary and tertiary amides. The following methods are used for obtaining the amides, in addition to that described under the preparation :

1. The action of ammonia on the acid chlorides or anhydrides (see Prep. 98, p. 209).

 $\begin{array}{c} \mathrm{CH}_{\mathfrak{x}}\mathrm{CO}.\mathrm{CI} + 2\mathrm{NH}_{\mathfrak{y}} \doteq \mathrm{CH}_{\mathfrak{y}}.\mathrm{CO}.\mathrm{NH}_{\mathfrak{y}} + \mathrm{NH}_{\mathfrak{4}}\mathrm{CI}.\\ \mathrm{CH}_{\mathfrak{x}}\mathrm{CO} \\ \mathrm{CH}_{\mathfrak{x}}\mathrm{CO} \\ \mathrm{CH}_{\mathfrak{x}}\mathrm{CO} \\ \end{array} \\ O + 2\mathrm{NH}_{\mathfrak{y}} \equiv \mathrm{CH}_{\mathfrak{x}}.\mathrm{CO}.\mathrm{NH}_{\mathfrak{y}} + \mathrm{CH}_{\mathfrak{z}}.\mathrm{COONH}_{\mathfrak{4}}. \end{array}$

2. The action of ammonia on the esters (see Prep. 26, p. 102).

 $CII_{a}COOC_{a}II_{b} + NII_{a} = CII_{a}CONII_{a} + C_{a}H_{b}OII.$

3. Partial hydrolysis of the cyanides by conc. hydrochloric or sulphuric acid,

 $CII_3 CN + II_2O = CII_3 CONII_2$

The alkyl amides or substituted ammonias, with both acid and alkyl radicals, also exist, and are formed by the first two of the above reactions and by heating the salt of the amine (see l'rep. 54, p. 151).

$$\begin{split} CII_3, CO, CI] + NII_2C_2 II_5 &= CII_3, CO, NIIC_2 II_5 + IICI, \\ Accetehylanide, \\ CII_3, COOII, NII_2C_6 II_5 &= CII_3, CONII, C_6 II_5 + H_2O, \\ Aniline ascence, & Accetanilide, \end{split}$$

With the exception of formamide, which is a viscid liquid, the majority of these compounds are crystalline solids. The lower members are soluble in water, and they all dissolve in alcohol or ether. Many of them distil without decomposition. They are neutral substances uniting with both mineral acids and a few of them with caustic alkalis and alkaline alcoholates to form compounds which are rapidly decomposed by water.

The hydrogen of the amido-group is also replaceable by

R 2

metals, and derivatives of acetamide of the following formulæ are known:

CH₃CONHNa, CH₃CONHAg, (CH₃CO.NII)₂Hg.

They are converted by nitrous acid into the organic acid, and in the case of substituted amides into nitrosamides,

With the latter class of substituted amides, PCl_5 forms the imidochlorides, a reaction which is usually formulated in two steps,

$$\begin{array}{l} CH_3, CO, NHC_3H_5 + PCl_5 = CH_3, CCl_2, NHC_6H_5 + I^{*}OCl_3, \\ CH_3, CCl_4, NHC_6H_5 = CH_3CCl : NC_6H_5 + HCl. \end{array}$$

The substituted amides give both imidochloride and the cyanide with PCl_s,

$$CII_{3} \cdot CONH_{2} + PCI_{3} = CH_{3} \cdot C \left\{ \begin{matrix} NH \\ C \end{matrix} + POCI_{3} + IICI \\ C \rvert I_{3} \cdot C \left\{ \begin{matrix} N \end{matrix} \right\} I = CH_{3} \cdot CN + IICI \\ \end{matrix}$$

PREPARATION 13

Acetonitrile.—The various reactions by which the nitriles or alkyl cyanides are obtained have already been mentioned in one or other of the previous notes, but they may be recapitulated.

I. By the action of KCN on the alkyl iodide or alkyl potassium sulphate,

$$C_{2}H_{3}I + KCN = C_{2}II_{3}CN + KI.$$

SO₂ $OC_{4}H_{5} + KCN = C_{2}II_{5}CN + K_{2}SO_{4}.$

2. By the action of PCl_5 (as well as P_2O_5) on the amide,

 $CH_3 \cdot CON H_2 + PCI_5 = CH_3 CN + POCI_2 + 2HCI.$

3. By heating the aldoxime with acetic anhydride,

 $CH_3 CH : NOH + (C|I_3CO)_2O = CH_2CN + 2C|I_3 COOH.$

They are compounds which are, for the most part, insoluble in water, possess an ethereal smell, have a neutral reaction, and may be distilled. The fact that they are eminently insaturated compounds is evidenced by their general behaviour towards a great variety of reagents.

1. On reduction they give the primary amine (Mendius),

 $CH_{g}CN + 2H_{g} \sim CH_{g}CH_{g}NH_{g}$

2. With HCl, 11Br, and 111 they form invidohalides (Wallach),

$$CH_3CN + HCI - CH_*C \swarrow NH CI$$

3. With alcohol and 11Cl they form the hydrochloride of the imidoethers, from which canstic alkali liberates the base (Pinner),

$$\begin{array}{l} C\Pi_{a}C\mathbb{N} \rightarrow C\Pi_{a}O\Pi \rightarrow \Pi C\Pi = C\Pi_{a}C^{\prime} \cap C_{a}\Pi_{b}^{\prime} \\ C\Pi_{a}C^{\prime} \cap C_{a}\Pi_{b}^{\prime} \rightarrow \Pi \Lambda a O\Pi = C\Pi_{a}C^{\prime} \cap \Omega_{a}\Pi_{b}^{\prime} + \operatorname{Na}C\Pi + \Pi_{a}O. \end{array}$$

These inidoethers unite with ammonia and amines and form the amidines,

$$C[]_{\#}C[\frac{N[]}{NOC_{g}I]_{5}} + N[]_{\#} - C[I_{\#}C[\frac{N[]}{N[I_{2}} + C_{2}]]_{5}OI].$$
Approximiting.

4. The latter are also formed by the direct action of ammonia on the cyanide,

$$Cll_{a}$$
, $CN + NH_{a} = Clf_{a}$, $CCNH_{NH_{a}}$

5. Hydroxylamine unites with the cyanides, forming amidoximes,

$$\mathrm{Cll}_{\mathfrak{g}} \mathrm{CN} + \mathrm{Nll}_{\mathfrak{g}} \mathrm{Oll} = \mathrm{Cll}_{\mathfrak{g}} \mathrm{C} \overset{\mathrm{NOII}}{\underset{N}{\overset{\mathrm{NOII}}{\overset{\mathrm{NOIII}}{\overset{\mathrm{NOII}}{\overset{\mathrm{NOIII}}{\overset{\mathrm{NOIII}}{\overset{\mathrm{NOII}}{\overset{\mathrm{NOII}}{\overset{\mathrm{NOIII}}{\overset{\mathrm{NOII}}{\overset{\mathrm{NOII}}{\overset{\mathrm{NOII}}{\overset{\mathrm{NOII}}{\overset{\mathrm{NOII}}{\overset{\mathrm{NOII}}{\overset{\mathrm{NOII}}{\overset{\mathrm{NOII}}{\overset{\mathrm{NOII}}{\overset{\mathrm{NOII}}{\overset{\mathrm{NOII}}{\overset{\mathrm{NOII}}{\overset{\mathrm{NOII}}{\overset{\mathrm{NOII}}{\overset{\mathrm{NOII}}}{\overset{\mathrm{NOII}}{\overset{\mathrm{NOII}}{\overset{\mathrm{NOII}}}{\overset{\mathrm{NOII}}{\overset{\mathrm{NOII}}{\overset{\mathrm{NOII}}{\overset{\mathrm{NOII}}{\overset{\mathrm{NOII}}{\overset{\mathrm{NOII}}{\overset{\mathrm{NOII}}{\overset{\mathrm{NOII}}}{\overset{\mathrm{NOII}}{\overset{\mathrm{NOII}}{\overset{\mathrm{NOII}}}{\overset{NOII}}{\overset{NOII}}{\overset{NOII}}{\overset{NOII}}{\overset{NOII}}{\overset{NOII}}{\overset{NOII}}{\overset{NOII}}{\overset{NOII}}{\overset{NOII}}{{\r}{\overset{N$$

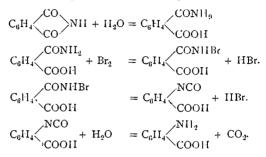
6. With H₂S the thiamides are formed,

$$CH_{9}CN + H_{9}S = CH_{9}CS.NH_{9}$$

PREPARATION 14

Methylamine Hydrochloride.--This reaction, which yields the primary amine, is applicable, not only to the aliphatic, but also to the aromatic amides. The fermation of anthranilic azid from phthalimide is a process of technical importance. By the

action of bromine and caustic potash, phthalaminic acid is first formed, which then yields the amino-acid,



The primary amines may also be obtained by the following reactions :

1. Action of alcoholic ammonia on the alkyl iodides and nitrates,

$$C_2H_5I + NII_3 = C_2H_5NH_2 + HI. \quad (IIofmano.)$$

Secondary and tertiary amines are also formed (see p. 156),

 $C_2H_5ONO_2 + NII_3 = C_2H_5NII_2 + IINO_3$. (Wallach.)

2. Reduction of the following classes of compounds :

nitro-compounds cyanides oximes phenylhydrazones

 $C_2H_5NO_2 + 3H_2 = C_2H_5NH_2 + 2H_2O. \quad (V. Meyer.)$ $C_3H_5CN + 2H_2 = C_2H_3CH_2NH_2. \quad (Mendius.)$

$$\begin{split} CH_3, CH: & \text{NOII} + 2H_2 = CH_3, CII_2, NII_2 + H_2O. \quad (\text{foldschmidt.}) \\ CH_4, CH: & \text{N.NHC}_6H_5 + 2H_2 = CH_3, CH_4, NH_2 + C_6|I_5, NII_2, \quad (\text{Tafel.}) \end{split}$$

3. Hydrolysis of the isocyanides with conc. HCl, which occurs in two steps :

 $C_{2}H_{5}NC + H_{2}O = C_{2}H_{5}NII.COH$ $C_{2}H_{5}NH.COH + II_{2}O = C_{2}H_{5}NII_{2} + HCO.OH.$

The three classes of aliphatic amines (primary, secondary, and lertiary) may be distinguished by their behaviour with nitrous

acid and alkyl iodide. The primary amine is decomposed with HNO₂₂ forming the alcohol, and nitrogen is evolved,

$$C_2[t_5N]]_2 + f[NO_3 = C_2[t_5O]] + N_2 + [t_2O].$$

The secondary amine forms the nitrosamine, insoluble in water

$$(C_2[1_2)_2N1] + [1]NO_9 = (C_9[1_5)_2N.NO + [1_2O. Distribution statute.]$$

The tertiary amine is unacted on hy nitrons acid, but, unlike the other two, unites with an alkyl iodide and forms the quaternary annuonium iodide (110fmann),

> $(\mathbb{C}_2[1_5]_3\mathbb{N} + \mathbb{C}[1_3] = (\mathbb{C}_2[1_5]_3\mathbb{N}\mathbb{C}[1_3].$ Triethylmethylanonium ioilide.

The behaviour of nitrous acid with the aromatic amines is somewhat different (See Preps. 60, p. 157, and 62, p. 161).

The primary amines may also be distinguished from secondary and tertiary amines by the isocyanide reaction (p. c50), which consists in heating the amine with a little coloroform and alcoholic potash solution. An intolerable odour of isocyanide is emitted,

 $C_{2}H_{3}NH_{2} + CHCI_{3} + \frac{1}{2}KOH - C_{2}H_{3}NC + \frac{1}{3}KCI + \frac{3}{3}H_{2}O.$

PREPARATION 15.

Ethyl Acotato.—Fisters may be obtained by the direct action of the alcohol on the acid as in the case of methyl oxalate. (Prep 26, p. 101). A certain quantity of ethyl acetate is also obtained from ethyl alcohol and acetic acid, but the action, which is a *recersible* one, stops when a certain proportion of the constituents have combined (p. 234). It is represented thus:

$$\mathbb{C}_{\mu}[\mathbb{Q}_{\mu}] \to \mathbb{C}[\mathbb{I}_{\mu},\mathbb{C}[00]] \supseteq \mathbb{C}[\mathbb{Q}_{\mu},\mathbb{C}[00]\mathbb{C}_{\mu}[\mathbb{I}_{\mu}] + [\mathbb{I}_{\mu}[0]]$$

which signifies that the ester and water react and regenerate alcohol and acid, whilst the reverse process is in operation. By removing the water as it is formed by means of sulpharic acid or by distillation, this condition of equilibrium is disturbed and the reaction is completed. This does not, however, explain the fact, first discovered by Scheele and afterwards investigated by Fischer and Speier (see Prep. 99, p. 209), that a very limited quantity of cone, sulpharic or hydrochloric acid will produce the same result. According to Henry the reaction with HCl takes place in several steps,

$$\begin{split} & CH_3 \cdot COOH + C_2H_5OH = CH_3 \cdot C(OH)_2OC_2H_5. \\ & CH_3 \cdot C(OH)_2OC_2H_5 + HCI = CH_4 \cdot C(OH) \cdot CIOC_2H_5 + H_2O. \\ & CH_3 \cdot C(OH) \cdot CIOC_2H_5 = CH_3 \cdot COOC_2H_5 + HCI. \end{split}$$

Other methods for the preparation of esters are by the action of alcohol on the acid chloride or anhydride (see Reactions, p. 75), or by boiling up the dry powdered silver salt of the acid with the alkyl iodide,

$$CH_3 \cdot COOAg + C_2 II_5 I = CH_3 \cdot COOC_2 II_5 + AgI.$$

The esters are, for the most part, colourless liquids or solids of low m. p., with a fruity smell and insoluble in water. They are hydrolysed by potash (most readily with alcoholic potash) and give amides with animonia,

$$\cdot CH_{3} \cdot COOC_{2}H_{5} + NH_{3} = CH_{3} \cdot CONH_{2} + C_{2}H_{5}OH.$$

Acetanide.

PREPARATION 16.

Ethyl Acetoacetate. – The explanation of the manner in which this substance is produced has been given in the account of the preparation. The result was arrived at, not hy the isolation of the intermediate compound formed by the union of ethyl acetate with sodium ethylate, but by analogy with the behaviour of benzoic methyl ester with sodium benzylate, which gave the same additive product as that obtained by combining benzoic benzyl ester with sodium methylate, showing that such combinations could occur,

$$C_6H_5C \leftarrow ONa OCH_3 OCH_2 C_6H_5$$

Also by the fact that sodium only attacks ethyl acetate in presence of ethyl alcohol, although the quantity of the latter may be very minute. Similar reactions have been effected with either metallic sodium or sodium ethylate by Claisen, W. Wislicenns and others, of which the following examples must sollice;

$\begin{array}{c} C_{0}[1_{5}COOC_{n}]1_{2} + C[1]_{n}(COOC_{n}]1_{2} \\ \text{Tenzoit ester.} \qquad \text{Auctionster.} \end{array}$	$I_{5} = C_{0}[I_{5}CO, CH_{2}COOC_{0}H_{5}]$ $H_{\text{encodebergeb}}[betazoh ester = -I_{2}F]_{5}O[1].$
COOCg 5 C 5 COOCg 5 Pomicester, Arrivester,	$= 11.CO.C11_{g}COOC_{g}11_{g}$ Formykozetic ester. $+C_{g}11_{g}O11.$
C _a ll _a DCO, COOC _a ll _a Trailicester, t Cll _a , CDOČ _a l Aveicester,	$= C_{2}[I_{3}OCO, CO, C][I_{2}, COOC_{2}]I_{3}$ $]_{5} = Oxalylative ester. = \{-C_{2}][I_{3}O][],$

From this it would appear that *condensation* might always be effected between an ester on the one band and a compound containing the group $CH_{2}CO$ on the other. This seems very generally to be the case, and Claisen bas succeeded in producing condensation products between esters and ketones or aldehydes containing this group. (See Prep. ∞ , p. 212.)

The fortunal for ethyl acctoacctate would imply the properties of a ketone, a view which is borne out by its reduction to a hydroxy-acid,

> Cll₉, CllOll, ClL₉, COOC₂II₅, β-llydraxylautyris cater.

and by its behaviour with phenylhydrazine and hydroxylamine. The latter reactions give rise to the formation of the usual phenylhydrazone and oxime, whilst a molecule of alcohol is also removed resulting in a closed chain, in the former case phenylmethylpyrazolone, and in the latter methylbsoxazolone being formed,

$CH_{ac}CCH_{ac}CO$	CII ₃ .C.CII ₃ .CO
Normannia N. Cylla Phenylusethylpyrazohue.	Methylisoxazohune.

The "methylene" group (CH_2) standing between two CO groups, such as occurs in acetoacetic ester, is characterised by certain properties, which are shared hy all compounds of similar structure, viz., by their behaviour towards nitrous acid, diazohenzene salts, and metallic sodium or sodium alcoholate.

The first reaction leads to the formation of isonitrosoacetone,

$$\begin{aligned} \mathrm{CH}_{\mathfrak{g}}.\mathrm{CO}.\mathrm{CH}_{\mathfrak{g}}.\mathrm{COOC}_{\mathfrak{g}}\mathrm{H}_{\mathfrak{g}} + 1\mathrm{INO}_{\mathfrak{g}} &= \mathrm{CH}_{\mathfrak{g}}.\mathrm{CO}.\mathrm{CH}\mathrm{NOH} + \mathrm{CO}_{\mathfrak{g}} \\ &+ \mathrm{C}_{\mathfrak{g}}\mathrm{H}_{\mathfrak{g}}\mathrm{OH}. \end{aligned}$$

The second yields, in acetic acid solution, formasyl derivatives,

$$\begin{split} CH_{3}.CO.CH_{2}.COOC_{2}H_{5} + C_{8}H_{5}N_{2}Cl &= CII_{2}.CO.CH:N.NH.C_{6}II \\ &+ CO_{2} + C_{2}H_{5}OII + HCI, \\ CH_{3}.CO.CH:N.NHC_{8}H_{5} + C_{6}H_{5}N_{2}Cl \\ &= CH_{3}.CO.C \bigvee_{N.NH.C_{6}H_{5}}^{N:N.C_{6}H_{5}} + HCI. \\ &Acceyl diplotyl formazyl. \end{split}$$

The third is capable of the utmost variety, since the sodium in the sodium compound may be removed by the action of :

I. Iodine, which leads to the formation of acetosuccinic ester,

$$\begin{array}{l} CH_3, CO, CI1 Na, COOC_2 II_5 \\ CH_3, CO, CHN_3, COOC_2 II_5 \\ \end{array} + I_2 = \begin{array}{c} CH_3, CO, CI1, COOC_2 II_5 \\ | & + 2NaI, \\ CH_3, CO, CII, COOC_2 II_5 \\ Acetosucciuic ester. \end{array}$$

2. Alkyl iodide, wherely two atoms of hydrogen may be *successively* replaced by the same or different radicals,

$$\begin{split} \mathsf{C}|I_2,\mathsf{CO},\mathsf{CHNa},\mathsf{COOC}_2|I_5 + \mathsf{CH}_3\mathsf{I} &= \mathsf{CH}_3,\mathsf{CO},\mathsf{CH}(\mathsf{C}|I_2)\mathsf{COOC}_2|I_6 \\ &+ \mathsf{NaI}, \\ \mathsf{C}|I_3,\mathsf{CO},\mathsf{CNa}(\mathsf{CH}_3),\mathsf{COOC}_2|I_5 + \mathsf{CH}_3\mathsf{I} &= \mathsf{CH}_3,\mathsf{CO},\mathsf{C}(\mathsf{CH}_2)_2,\mathsf{COOC}_2||_6 \\ &+ \mathsf{NaI}, \end{split}$$

3. Acid chloride, which is of similar character to the foregoing process, but gives rise in some cases to the simultaneous formation of two isomeric compounds, a fact which at one time threw considerable doubt on the ketonic character of acetoacetic ester. Thus chloroformic ester and sodium acetoacetic ester produce the following two derivatives, of which the second predominates :

$$\begin{array}{c} \text{CH}_3. \text{CO.CH}(\text{CO}_2\text{C}_2\text{H}_5)_2,\\ \text{AcetyImalonic ester.} \end{array} \qquad \begin{array}{c} \text{CH}_3. \text{C}(\text{OCO}_2\text{C}_2\text{II}_5); \text{CH}.\text{CO}_2\text{C}_2\text{II}_5,\\ \text{β-Carboxethylacetoacetic ester.} \end{array}$$

The synthetic capabilities of this compound are not yet exhausted. Acetoacetic ester and its alkyl derivatives undergo decomposition in two ways, according to whether dilute alkalis and acids or, on the other hand, strong alkalis are employed. 1. With *dilute* aqueous or alcoholic caustic alkalis, or haryta, or sulphuric acid, a ketone is formed (ketonic decomposition),

 $CH_{g}CO.CH_{g}COOC_{g}H_{5} + H_{g}O = CH_{g}CO.CH_{3} + CO_{g} + C_{g}H_{5}OH.$

2. Concentrated alcoholic potash decomposes the ester into two molecules of acid (acid decomposition),

 $\begin{aligned} \mathrm{Cll}_{\sharp}\mathrm{CO}\mathrm{Cll}_{\sharp}\mathrm{CO}\mathrm{Cll}_{\sharp}\mathrm{COOC}_{\sharp}\mathrm{I}_{5} + 2\mathrm{Il}_{\sharp}\mathrm{O} = \mathrm{Cl}\mathrm{I}_{\sharp}\mathrm{COOII} + \mathrm{ClI}_{\flat}\mathrm{COOH} \\ &+ \mathrm{C}_{2}\mathrm{I}_{5}\mathrm{OII}. \end{aligned}$

If the alkyl derivatives of the ester are employed, it is possible to effect the synthesis of a series of ketones and saturated aliphatic acids, according to whether the one or other reaction is used.

Of the other synthetic processes which have been studied in connection with this substance, the following may be mentioned :

c. The monoalkyl derivatives yield with nitrous acid the isonitroso-derivative, from which the ortho-diketone may be obtained (v. Pechmann),

$$\begin{split} (\Pi_{\mathfrak{X}} \mathrm{CO}, \mathrm{CH}(\mathrm{CH}_{\mathfrak{g}}), \mathrm{COOC}_{\mathfrak{g}} | \mathrm{I}_{\mathfrak{s}} + \Pi \mathrm{NO}_{\mathfrak{g}} &\approx \mathrm{CH}_{\mathfrak{X}} \mathrm{CO}, \mathrm{C}; (\mathrm{NOH}), \mathrm{CH}_{\mathfrak{g}} \\ &+ \mathrm{C}_{\mathfrak{g}} | \mathrm{I}_{\mathfrak{s}} \mathrm{OH} + \mathrm{H}_{\mathfrak{g}} \mathrm{O}, \\ \mathrm{CH}_{\mathfrak{g}}, \mathrm{CO}, \mathrm{C}; (\mathrm{NOH}), \mathrm{CH}_{\mathfrak{g}} + \mathrm{H}_{\mathfrak{g}} \mathrm{O} &\approx \mathrm{CH}_{\mathfrak{g}}, \mathrm{CO}, \mathrm{CO}, \mathrm{CH}_{\mathfrak{g}} + \mathrm{NH}_{\mathfrak{g}} \mathrm{OH}, \\ \mathrm{DiaceCyl}, \end{split}$$

These compounds readily condense, forming derivatives of quinone,

$$\begin{array}{c|c} C\Pi_{a}, C & O & CO, C\Pi & \Pi_{a} \\ \Pi C & \Pi_{a} & CO, C & O \\ \Pi C & \Pi_{a} & CO, C & O \\ \end{array} \xrightarrow{\begin{tabular}{c} C\Pi_{a} & C\Pi_{a} & C\Pi_{a} & C\Pi_{a} \\ \hline C\Pi_{a}$$

2. Aklehyde-ammonias and acetoacetic ester yield pyridine derivatives (llantzsch),

$$\begin{array}{c|c} C\Pi_{3}, C \\ C_{2}\Pi_{3}, OCO, C \\ \Pi \\ C_{2}\Pi_{3}, OCO, C \\ \Pi \\ O \\ C_{1}\Pi_{1} \\ O \\ C_{1}\Pi_{2} \\ C_{1}\Pi_{2} \\ C_{1}\Pi_{3} \\ C_{1}\Pi_{3} \\ C_{1}\Pi_{3} \\ C_{1}\Pi_{3} \\ C_{2}\Pi_{3}O, CO, C \\ C_{2}\Pi_{3} \\ C_{2}\Pi_{3}O, CO, C \\ C_{2}\Pi_{3} \\ C_{1}\Pi_{3} \\ C$$

3. Orthoformic ester and acetoacetic ester in presence of acetic anhydride form a hydroxymethylene ester (Claisen),

 $\begin{array}{ccc} CH_{3} & CH_{3} \\ \downarrow & & \downarrow \\ CO & CO \\ \downarrow & & \downarrow \\ CH_{2} + HC(OOC_{2}H_{5})_{3} \end{array} = \begin{array}{c} C : CHOC_{2}H_{5} + 2C_{2}H_{5}OH. \\ \downarrow \\ COOC_{2}H_{5} \end{array}$

4. The derivatives of acetosuccinic ester are very numerous the compound lending itself readily to the formation of *heterocyclic* compounds (pyrrole, furfurane, thiophene, pyridine, &c., derivatives).

The impartial way in which acetoacetic ester was found to behave, sometimes playing the part of a hydroxy-compound, sometimes that of a ketone, has led to much discussion on the nerits of the formulæ proposed by Geuther and Frankland,

CH₂, C(OH):CH, COOC₂H₅. CH₂, CO.CH₂, COOC₂H₅. Genther's fornula. Frankland's fornula.

From its physical properties and from its close analogy with compounds which are known in both *desmotropic* forms, there is now little doubt that the liquid is a mixture of both compounds, the proportion of each being determined by temperature and other conditions. It is a typical example of *hutomerism*.¹

PREPARATIONS 17-18.

Monochloracetic Acid and Monobromacetic Acid. — The action of chlorine on the aliphatic acids takes place in presence of sunlight, also on the addition of small quantities of the "halogen-carriers," iodine, sulphur, and red phosphorus. By the action of iodine, ICl is formed, which decomposes more readily than the molecule of chlorine, and hydrodic acid is liberated,

 CH_3 .COOH + ICl = CH_2Cl .COOH + HI.

The hydriodic acid is then decomposed by chlorine, and ICl regenerated. Phosphorus acts by forming the chloride of phosphorus from which the acid chloride is produced, which is more readily attacked by chlorine than the acid. Sulphur behaves in a similar fashion, sulphur chloride converting the

¹ For a full discussion of the subject of tautomerism, see the author's Organic Chemistry for Advanced Students, E. Arnold, London.

acid into the acid chloride. Dromine in presence of phosphorus forms in the same way, first, the acid bromide, and in the second stage of the reaction, the bromine substitution product. The bromine in all cases attaches itself to the *a*-carbon (*i.e.*, next the carboxyl). Where no free hydrogen exists in this position, as in trimethylacetic acid, no substitution occurs. Iodine can be introduced by the action of KI on the bromine derivative,

 CH_2 br,COOH + KI = CH_2 LCOOH + KBr.

Monohalogen derivatives may also he obtained from the ansaturated acids by the action of the hydracids (HCl, HBr, H1). In this case the halogen attaches itself to the carbon farthest from the carboxyl. Thus acrylic acid gives with HBr the β -bromopropionic acid,

CligCli.CO.Oli Ellist -- CligBt.CligCOOlf.

The action of the hydracids, PCl_5 and PBr_5 , on the hydroxyacids also yields the balagen derivatives,

 $\begin{array}{l} \mathrm{CH}_{\mathfrak{a}}\mathrm{CH}(\mathrm{OH}).\mathrm{COOH} + \mathrm{H}\mathfrak{b}r, = \mathrm{CH}_{\mathfrak{a}}\mathrm{CH}\mathfrak{b}r.\mathrm{COOH} + \mathrm{H}_{\mathfrak{s}}O,\\ \mathrm{CH}_{\mathfrak{a}}\mathrm{CH}(\mathrm{OH}).\mathrm{COOH} + 2\mathrm{PCI}_{\mathfrak{a}} = \mathrm{CH}_{\mathfrak{a}}\mathrm{CH}\mathrm{CH}\mathrm{Cl}.\mathrm{COCH} + 2\mathrm{POCI}_{\mathfrak{a}}\\ + 2\mathrm{PCI}.\end{array}$

In the latter case the acid chloride must be subsequently decomposed by water to obtain the acid.

'The increase in the number of balogen atoms in the acid raises the boiling point as well as the strength of the acid as determined by its dissociation constant K.

		17, 15,	к.
Acesic acid		118°	.0018
Monochloracetic acid		185°	·1 55
Dichlogycede weid 💷		190"	5.14
Trichloraceris: acid		195°	121

Some of the transformations of monohalogen acids are illustrated by the following equations :

 $\begin{array}{rcl} \mathrm{CH}_{4}\mathrm{C}\mathrm{COOH} + \mathrm{H}_{2}\mathrm{D} & = \mathrm{CH}_{2}\mathrm{OH}\mathrm{COOH} + \mathrm{H}\mathrm{C}\mathrm{I},\\ \mathrm{CH}_{2}\mathrm{C}\mathrm{L}\mathrm{COOH} + \mathrm{KCN} & = \mathrm{CH}_{2}\mathrm{CN}\mathrm{COOH} + \mathrm{KC}\mathrm{I},\\ \mathrm{CH}_{2}\mathrm{C}\mathrm{L}\mathrm{COOH} + \mathrm{2NH}_{\pi} & = \mathrm{CH}_{2}\mathrm{NH}_{2}\mathrm{COOH} + \mathrm{NH}_{4}\mathrm{C}\mathrm{I},\\ \mathrm{CH}_{2}\mathrm{COOH} + \mathrm{2NH}_{\pi} & = \mathrm{CH}_{2}\mathrm{COOH} + \mathrm{NH}_{4}\mathrm{C}\mathrm{I},\\ \mathrm{CH}_{2}\mathrm{COOH} & = \mathrm{H}_{2}\mathrm{A}\mathrm{g}\mathrm{B}\mathrm{r},\\ \mathrm{CH}_{2}\mathrm{COOH} + \mathrm{A}\mathrm{g}_{2} & = \mathrm{H}_{2}\mathrm{C}\mathrm{H}_{2}\mathrm{COOH} + \mathrm{2}\mathrm{A}\mathrm{g}\mathrm{B}\mathrm{r},\\ \mathrm{CH}_{2}\mathrm{COOH} & = \mathrm{CH}_{2}\mathrm{COOH} + \mathrm{KI} + \mathrm{H}_{2}\mathrm{O}.\\ \end{array}$

PREPARATIONS 19-20.

Glycocoll.—By the action of primary and secondary amines, corresponding amino-acids are formed. Chloracetic acid and methylamine yield sarcosine,

$$CI \\ CH_2 + NH_2CH_3 = CH_2 + IHCI.$$

COOH

The amino-acids are further obtained by the reduction (Zn and HCl) of nitro-, oximino- and cyano-acids, thus :

$$\begin{array}{l} \text{CH}_2(\text{NO}_2).\text{COOII} + 3\text{II}_2 = \text{CH}_2(\text{N} \mid \text{I}_2)\text{COOII} + 2\text{II}_2\text{O},\\ \text{CH}_3.\text{C(NOII)}.\text{COOII} + 2\text{II}_2 = \text{CI}_3.\text{CI}(\text{NH}_2).\text{COOII} + \text{II}_2.\text{O},\\ \text{CN}.\text{COOII} + 2\text{II}_2 = \text{CH}_2(\text{N} \mid \text{I}_2).\text{COOH}, \end{array}$$

and by the action of NH_3 on the cyanhydrin of aldehydes and ketones, or simply of ammonium cyanide. The product is then hydrolysed with HCl,

$$CH_{3},COH \xrightarrow{HCN} CH_{2},CH \xrightarrow{CN} H_{3} CH_{2},CH \xrightarrow{CN} H_{3} CH_{2},CH \xrightarrow{COOII} COOII \\OH & NII_{2} & NII_{2},CH \xrightarrow{COOII} COOII$$

The amino-acids are crystalline compounds usually of a sweet taste and soluble in water. They are neutral compounds, from which it may be assumed that an inner ammonium salt is formed—



By the action of an acid chloride on the amino-acid, the hydrogen of the amino-group may be replaced by an acid radical. Hippuric acid has been synthesised in this way.

$$\begin{array}{c} NH_{2} \\ CH_{2} \\ COOII \end{array} + C_{6}H_{5}COCI = CH_{2} \\ COOII \end{array} + IIC^{\dagger} ,$$

The amino-acids are not acted on by a hot solution of caustic alkali, but on fusion with caustic soda or potash, yield the amine and CO_2 ,

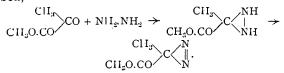
$$CH_{5}.CH = CH_{3}.CH_{2}.NH_{2} + CO_{2}.$$

With nitrous acid the hydroxy-acid is formed,

$$\begin{array}{c} \mathbf{C}\mathbf{H}_{2}\\\mathbf{C}\mathbf{H}_{2}\\\mathbf{C}\mathbf{O}\mathbf{O}\mathbf{H} \end{array} + \mathbf{IINO}_{2} = \mathbf{C}\mathbf{H}_{2}\\\mathbf{H}_{2}\\\mathbf{H}_{2}\\\mathbf{C}\mathbf{O}\mathbf{O}\mathbf{H} \end{array} + \mathbf{N}_{2} + \mathbf{H}_{2}\mathbf{O}.$$

PREPARATION 21,

Diazoacetic Ester.—The primary amines of the aliphatic series differ from those of the aromatic group in the fact that the former yield no diazo-compounds with nitrous acid. It is otherwise with the amino-esters, the ester group prohably furnishing the acid character (represented by the nucleus in the aromatic series) necessary to give stability to the compound. It should he pointed out that the two classes of compounds have not an identical structure. The formation of diazoacetic ester from pyruvic ester and hydrazine and subsequent oxidation with mercuric oxide indicates that both nitrogen atoms are attached to carbon,



In addition to the reactions described in the preparation diazoacetic ester unites with unsaturated acids and forms cyclic compounds. Fumaric ester, for example, combines in the fullowing way:—

$$\begin{array}{cccc} CH \swarrow N \\ \downarrow & N \\ COOR \end{array} + \begin{array}{cccc} CH.COOR \\ \downarrow & \\ CH.COOR \\ RO.CO.CH \\ KO.CO.CH \\ KO.CO.CH \\ RO.CO.CH \\ H \end{array} + \begin{array}{cccc} N \\ RO.OC.HC \\ \downarrow \\ N_{2} \end{array}$$

When bisdiazoacetic ester is heated with water or dilute acid it breaks up into hydrazine and oxalic acid,

$$||OOC.C|| \underbrace{ N=N \atop N=N} CH.COOH + 4H_2O = 2 \begin{vmatrix} COOH \\ 2 \end{vmatrix} + 2NH_2.NH_2$$

PREPARATION 22-23.

Ethylmalonic Acid.—Like acetoacetic ester (see p. 8_3), diethylmalonate contains the group CO.CH₂.CO. By the action of sodium or sodium alcoholate, the hydrogen atoms of the methylene group are successively repIaceable by sodium. The sodium atoms are in turn replaceable by alkyl or acyl groups. Thus, in the present preparation, ethyl malouic ester is obtained by the action of ethyl iodide on the monosodium compound. If this substance be treated with a second molecule of sodium alcoholate and a second molecule of alkyl iodide, a second radical would be introduced, and a compound formed of the general formula

 $X \\ Y \\ C(CO_2C_2H_5)_2,$

in which X and Y denote the same or different radicals.

These compounds yield, on hydrolysis, the free acids, which, like all acids containing two carboxyl groups attached to the same carbon atom, lose CO_2 on heating. Thus, ethyl malonic acid yields butyric acid. In this way the synthesis of monobasic acids may be readily effected. Malonic ester, moreover, may be used in the preparation of cyclic compounds as well as of tetrabasic and also dibasic acids of the malonic acid series (Perkin). To give one illustration : malonic ester, and ethylene hromide in presence of sodium alcoholate, yield trimethylene dicarboxylic ester and tetramethylene tetracarboxylic ester. The first reaction takes place in two steps,

 $\begin{array}{l} CiINa(COOC_2H_5)_2 + C_2|I_4Br_2 = CH_2Br.CH_2CH(COOC_2H_5)_2 + NaBr.\\ CHNa(COOC_2H_5)_2 + CH_2BrCH_2CH(COOC_2H_5)\\ CH_{2,2} \end{array}$

$$= \bigcup_{\substack{CH_2\\CH_2}} C(COOC_2H_5)_2 + NaBr + CH_2(COOC_2H_5)_2.$$

In the second step a second molecule of sodium malonic ester exchanges its sodium with the substituted malonic ester and a second molecule of NaBr is then removed.

The formation of the tetracarlioxylic ester occurs simultaneously,

$$\begin{array}{l} 2\mathrm{CHNa}(\mathrm{COOC}_{2}\mathrm{H}_{5})_{2}+C_{*}\mathrm{H}_{4}\mathrm{Br}_{x}\\ =(\mathrm{COOC}_{2}\mathrm{H}_{5})_{2}\mathrm{CHI}.\mathrm{CH}_{y}.\mathrm{CH}_{x}\mathrm{CHI}(\mathrm{COOC}_{2}\mathrm{H}_{5})_{2}+2\mathrm{Na}\mathrm{Br}\end{array}$$

The free acid derived from the ester by hydrolysis loses two molecules of CO₂ on heating, and gives adipic acid, (CDOII),CII.CII.,CII.,CII.(COOII),

= COOH.CH₂-CH₂-CH₂-CH₂-COH + 2CO₂. Cyanacetic ester has similar properties to malonic ester, inasmuch as the methylene hydrogen is replaceable by sodium and thus by alkyl groups.

CN		CN		CN
 C11,	\rightarrow	 CHNa	\rightarrow	L CHX
L COOC <u>-</u> 11,		L COOC ₂ H ₅		∣ COOC₂H₅

PREPARATION 24.

Trichloracetic Acid.—This acid may also be obtained by direct substitution of acetic acid by chlorine (Dumas) (see Prep. 17, p. 87). The oxidation of the corresponding aldehyde is, however, the more convenient method. Trichloracetic acid decomposes with alkalis on heating into carbon dioxide and chloroform,

 $CCl_{w}COOH = CHCl_{u} + CO_{w}$

The reaction resembles the formation of methane from sodium acctate when heated with soda-lime.

On reduction with sodium or potassium amalgam, trichloracetic acid is converted into acetic acid (Melsens),

 $\operatorname{CCl}_{\mathfrak{D}}\operatorname{COOH} + \operatorname{3H}_{\mathfrak{D}} = \operatorname{CH}_{\mathfrak{D}}\operatorname{COOH} + \operatorname{3HCL}$

Dichloracetic acid may also be obtained from chloral by the action of potassium cyanide and water,

 $CCl_0COH + H_2O + KCN = CHCl_0COOH + RCl + HCN$, Whereas mono- and tri-chloracetic acid are solid, dichloracetic acid is a liquid at the ordinary temperature.

PREPARATION 25.

Oxalic Acid.—The preparation of oxalic acid by the action of nitric acid on sugar was introduced by Scheele, and was used for some time as a technical process. The vanadium pentoxide acts as carrier of oxygen, being alternately reduced to tetroxide and re-oxidised. The present commercial method is to heat sawdost with a mixture of caustic potash and soda on

COHEN'S ADV. P. O. C.

iron plates to 200–220°, and to lixiviate the product with water. The acid is precipitated as the calcium salt, which is then decomposed with sulphuric acid.

PREPARATION 27.

Glyoxylic and Glycollic Acids.—The process of electrolytic reduction has heen applied successfully to a large number of organic compounds, and has not only been found to have definite practical advantages in many cases over other methods, but, on account of the ease with which it may be controlled, has elucidated the various stages in the mechanism of some of the more complex changes. The reduction of nitro-compounds is illustrated in Preps 49 and 50. The reduction of organic acids, ketones and carbonyl compounds generally has been developed by Tafel and others, and in these cases it is found advantageous to use a mercury or lead electrode. An essential feature of the process is a clean metallic surface at the cathode and the absence of foreign metallic impurities. The reduction of the carbonyl group proceeds in three steps :

$$>CO + 2H = \overset{\vee}{C}(OII) - \overset{\vee}{C}(OII)$$
$$>CO + 2H = >CIIOII$$
$$>CO + 4II = >CH_0 + H_0.$$

PREPARATION 28.

Palmitic Acid.—This acid, together with stearic and oleic acids, in the form of the glycerides, are the chief constituents of fats. Palmitin (glyceride of palmitic acid) is also found in certain vegetable oils like palm and olive oil. The acid occurs also as the cetyl ester in spermaceti and as the myricyl ester in bees-wax. It may be obtained from oleic acid by fusion with potash,

 $C_{18}II_{34}O_2 + 5O + 5KOH = C_{16}H_{21}O_2K + 2K_2CO_3 + 4II_2O.$

In the analysis of oils and fats, where the quantity of fatty acid is the chief object of the determination, it is customary to hydrolyse the substance with a standard solution of *alcoholic* potash in place of aqueous potash, and to estimate the excess of free alkali with standard acid, using phenolphthalein as indicator. The difference gives the amount of alkali neutralised by the fatty acid (see p. 210).

PREPARATION 29.

Formic Acid.—In addition to the method described, the acid is formed in the decomposition of chloral (see p. 9), cbloroform (see Prep. 8, p. 71), by the action of conc. HCl on the isocyanides,

$$C_2 I_5 NC + H_2 O = C_2 H_5 NH_2 + HCO.OH,$$

by the decomposition of aqueous hydrocyanic acid, which yields the anunonium salt,

 $HCN + 2H_{2}O = HCOONH_{4}$

and by the oxidation of methyl alcohol with potassium bichromate and sulphuric acid. It is present in the sting of ants and nettles, and is also occasionally found among the products of bacterial fermentation of polyhydric alcohols and carliohydrates. The commercial method is to act on solid NaOH with CO under pressure and at a temperature of about 100°:

CO + NaOH = HCOONa.

The calcium salt is used in the preparation of aldehydes hy heating it with the calcium salt of a higher aliphatic acid,

 $(IICOO)_{2}Ca + (CH_{3}COO)_{2}Ca = 2CH_{3}CO.II + 2CaCO_{2}.$

The reclucing action of formic acid and formates on metallic salts may be ascribed to the presence of the aldehyde group (OH)CH:O in the acid.

PREPARATION 30.

Allyl Alcohol.—Note the difference produced by the change in the relative quantities of glycerol and oxalic acid, and the temperature at which the reaction is brought about. In the case of formic acid, it is the oxalic acid alone which undergoes decomposition, and theoretically a small quantity of glycerol will effect the decomposition of an unlimited amount of axalic acid. But at the higher temperature it is the glycerol which yields the main product. Allyl alcohol being an un-

saturated compound, forms additive compounds with halogens and halogen acids. With permanganate solution it may be converted into glycerol,

 $CH_2:CH.CH_2OH + H_2O + O = CH_2OH.CHOH.CH_2OH.$

On oxidation with silver oxide it yields the corresponding aldehyde (acrolein) and the acid (acrylic acid).

PREPARATION 31

Isopropyl Iodide.—The replacement of hydroxyl by iodine in the action of phosphorus and iodine on alcohols has already been described (see Prep. 6, p. 68), but here the presence of an excess of hydriodic acid, which is due to the action of water on the phosphorus iodide,

$$PI_3 + 3II_2O = P(OH)_3 + 3III,$$

exerts in addition a reducing action on certain of the hydroxyl groups. By diminishing the proportion of phosphorus and iodine to glycerol, the reaction may be interrupted at an earlier stage, when allyl iodide is formed. This is probably due to the splitting off of iodine from propenyl tri-iodide,

$$CII_2I.CHI.CH_2I = CII_2:CH.CH_2I + I_2$$

On the other hand a larger proportion of phosphorus and iodine or conc. hydriodic acid will reduce allyl iodide to propylene,

$$\mathrm{CH}_2:\mathrm{CH}.\mathrm{CH}_2\mathrm{I} + \mathrm{IH} = \mathrm{CH}_2:\mathrm{CH}.\mathrm{CH}_3 + \mathrm{I}_2.$$

The action of hydriodic acid on glycerol is typical of the polyhydric alcohols. Hydriodic acid converts erythritol into secondary hutyl iodide, and mannitol into secondary hexyl iodide. The normal iodides are never formed.

PREPARATION 32.

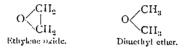
Epichlorhydrin.—It is a noteworthy fact that although hydrochloric acid can replace hydroxyl by chlorine in the case of the monohydric alcohols, the number of hydroxyl groups which are substituted in the case of polyhydric alcohols is strictly limited. Like glycerol, ethylene glycol gives a chlorhydrin,

 $CH_2OH.CH_2OH + IIC = CH_2OH.CH_2C + H_2O.$

The remaining hydroxyls can always be replaced by chlorine by the action of PCl_s . The chlorhydrius may also be obtained by the action of 11OCl on the olefones. It is a general property of these compounds to form the oxide when heated with caustic alkalis. Ethylene chlorhydrin gives ethylene oxide in this way,

$$C[I_2C].C[I_2O]I + NaO[I = CII_2.C[I_2 + NaC] +]]_2O.$$

Compounds like ethylene oxide and epichlorhydrin may be regarded as inner ethers,



These oxide: are easily decomposed. With water, ethylene oxide forms glycol; with bydrochloric acid, the chlorhydrin; with hydrocyanic acid, the cyanhydrin. Epichlorhydrin behaves similarly.

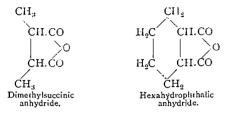
PREPARATION 33.

Succinic Acid.—Tartaric acid, like malic acid, is converted into succinic acid on reduction with HI, and the relationship of these three acids is thereby established. The constitution of succinic acid itself has been determined by its synthesis from ethylene (Maxwell Simpson). Ethylene unites with hromine, forming ethylene bromide, which yields ethylene cyanide with potassium cyanide. The latter is then hydrolysed.

СП.,		C∐ ₂ Br		CILCN		CII2.COOH
∥ C∏₂	\rightarrow	 C] I <u>_</u> Br	\rightarrow	CILCN	\rightarrow	CII, COOH

It is an interesting fact, not yet fully explained, that the alkyl succinic acids give anhydrides more readily than succinic acid, and the greater the number of alkyl groups, the more readily is the anhydride produced. Thus the anhydride of tetramethyl succinic acid is so stable that it is not decomposed by water.

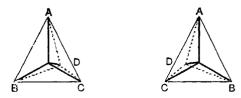
The symmetrical dialkyl succinic acids exist in two forms, each yielding a separate anhydride. From their similarity to the anhydrides of hexahydrophthalic acid, they are distinguished as cis- and trans-compounds (see Notes on Prep. 37, p. 265).



PREPARATION 34.

Ethyl Tartrate.—The speculations of Pasteur (1860) on the cause of the optical activity and hemihedry of tartaric acid and its salts, and of Wislicenus (1873) on the existence of three lactic acids, have developed in the hands of Van't Hoff and Le Bel (1874) into the present theory of stereo-chemistry or atomic space arrangement. Optical activity is found to be invariably associated with the presence in the substance of an *asymmetric* carbon atom, *i.e.* one linked to four different groups. Now every asymmetric (unsymmetrical) object like a hand or foot has its fellow; but the two do not precisely overlap, and every substance containing an asymmetric carbon atom, round which the four groups are distributed, not, as usually represented, in one plane, but in space of three dimensions, is capable of existing in two forms, which correspond to a left and right hand, or to an object and its reflected image.

This is represented by making the carbon atom the centre of a tetrahedron and attaching the four different groups to the



four solid angles. The two forms will then appear as in the Fig., in which ABCD represent four different groups. When

using actual models, it will be found that they cannot he turned so as to coincide multi two of the groups in one model have been interchanged.

The main difference between two such substances lies in their action on polarised light, the one turning it to the right (dextrorotatory) and the other to the left (laevo-rotatory), when in the liquid or dissolved state. Although every optically active substance contains at least one asymmetric carbon atom like amyl alcohol and molic acid, or two like tartaric acid (the asymmetric carbon is represented in heavy type),



the converse does not always hold; for there are many compounds which possess an asymmetric carbon atom and show no rolation. The cause of this may be, either that the substance is a mixture of equal quantities of the two forms, which hy having opposite rotations neutralise each other's effect as in the case of racemic acid, which consists of equal quantities of dextro- and laevo-tortaric acid and produces what is termed "external compensation," or the two similar asymmetric carbon atoms exist within the same molecule and neutralise each other's effect by "internal compensation," as in the case of mesotartaric acid. External compensation is generally exbinited by artificially prepared compounds as distinguished from natural products. Thus, glyceric acid from glycerol is inactive, though it contains an asymmetric carbon atom,

because it consists of a mixture of dextro- and laevo-glyceric acid in equal quantities, whereas tartaric acid, which occurs in grapes, malic acid, which is obtained from mountain ash herries, and also the sugars, terpenes, alkaloids, and a number of other natural products are all active. One of the great achievements of Pasteur in this line of research was the separation of inactive "externally compensated" compounds into their active components or "optical antipodes" or "enantiomorphs." One method of separation is described in Prep. 35. For details of other methods a book on stereo-chemistry must be consulted.

On the formation of ethyl tartrate, see notes on Prep. 15, p 247. Ethyl tartrate may also be obtained by the method described in Prep. 86, which rather curtails the operation and does not necessitate the use of more than half the quantity of ethyl alcohol required by the earlier process.

PREPARATION 35.

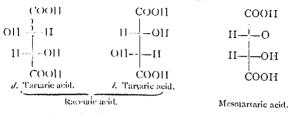
Racemic and Mesotartaric Acids.—These two acids represent two inactive types of compounds containing *asymmetric* carbon atoms (see above). Apart from certain well-marked differences in physical properties they also differ in one important feature ; racemic acid can be resolved into its optical enantiomorphs, whereas mesotartaric acid cannot. The latter belongs to what is termed the inactive indivisible type. If we examine the structural formula of tartaric acid it will be seen that it possesses two asymmetric carbon atoms, denoted in the formula by thick type.



Each asymmetric carbon atom is attached to similar groups. Let us suppose that each asymmetric carbon with its associated groups produces a certain rotation in a given direction. We mayimagine the following combinations of two similar asymmetric groups. Both produce dextro-rotation, or both produce laevo-rotation. They will represent the dextro and laevoen antiomorphs, and the mixture of the two will produce inactive racemic acid. Racemic acid is said to be inactive by *external compensation*. Suppose, finally, that the two asymmetric groups produce rotation in opposite directions. They will neutralise one another. The

264

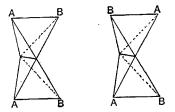
resulting compound will be inactive by *internal compensation*. Such a compound cannot be resolved by any process into its active components. The above compounds may be represented by the following projection formulæ, in which the groups must be assumed to occupy three-dimensional space (the asymmetric carbon atoms being denoted by cross-lines),



The conversion of active tartacic acid into the inactive forms is known as *racemixation*, and according to Winther is effected by the interchange of the groups round each asymmetric carlion atom successively so that part of the active acid is first converted into mesotartaric acid, which then passes into the laevo variety.

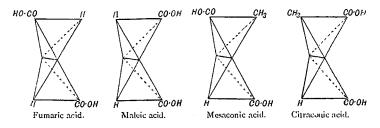
PREPARATION 37.

Citraconic and Mesaconic Acid,-The theory of Le Bel and Van't lloff has been extended to unsaturated compounds like fumaric and maleic and the above two acids, which form isomeric pairs. These two pairs of acids bear a close resemblance. It has already been observed in the course of the preparation that citraconic is readily converted into mesaconic acid. Moreover, they both yield pyratartaric acid, on reduction, but only one, citraconic acid, forms an anhydride. Maleic acid in the same way is easily converted into fumaric acid by bromine, both maleie and fumaric acid yield succinic acid on reduction, but only maleic acid forms an anhydride. The explanation is as follows: in each pair of compounds there exists two carbon atoms linked to one another by a double bond and each attached to two different groups. Van't Hoff refers the isomerism of each pair to a space arrangement, which may be represented by supposing two tetrahedra to be joined by a common edge. As the centre of each tetrahedron is occupied by a carbon atom, and the four bonds are directed towards the four corners of the tetrahedron, this space arrangement will correspond to a doubly-linked carbon. If the two spare corners of each tetrahedron are now occupied by different groups, it is possible to



produce two forms by transposing one pair of groups. Supposing A and B to represent two different groups, the above forms will result.

The two pairs of acids will be represented as follows :--



Isomerism in this case is not characterised by optical activity, as the groups lie in one plane and no structural asymmetry is possible; but is exhibited by such physical differences as solubility, melting-point, electrical conductivity, and by the fact that in the case of dibasic acids only one of the pair yields an anhydride. Maleic and citraconic acid form anhydrides, but fumaric and mesaconic acid do not. In the case of the acids which form anhydrides, the carboxyl groups are supposed to be nearer together, *i.e.* on the same side (*cis*) of the molecule, in the other case on opposite sides (*trans*) of the molecule. Maleic and citraconic are "trans"

acids. The following table gives the various physical properties, solubility, melting-point, and dissociation constant K of the two pairs of acids.

		S.	M. C.	К.
Maleit		vecy soluble	130	1.17
l'inoaca-		much tess soluble.	sublines at 200°	.003
Citraconic		' very sololde.	So°	340
Mesiconic		much less soluble.	202°	1079

I'REPARATION 38.

Urea.—In addition to the method described in the preparation, mea may be obtained by the oxidation of anhydrous potassium ferrocyanide with potassium hichronuate (Williams), or manganese dioxide at a red heat, or by the action of permanganete on a cold solution of potassium cyanide (Volhard). It has been synthesised by the action of ammonia on (1) phosgene, (2) methane, (3) chloroformic ester, and (4) ethyl carbonate.

$$\begin{split} & \quad (OCl_2 + 4Nl_3 - Nll_2 CO, Nll_2 + 2Nll_4 Cl. \\ & \quad (OCl_2 + 4Nll_3 - Nll_2 CO, Nll_2 + 2Nll_4 Cl. \\ & \quad (OCOC_2 ll_3 + Nll_3 - Nll_2 CO, Nll_2 + C_2 ll_5 Oll + Nll_4 Cl. \\ & \quad (OCOC_2 ll_3 + 3Nll_3 - Nll_2 CO, Nll_2 + C_2 ll_5 Oll + Nll_4 Cl. \\ & \quad (OCOC_2 ll_3 + 2Nll_3 - Nll_2 CO, Nll_2 + 2C_2 ll_5 Oll. \\ \end{split}$$

also (5⁴ by the action of dilute acid on cyanamide, and (6) by heating gnanidine with dilute subpluric acid or baryta.

5. $\text{CNNH}_2 \vdash \text{H}_2\text{O} = \text{NH}_2\text{-CO.NH}_2$.

6. \mathbb{N} ||: $\mathbb{C}(\mathbb{N}$ ||_2)_2 + ||_2 \mathbb{O} = \mathbb{N}| $f_2 \cdot \mathbb{C} \mathbb{O} \cdot \mathbb{N}$ ||_2 + \mathbb{N} | H_2 .

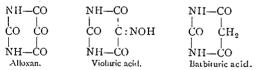
The synthesis of urea by Wöbler in 1828 is usually regarded as a turning-point in the history of organic chemistry, when organic compounds ceosed to he merely products of a vital force, associated with living animals and plants. They now assumed for the first time an independent $r\partial k$ as substances capable of synthesis by ordinary chemical means. In point of fact this is not strictly true, for Scheele had prepared oxalic acid, only previously known in wood sorrel and other plants, from cane sugar, and Döbereiner had obtained the formic acid of ants by the oxidation of tortaric acid. The formation of urea offers an interesting example of intramolecular change of which many cases are now known. See the formation of benzidine from hydrazobenzene (Prep. 51, p. 148) and aminoazobenzene from diazoaminobenzene (Prep. 70, p. 172).

PREPARATION 39.

Thiocarbamide.—This is an example of a reversible reaction, in which either animonium-thiocyanate or thiourea when heated yields the same equilibrium mixture. It may be shown by melting a little thiourea for a minute, when the presence of thiocyanate is indicated by the addition of $FeCl_{\pi}$

PREPARATION 41.

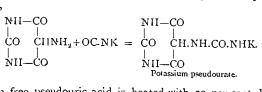
Alloxan.—The decomposition of uric acid into alloxan and area renders the constitution of alloxan of value in elucidating the structure of uric acid. The constitution is derived from the following facts : Alloxan is decomposed with caustic soda or potash into mesoxalic acid and urea, and with hydroxyIamine it combines to form violuric acid, which points to the presence of a ketone group (Baeyer). Barbituric acid and nitrouts acid also give violuric acid, and seeing that barbituric acid has been synthesised from malonic acid and urea by the action of phosphorus oxychloride (Grimaux), it is unquestionably malonyl urea. The relationship of these substances must therefore be represented as follows :



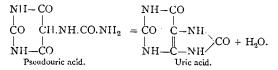
A renewed interest attaches to alloxan since E. Fischer's discovery of the new synthesis of uric acid. The steps in the synthesis are briefly the following. Alloxan and annuonium sulphite form thionuric acid, which is decomposed by hydrochloric or sulphuric acid into uramil.

268

Uramil and potassium cyanate unite to form potassium pseudourate,



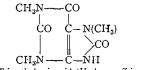
When free pseudouric acid is heated with 20 per cent. hydrochloric acid it yields uric acid,



Other synthetic methods are also known for which a book of reference must be consulted.

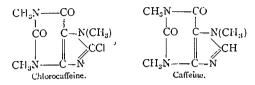
PREPARATION 42.

Caffeine.---The close relationship existing between uric acid and caffeine has long suggested the possibility of converting uric acid, a comparatively plentiful material, into caffeine, an important and costly drug, occurring only in small quantities in tea and coffee. The problem has been solved hy E. Fischer, who has succeeded in synthesising caffeine in a variety of ways. Fischer found that by using the same series of processes as described allove in the synthesis of uric acid, but substituting dimethylalloxan for alloxan, and methylamine sulphite for ammonium sulphite, trimethyl uric acid is formed, and is identical with hydroxycaffeine,



Trimethyl uric acid (Hydroxycaffeine).

Hydroxycaffeine is converted into caffeine by acting upon it with a mixture of phosphorus pentachloride and oxychloride. This forms chlorocaffeine, which is then reduced with hydriodic acid to caffeine,



The same result may be obtained in a simpler way by nethylating uric acid, and converting it into trimethyluric acid and then into caffeine; or by preparing the mono- and cli-methyl derivatives of uric acid, reducing these to the corresponding mono- and di-methylxanthines and introducing additional methyl groups into the product.

PREPARATION 44.

Tyrosine, Leucine.—It has long heen known that mineral acids and alkalis possess the property of hreaking up albuminoid substances and resolving them into the simpler amino-acids. The recent introduction by Fischer of a method of separating the amino-acids by converting them into volatile esters followed by fractional distillation *in vacuo* has led to the recognition of the wide distribution of such acids as alanine, serine, and phenylalanine, and to the discovery of two cyclic acids, pyrrolidine-carboxylic acid and hydroxypyrrolidine carboxylic acid. The following is a list of amino-acids from albuminoid substances which have been separated by fractional distillation of their esters under reduced pressure :

Ethyl ester.		b. p.	Pressure iu mm.
Glycocoll	• • • • •	57.5-52.5° 48.5° 63.5° 81.5 126.5 139 - 140° 143°	10 10 8 12 11 10 10

270

PREPARATION 45.

Grape-sugar.—Although grape-sugar yields neither a bisulphite compound nor gives Schiff's reaction under ordinary conditions, its properties are for the most part those of an aldehyde. In addition to its reducing action on copper and silver salts, and its combination with phenylhydrazine, it forms an oxime with hydroxylamine and a cyanhydrin with hydrocyanic acid. On reduction it gives the hexahydric alcohol *sorbitol*, and, on oxidation, the corresponding monobasic acid, *gluconic acid*, and the dibasic acid, *saccharic acid*,

CH_OH(CHOH)4COOH.	COOH(CHOH)4COOH.
Gluconic acid.	Saccluaric acid.

The presence of five hydroxyl groups in glucose is determined by the existence of a pentacetyl derivative. These and other facts, which cannot be discussed in detail, have led to the adoption of the present formula. The discovery of the optical antipode of grape-sugar (which is dextro-rotatory) has determined the present name of dextro-glucose to distinguish it from laevo-glucose, which is laevo-rotatory. For the synthesis of these two sugars and the other mono-saccharoses, a text-book must be consulted.

The other common sugars, which reduce alkaline copper sulphate, are fructose (laevulose), galactose, maltose and milksugar, the two latter being disaccharoses. They are most readily identified by the microscopic appearance and meltingpoint of their phenylosazones. Cane-sugar is readily distinguished from the majority of the common sugars by its indifference towards alkaline copper sulphate, until previously bailed with a few drops of dilute sulphuric acid. It is then inverted and gives the reactions for glucose and fructose.

PREPARATION 44.

Bromobenzene. -The replacement of hydrogen by the halogens Cl and Br, in the nucleus of aromatic hydrocarbons, is assisted by the presence of a "halogen carrier," the action of which has been referred to in the Note on the preparations of chlor- and hrom-acetic acids, p. 252. Iodine, iron, iron and aluminium chlorides and hromides, the aluminium-mercury couple, and pyridine all behave in this way. The action of iodine has already been explained on p. 252. Iron and its salts are supposed to act by alternately passing from the ferrous to the ferric state, the ferric salt delivering up its halogen in the nascent state,

 $2 \operatorname{FeBr}_2 + \operatorname{Br}_2 = 2 \operatorname{FeBr}_3.$ $\operatorname{FeBr}_3 = \operatorname{FeBr}_2 + \operatorname{Br}.$

The action of aluminium and its compounds is not fully understood. Pyridine probably acts by the intermediate formation of the perbrounide, as explained.

Unless a large excess of the hydrocarbon is present, the action of the halogen will effect the substitution of a second atom of hyrogen. By increasing the proportion of halogen, all the hydrogen may be ultimately replaced by chlorine or bronnine. The second halogen atom enters the ortho- and parapositions, never the meta. Another kind of compound is obtained if the halogen is allowed to act in presence of sunlight. In the case of benzene, the additive compounds, benzene hexachloride and hexabronnide, are then formed. They are very unstable compounds, and readily give off hydrochloric and hydrobromic acid. If boiled with alcoholic potash they are decomposed, forming trichloro- and tribromo-benzene,

 $C_6 II_6 CI_6 + 3 KOII = C_6 II_3 CI_3 + 3 KCI + 3 II_2 O.$

If chlorine and bromine are allowed to act upon an aromatic hydrocarbon like toluene, which has a side-chain, substitution may occur in the nucleus or the side-chain, according to the conditions. Generally speaking, in the cold and in presence of a "halogen carrier," nuclear substitution occurs, hut at a high temperature the halogen passes into the side-chain (see Prep. 86, p. 194).

The halogen derivatives of the aromatic hydrocarbons, like those of the aliphatic series, are colourless liquids or solids, denser than water, and possessing an agreeable smell, unless the side-chain is substituted. The latter substances can often be distinguished by their irritating action on the eyes and mucous membrane of the nose (see Prep. 86, p. 194).

The halogen in the aromatic nucleus is much more firmly fixed than in the case of the aliphatic compounds, c.g. brontobenzene is quite unaffected by most of the reagents which act

272

upon ethyl bronnide. The presence of *nitro*-groups, however, disturbs this stability, and the halogen in a substance like dinitrochlorobenzene is readily replaced by hydroxyl with potash, or by $N \prod_2$ with ammonia. When the halogen is in the side-chain, the substance behaves like an aliphatic compound.

PREPARATION 47.

Ethyl Benzene.—"Fittig's reaction," so-called from its discoverer, is analogous to the synthetical method employed by Wurtz for the preparation of the aliphatic hydrocarbons, as in the formation of botane from ethyl bromide,

 $2C_2 \square_5 Bc + 2Na = C_3 \square_m + 2NaBr.$

In the case of the aromatic hydrocarbons, a second sidechain may be introduced from a dihromo-derivative either simultaneously with the first, or subsequently by a repetition of the process. Both dibromobenzene and monobromotolaene may be converted into xylene.

 $\begin{array}{l} C_6[l_4Br_2+2Cll_3]+_4Na=C_6[l_4(Cll_3)_2+_2NaBr+_2Na1,\\ C_6[l_4BrCll_5]+_Cll_3I+_2Na+C_6[l_4(Cll_3)_2+_NaI+_NaBr.\\ \end{array}$

The action also takes place between aromatic hydrocarbons substituted either in the nucleus or side-chain. Bromobenzene yields diphenyl, whereas benzyl hrunnide yields dibenzyl,

$$\begin{split} & 2C_{g}[I_{2}]i_{1} + 2Na \approx C_{g}[I_{2},C_{g}]I_{5} + 2NaBr, \\ & 2C_{g}[I_{5}CI]_{2}Br + 2Na \approx C_{g}[I_{5},C]I_{2},C]I_{2}C_{g}[I_{5} + 2NaBr, \end{split}$$

This reaction does not, however, occur with the same readiness in all cases, nor does it always yield exclusively the anticipated product. Para-bromotoluene and sodium give tolyl phenyl methane and dibenzyl as well as ditolyl (Weiler). Again, *p*bromotoluene gives a good yield of *p*-xylene, the ortho-compound reacts singgishly, whilst the meta-derivative gives no xylene. Occasionally the action is vigorous, and has to be moderated by dilution with an indifferent solvent. At other times it is sluggish and has to be promoted by raising the temperature. Gften the addition of a little ethyl acetate will start the decomposition. For the synthesis of some of the aromatic hydrocarbons, it is preferable to use the Friedel-Crafts' reaction (see Prep. 102, p. 214).

COHEN'S ADV. P. O. C.

PREPARATION 48

Nitrobenzene.-The formation of nitro-compounds, by the action of strong nitric acid on the hydrocarlion, is a distinctive property of aromatic compounds, although recent researches have shown that dilute nitric acid under pressure will convert some of the paraffins, especially the tertiary hydrocarlions. into mono- and di-nitro-derivatives. The production of nitro-compounds is usually effected by strong or fuming nitric acid, or solid potassium nitrate, in presence of conc. sulphuric acid. Where the action is vigorous, as in the case of the phenols, it is necessary to use moderately dilute acid. The number of hydrogen atoms replaceable by the nitro-group (NO₃) is limited. In benzene the first nitro-group is introduced with great ease, the second less readily, and the third with some difficulty. The position taken up by the nitro-groups may be briefly stated as follows: When a negative group (nitro, carboxyl, cyanogen, aldehyde) is already present, the nitro-group enters the metaposition to the first group. In the presence of other groups (alkyl, hydroxyl, halogen, amino), the nitro-group attaches itself to both ortho- and para-positions. Benzoic acid and henzaldehyde give, on nitration, mainly meta-compounds, whereas toluene, phenol, and aniline form simultaneously ortho- and para-derivatives.

Nitro-compounds have often a yellow or red colour, are with difficulty or not at all volatile, possess a much higher boilingpoint than the corresponding halogen derivatives, and are denser than water, and insoluble in that liquid.

PREPARATIONS 49-51.

Azoxybenzene, Azobenzene, Hydrazobenzene.— Nitro-compounds yield a series of reduction products according to the nature of the reducing agent. Alkaline reducing agents : sodium methylate, zinc dust and caustic soda, stannous chloride and caustic soda, produce azoxy, azo- and hydrazo-compounds.

$C_6H_5NO_2$	C ₆ H ₅ N	C_6H_5N	C ₆ II ₅ NII
C ₆ H ₅ NO ₂ Nitrobenzene,	C_6H_{3N}	C ₆ H ₅ N	C ₀ H ₅ NH
Nurobenzene.	Azoxybenzene.	Azobeuzene.	Hydrazobenzene.

The sodium methylate acts as a reducing agent by taking up oxygen and forming sodium formate.

In the preparations, the nitrobenzene is converted hy successive steps into azoxy-, azo- and hydrazo-benzene; but, by suitably modifying the conditions, the intermediate steps may he omitted. Thus, nitrobenzene may be converted with alcoholic caustic soda and zinc dust directly into hydrazobenzene.

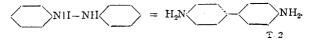
If the reduction of nitrobenzene takes place in neutral solution with zinc dust and water in presence of a little calcium or annuonium chloride, or with aluminium-mercury couple and water, β -phenylhydroxylamine is formed (see Prep. 52, p. 148).

$$C_0 II_5 NO_2 + 2II_2 = C_0 II_5 NIIOII + H_2 O.$$

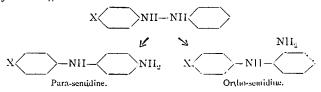
Reduction in acid solution produces an amine (see Prep. 53, p. 149). The mechanism of the change, although giving rise to such different products when carried out in alkaline, neutral, or acid solution, is not essentially different in the three cases. The first reduction product is nitrosobenzene, C₆H₅NO, followed by that of β -phenylhydroxylamine. In alkaline solution the two compounds unite with elimination of water to form azoxybenzene, which may undergo further reduction in a normal fashion giving rise to azo- and hydrazo-benzene. In acid solution, on the other hand, phenylhydroxylanine does not combine with nitrosobenzene and can then undergo further reduction. The reduction of nitrobenzene in alkaline and neutral solution is also effected, as already described, by electrolysing the liquid in contact with the negative electrode. If the process is conducted in presence of concentrated sulphuric acid p-aminophenol is obtained (Gattermann). The latter is produced by intramolecular change from phenylhydroxylamine, which is first formed,

$C_6H_5NHOH = OHC_6H_4NH_2$

Azobenzene, though not a colouring matter, may be regarded as the mother substance of the large family of azo-colours, which are, however, prepared by a totally distinct method, viz., by the action of a diazo-salt on a phenol or hase (see Prep. 62, p. 163). The intramolecular change from hydrazohenzene to henzidine is one of great technical importance. The change occurs by the transfer of the link hetween the two nitrogen atoms to the two carlion atoms in the *pura*-position,



If one of the nuclei of hydrazohenzene is already substituted in the *pura*-position, the reaction may give rise to diphenylamine derivatives, which are known as ortho- or para-semidines (Jacobson),



Benzidine and its homologues are used in the manufacture of valuable azo-colours, *congo-red*, *benzopurpurin*, &c. (see p. 291).

PREPARATION 52.

Phenylhydroxylamine. – The necessity for conducting the reduction of nitrohenzene in neutral solution has been explained in the previous note. In addition to the reagent named in the preparation, the aluminium-mercury couple in presence of water or ammonium sulphide in alcoholic solution may be also used. The conversion of nitrobenzene into *p*-aminophenol on electrolysis in acid solution will also be evident from the fact that phenylhydroxylamine readily undergoes isomeric change. Phenylhydroxylamine reacts with nitrous acid, forming a nitroso-derivative,

$$C_6H_5NHOH + HNO_2 = C_6H_5N(NO)OH + H_2O.$$

It also condenses with aldehydes in the following way :

$$C_{6}H_{5}NHOH + C_{6}H_{5}CHO = C_{\mu}H_{5}N - CH.C_{6}H_{5}.$$

Nitrosolienzene, which shares the general character of nitrosocompounds in giving rise to a green vapour or solution, is readily reduced to phenylhydroxylamine and aniline. It condenses with amino-compounds, yielding azo- or diazoderivatives.

$$C_{0}H_{5}NO + H_{2}N.C_{6}|I_{5} = C_{6}|I_{5}N = N.C_{6}II_{5} + II_{2}O.$$

$$C_{6}H_{5}NO + H_{2}N.OH = C_{6}I|_{5}N = N.O|| + H_{2}O.$$

PREPARATION 53.

Aniline.—The reduction of a nitro-compound in an acid solution is a very general method for preparing primary amines. For laboratory purposes it is customary to use tin and hydrochloric or a solution of stamous chloride crystals $(SnCl_2+2H_2O)$ in conc. hydrochloric acid or zinc dust and acetic acid. The manufacture of aniline on the industrial scale is effected by means of iron horings and hydrochloric acid; but of the latter only a fraction of the theoretical quantity, required hy the equation $Ve + 2HCl = FeCl_2 + H_2$, is employed. The main reaction is probably represented by the following equation,

 $C_{6}H_{5}NO_{2} + 2Fe + 4H_{2}O = C_{6}H_{5}NH_{2} + Fc_{2}(OH)_{6}$

When the base is volatile in steam, as in the present case, the simplest method of separation is to add an excess of alkali and to distil in steam. Otherwise the base may be separated by shaking out with other, or the tin may be precipitated in the warm solution by H_2S and the filtrate evaporated to dryness. If the compound contains more than one nitro-group, the reduction is carried out with one of the above reducing agents in the manner described, but if it is necessary to reduce only one of the nitro-groups, it is effected by the action of H_2S in presence of ammonia (see Prep. 58, p. 154). Another method, which may also be used for determining the number of nitro-groups, is to prepare an alcoholic solution of the nitrocompound, and to add an alcoholic solution of the calculated quantity of stannous chloride. In this way the reduction of the groups may be carried out in succession and estimated.

The aromatic amines are colourless liquids or solids, which may be distilled without decomposition. Although they form salts with acids, they are much weaker bases than the aliphatic amines owing to the negative character of the phenyl group. The salts have an acid reaction to litmus, whilst the free bases are neutral. The *neutralisation* of an aromatic base by acid is usually determined by the use of methyl violet, magenta, or congo-red paper. The first is turned green, the second colourless, and the third blue by free acid.

Aromatic amines, containing the amino-group in the sidechain, have the basic character and properties of aliphatic aufines.

PREPARATIONS 54-55.

Acetanilide, Bromacetanilide.--Primary and secondary bases form acetyl derivatives with acetic acid, acetyl chloride, or acetic anhydride (see Reactions, pp. 76, 77). Tertiary hases are unacted on in this way. As the acetyl derivatives are much less volatile than the original hases, the method is frequently used for separating a tertiary base from nixtures containing the other two (see Prep. 59, p. 156). The anilides are very stable compounds; they can be distilled, as a rule, without decomposition, and may be directly hrominated, chlorinated and nitrated. In these reactions, either the orthoor para- or both derivatives are formed. The remaining hydrogen atom of the amino-group may be replaced by (1) a second acid radical, by the action of acetic anhydride, (2) sodium, by the action of the metal, (3) a nitroso-group, with nitrous acid, and (4) chlorine or bromine, by the action of hypochlorous or hypobromous acid,

$C_6H_5N(CO.CH_3)_2$	Diacetanilide.
C ₆ H ₅ NNa.CO.CH ₃	Sodium acetanilide.
C ₆ H ₅ N(NO)CO.CH ₂	Nitrosoacetanilide.
C ₄ H ₅ NCl.CO.CH ₃	Acetchloranilide.

The mechanism of the change effected in producing substitution products by halogens appears to occur in two steps, the first being the addition of a molecule of halogen, prohably to the nitrogen, the second being an isomeric change accompanied (if water is present) by the elimination of halogen acid.

$$C_{6}II_{5}.NII.C_{2}H_{\sharp}O + Br_{2} = C_{6}II_{5}NII.C_{2}H_{\sharp}O$$

Br Br

 $C_6H_5NHBr_2$, $C_2H_2O = C_6H_4BrNH$, C_2H_2O , HBc.

All the anilides are hydrolysed by strong mineral acids or alkalis and the acid radical removed (see also Beckmann's reaction, Prep. 100, p. 212).

Fornamilide is a *tautomeric* compound, *i.e.*, it reacts as though it possessed the alternative formulæ,

 $C_6H_5N:CH(OH)$ $C_6H_5NH.CO.H,$

for it yields two isomeric ethers, the one, by the action of methyl iodide on the silver salt, and the other by the action of methyl iodide on the sodium compound (Comstock). Accetanilide is known in pharmacy as antifebrin, and is used as an antipyretic.

PREDARATIONS 57-58.

m-Dinitrobenzene. In the Notes on Prep. 48, p. 274, it is mentioned that the second nitro-group enters the metaposition to the lirst. This is usually the case where two acid groups are successively introduced into the hydrocarbon. Thus, benzenedisulphonic acid, obtained by heating henzene sulphonic acid (see Prep. 74, p. 177) with faming sulphuric acid, is a meta-compound.

m-Nitraniline.—The reduction product of *m*-dinitrohenzene is naturally *m*-nitraniline. The o- and p-nitranilines can be obtained by acting upon aniline or, preferably, acetanilide, with faming pitric acid.

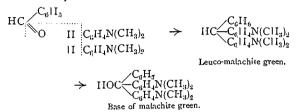
Whereas the first nitro-group of a tri- or di-nitro derivatives is rapidly and completely reduced by annuonium sulphide, the second is very slowly attacked. The rate of change appears to be determined mainly by the acidic nature of the molecule as a whole, the halogens and carboxyl playing a similar $r\partial c$ to that of the nitro-group. In all these cases hydroxylamine compounds are produced as intermediate products.

PREPARATION 59.

Dimethylaniline.—It is a well-known fact that the alkyl halides convert the primary amines into secondary and tertiary bases (110fmann). The formation of dimethylaniline is probably due to the action of CH₃Cl, which is formed, as an intermediate product, by the action of hydrochloric acid on the methyl alcohol. There is always a small quantity of monopathylaniline, $C_{\rm x}H_{\rm 5}N11CH_{\rm 50}$ produced at the same time. The three bases namet well be separated by fractional distillation, as their boiling points lie too near together,

Aniliay				180°.
Methylapiline .				192°.
Dissethylaniline		•		192°.

It is for this reason that the action of acetic anhydride is utilised, which only unites with the primary and secondary base. Dimethylaniline is a weak base, which, like aniline, is neutral to litmus, but gives no stable salts. It is used in the preparation of malachite green (henzaldehyde green) by heating together dimethylaniline, benzaldehyde, and solid zinc chloride. The product (leuco-malachite green) is then oxidised with lead peroxide and hydrochloric acid (see p. 216),



The latter, in presence of the hydrochloric acid, is converted into the hydrochloride,

$$HOC \leftarrow C_{c}^{C_{0}H_{5}} C_{c}^{H_{5}} H_{4}N(CH_{3})_{2} + HCI = C \leftarrow C_{6}^{H_{5}} H_{4}N(CH_{3})_{2} + H_{2}O.$$

$$= C \leftarrow C_{6}H_{4}N(CH_{3})_{2} + H_{2}O.$$

Dimethylaniline is also used for the preparation of tetramethyldiaminobenzophenone (Michler's compound), which forms the basis of many colouring matters, and is obtained by acting upon dimethylaniline with phosgene (see p. 314),

 $COCl_{2} + 2C_{6}H_{5}N(CH_{3})_{2} = OC \begin{pmatrix} C_{6}H_{4}N(CH_{3})_{2} \\ C_{6}H_{4}N(CH_{3})_{2} \\ Michter's compound. \end{pmatrix} + 2HCl.$

PREPARATION 60.

Nitrosodimethylaniline.—It is a peculiarity of the tertiary aromatic amines, which distinguish them from the corresponding aliphatic compounds, that they are capable of reacting with nitrous acid. Here the nitroso-group replaces hydrogen in the para-position to the dimethylanino-group.

The substances, thus formed, are bases, and form salts with acids, which dissolve in water with a yellow colour. The solubility of the hydrochloride of the nitroso-bases in water distinguish them from the nitrosamines of the secondary bases, which are insoluble. Nitrosodimethylamiline is readily axidised to aitrodimethylcraniline.

It is an interesting fact that the nitrosamines of the secondary bases undergo molecular change when acted on with alcoholic hydrochloric acid. The nitroso-group is thereby transferred to the para-position in the nocleus (O. Fischer),

 $C_{\mathfrak{a}}[1_{\mathfrak{a}}N(NO)C]1_{\mathfrak{a}} = NO, C_{\mathfrak{a}}[1_{\mathfrak{a}},NHC]1_{\mathfrak{a}}$

The para-nitroso derivatives of both secondary and tertiary comines are decomposed with caustic soda into nitrosophenol cand alkylamine.

The formation of methylene blue may be explained as follows: By the action of ammonium sulphide on nitrosolipnethylaniline, the nitroso-group is reduced to an aminogroup. Two molecules of A-aminodimethylaniline then combine with the elimination of ammonia to form a diphenylamine clerivative,

$$\begin{array}{l} (C11_a)_{a}NC_{b}11_{1} \stackrel{[]}{=} Nt1_{a} = 11 \stackrel{[]}{=} 11NC_{b}11_{a}N(C11_{a})_{a} \\ (C11_{a})_{a}NC_{b}11_{a}, N11_{a}C_{b}11_{a}N(C11_{a})_{a}. \end{array}$$

The sulphur of the hydrogen sulphide then enters the molecule under the oxidising influence of the ferric chloride, forming at thiodiphenylamine derivative,

$$\begin{array}{cccc} & & & & & & \\ & & & & & & & \\ (C(1_3)_*NC_2(1_3 - N - C_3(1_3 \cdot N(C(1_3)_2C($$

PREPARATION 61.

Thiocarbanilide, Thiocarbimide, Triphonylguanidine. Whereas carbon bisulphide reacts with aromatic aminocompounds yielding a thiocarbanilide, with primary aliphatic animes the reaction takes a different charse and thiocarbamates are produced,

$$CS_{q} = 2C_{q}\Pi_{q}N\Pi_{q} = SC\langle \sum_{N\Pi_{q}\in C_{q}\Pi_{q}}^{S\Pi_{q}}\Pi_{q}$$

The product can, however, be converted into the nustard oil hy treatment with a metallic salt which removes hydrogen sulphide.

$$SC \xrightarrow{\text{SII.NII}_2, \text{C}_2\text{II}_5} = \text{II}_2\text{S} + \text{NII}_2, \text{C}_2\text{H}_5 + \text{SC:NC}_2\text{II}_5.$$

Among the reactions appended to this preparation, the formation of phenylcarbimide from phenyl mustard oil is described. It should be noted that phenyl carbimide, like the thiocarbimide, unites with ammonia, amines, and more especially with alcohols and phenols. The bases yield urea derivatives; the alcohols and phenols form urethanes.

 $\begin{array}{l} C_{6}H_{5}N;CO+NH_{3}=C_{6}H_{5}NH,CO,NH_{2}\ Phenyl urea,\\ C_{6}H_{5}N;CO+NH_{2}CH_{3}=C_{6}H_{5}NH,CO,NHCH_{3}\ Methyl phenyl urca,\\ C_{6}H_{5}N;CO+C_{2}H_{5}OH=C_{6}H_{5}NH,CO,OC_{2}H_{5}\ Phenyl urcahanc\\ C_{6}H_{5}N;CO+C_{6}H_{5}OH=C_{6}H_{5}NH,CO,OC_{6}H_{5}\ Phenyl carbanic phenyl ester. \end{array}$

The latter two reactions are frequently used for detecting the presence of a hydroxyl group (Goldschmidt).

PREPARATION 62.

Diazobenzene Sulphate.—Whereas nitrous acid immediately decomposes the primary aliphatic amines with evolution of nitrogen,

$CH_3NH_2 + HNO_2 = CH_3OH + N_2 + H_2O,$

no nitrogen is evolved if nitrous acid is allowed to act upon a salt of a primary aromatic amine *in the cold*. The solution then contains a diazo-salt, which is readily soluble in water. It may already have been observed that in the salts of diazobenzene, the radical, diazobenzene, $C_6H_8N_9$, plays the part of aumonium, NH_4 , in the aumonium salts. Diazobenzene chloride, nitrate, sulphate, &c., correspond to ammonium chloride, nitrate, and sulphate.

C ₆ H ₅ N ₂ .Cl	NII, Cl.
C ₆ II ₅ N ₂ .NO ₃	NH4.NO3.
C ₆ II ₅ N ₂ .SO ₄ H	NH ₄ .SO ₄ H.

The hydrate of diazohenzene, $C_6H_5N_2OH$, which would be analogous to NH₄OH, is also known as an unstable oil. Con-

siderations of this kind have suggested the alternative formula,

in which X stands for the acid radical (Blomstrand). The nitrogen which combines with the acid radical is thereby quinunivalent, as in the ammonium salts. On the other hand, diazobenzene hydrate forms two isomeric potassium salts, one of which is obtained by adding caustic potash to diazohenzene chloride. This compound is unstable, and unites in the ordinary way with phonals to form hydroxyazabenzene derivatives (see Reaction 6, p. 163). The second one, which is obtained by heating the first to 130 with canstic potash, is very stable, and does not combine directly with phenols (Schranbe and Schmidt). Other derivatives of diazobenzene exist in two forms, such as the evanide and sulphite. The difference has been explained in two ways. According to one theory, the two potassium compounds represent two different space configurations similar to that of citraconic and mesaconic acid (see p. 266) and the oxines (see p. 301), and are distinguished by the terms 'syn' and 'anti' (Hantzsch).

C₆H_1 1 KO,N C₆H₂; C₆H₅N I KO,N N,OK Syn-benzete diagonage of populsion, Anti-benzete diagonage of populsion,

The second theory ascribes the difference to structural arrangement, and the compounds are termed diazo- and isodiazo-compounds+bapberger).

С₆П₆N (NDK, Венгене флукадо об развойни, C_uH₅NK.NO. Benzene isodiazonate of pocassium.

h is now generally admitted that the diazo-salts of the stronger acids, which have only one representative, are most satisfactorily represented by the "diazoniam," or Blomstrand formula, and the salts are known as diazonimu salts.

A few of the numerous changes which the diazonium salts undergo are illustrated in the series of reactions which follow the preparation, and are among the most important in organic chemistry. Some of these reactions are carried out on a larger scale in Preps. 63-69. It will there be noticed that it is unnecessary, as a rule, to isolate the diazonium salt, but that the substance is prepared in solution, and is decomposed by the specific reagent.

With few exceptions, all aromatic compounds which contain a nuclear anino-group may be diazotised. At the same time there are notable differences in the ease with which the process is effected.

PREPARATION 63.

Toluene from Toluidine.—It is often desirable to obtain the hydrocarbon from the base. The process of diazotisation offers the only convenient method. The diazonium salt may be reduced by alcohol (Reaction 1, p. 162) or, as in the present instance, by sodium stannite. Less direct methods are the conversion of the diazonium compound into (1) the hydrazine (see p.174), (2) the acid and distillation with hune (p. 200), (3) the halogen derivative and reduction with sodium amalgam, or, finally (4) the phenol and distillation with zinc dust.

PREPARATION 64.

p-Cresol.—This reaction resembles that of nitrous acid on an aliphatic primary amine; but the liquid requires to be warmed.

PREPARATIONS 65-66.

p-Chlorotoluene, p-Bromotoluene.—The action of cuprous chloride, broniide, and cyanide on diazonium chlorides was discovered hy Sandmeyer, and is known as 'Sandmeyer's reaction.'

$C_6 H_5 N_2 C$	=	C ₅ H ₅ Cl	+	N_{2} .
C ₆ 11, N ₂ . Br	=	C ₆ II ₅ Br	+	N.,.
C ₆ II ₅ N ₂ .CN	=	C ₆ II ₅ CN	+	N.,.

Some of the cuprous chloride compounds of the diazonium salts have been isolated and analysed, and correspond to the formula $C_6H_5N_2Cl.Cu_2Cl_2$ (Hantzsch). The formation of a crystalline copper compound is rendered very evident in the present preparation. A modification of Sandmeyer's reaction is the introduction of precipitated metallic copper in place of the cuprous salt (Gattermann).

The preparation of potassium iodide-starch paper is made by dipping strips of filter paper into a thin solution of starch paste to which a little potassium iodide has been added, and drying the paper.

The oxidation of a side-chain by means of permanganate solution is one which is commonly employed where the acid is required. The monohadogen derivatives are readily oxidised in this way, but greater difficulty is experienced if two halogen atoms or other avid groups are present. The dichlorotoluenes, for example, are only slowly attacked.

PREPARATION 67.

Iodosotoluone. The most interesting of the compounds belonging to this group, which were carefully investigated by V. Meyer, is the substance prepared by shaking a mixture of iodosobenzene and iodoxybenzene (obtained by the oxidation of the iodoso-compound) with moist silver oxide. Diphenyliodoninm oxide is thus produced, which in basic properties resembles annonium hydrote,

 $C_{6}(t_{a}|O + C_{6}(t_{a}|U_{b} + AgO)) = (C_{6}(t_{b}|t_{a}|AO)) + AgO_{3}$. With hydriodic acid it forms the iodide, $(C_{6}(t_{b}))_{a}(I,I)$.

PREPARATION 60.

Diazoaminobonzono. Diazoamino-compounds are also formed by the action of diazonion salts on primary and secondary amines of both the aliphatic and aromatic series. The method given in the preparation must then be modified. The diazonian salt is first prepared, and the amine stirred in with the addition of sodium acetate. The sodium combines with the mineral acid, liberating the weaker acetic acid, which thereby assists the separation of the diazoamino-compound. Compounds of the following formulæ have been prepared in this way.

Cell,N:N.Celle,Clla	Diazobenzene-aminotohtene
C _n (I _n N:N.NHC _n (I _n)	Diazobenzene-ethylasaine.
$C_{ij}[1_{ij}N;N,N(C[1_{ij})_{j}]$	Diazobenzene-dimethylamine,
C ₆ H ₅ N:N.NC ₅ H ₁₀	Diazobenzene-piperidine.

The last compound has been utilised for the preparation of fluorobenzene, and its congeners by the action of conc. hydrofluoric acid,

 $C_6|I_5N:N.C_5|I_{10} + 2HF = C_6H_5F + N_2 + C_5H_{10}NH.HF.$

Diazoaminohenzene undergoes the following reactions :--

I. The hydrogen of the imino-group may be replaced by acid and alkyl radicals. In the latter case the sodium compound is treated with an alkyl iodide.

2. Phenyl carbinide forms a urea derivative,

$$C_{6}H_{5}N:N.NHC_{6}H_{5} + C_{6}H_{5}N.CO = C_{4}H_{5}N:N.NC_{6}H_{5}$$

$$C_{6}H_{5}N:N.NHC_{6}H_{5} + C_{6}H_{5}N:O.$$

3. With strong hydrochloric acid, decomposition into diazonium salt and amine takes place,

$$C_{6}H_{5}N:N.NHC_{6}H_{5} + HC = C_{6}H_{5}N_{2}C + C_{6}H_{5}NH_{2}$$

If nitrous acid is added, the second nuclecule of hase is also converted into diazohenzene chloride. In presence of cuprous chloride, chlorohenzene is formed.

4 On hoiling with water, diazoanimobenzene decomposes into phenol and base,

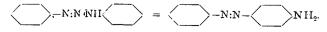
$$C_6H_5N:N.NH.C_6H_5 + H_2O = C_6H_5OH + C_6H_5NH_2 + N_2$$

5. On reduction, it splits up into phenylhydrazine and amiline,

$$C_6H_5N:N.NHC_6H_5 + 2H_2 = C_6H_5NH.NH_2 + C_6H_5NH.$$

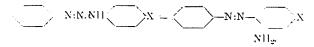
PREPARATION 70.

Aminoazobenzene.—The conversion of diazoaminobenzene into aminoazohenzene resembles the formation of benzidine from hydrazohenzene (see p. 148). The diazo-nitrogen scizes on the carbon of the nucleus in the para-position to the aminogroup,

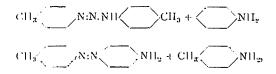


286

If the para-position is already occupied, the nitrogen takes the ortho-position to the amino-group,



but the reaction only takes place readily where the para-position is free. The manner in which the change is brought about has not been satisfactorily explained, although from the fact that p-diazoaminotolucne yields, on warming with aniline hydrachloride, p-tolucne azoaminobenzene and p-toluidine,



it would appear as if the hydrochloride of the hase were the chief factor in the decomposition, and that the change was rather *inter*- than *intru*-molecular. Aminoazobenzene, moler the name of *aniline pellow*, has been used as a colouring matter. Its chief technical application at present is in the manufacture of a class of dark blue colours, known as *indulinex*. On reduction with bin and hydrochloric acid, it decomposes into two molecules of base, amiline and p-phenylertediamine, a reaction which is shared by most of the azo-compounds (see p. 176),

 $C_{\mathfrak{g}}[1_{\mathfrak{g}}N; N, C_{\mathfrak{g}}]1_{\mathfrak{g}}N[1_{\mathfrak{g}}] = C_{\mathfrak{g}}[1_{\mathfrak{g}}N[1_{\mathfrak{g}}] + N[1_{\mathfrak{g}}C_{\mathfrak{g}}]1_{\mathfrak{g}}N[1_{\mathfrak{g}}]$

PREPARATION 71.

Phenylhydrazine, **Phenylmethylpyrazolone**. – The nse of phenylbydrazine of, in some cases /-bromo- or /enitrophenylbydrazine, as a reagent for the detection of aldehydes and ketones, has been illustrated in the reactions on p. 70. One of its most important technical uses is in the preparation of antipyrine, in which the product, obtained by the action

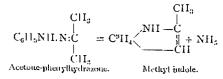
$$\begin{array}{ccc} C|I_{3},CO.CH_{2}.COOC_{2}H_{5} & CII_{3}.C-CH_{2}.CO \\ & + & NH_{2}.NH.C_{6}H_{5} & \parallel & | & + & H_{2}O + C_{2}H_{5}OH. \\ & & & N---N.C_{6}H_{5} & PhenyIncethylpyrazoloue. \\ CH_{3}.C-CH_{2}.CO & CH_{3}.C=CH.CO \\ & & \parallel & | & + CH_{3}I = & | & | & + HI \\ & & N---N.C_{6}H_{5} & PhenyIncethylpyrazoloue & + CH_{5}H_{5} \\ & & PhenyIncethylpyrazoloue & + CH_{3}I = & | & | & + HI \\ & & & PhenyIncethylpyrazoloue & + CH_{5}H_{5} & + HI \\ & & & & (antipyrine). \end{array}$$

The variety of syntheses into which phenylhydrazine enters cannot be described here; but reference must be made to the text-boolr.

It should be noted that the action of phenylhydrazine on the ketone group, and of diazobenzene salts on the methylene group situated between two CO groups, are analogous to that of hydroxylamine and nitrous acid upon these two groups, of which the following are examples :—

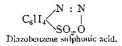
COOC.H₅ $CO.OC_2H_5 \not \rightarrow H_2.NHC_6|I_5 = C:N.NII.C_6H_5 + H_2O$ COOC H5 ĊO I٠ COOC H. $CO.OC_2H_5 \simeq + NH_2OH$ $= \dot{C}:NOII + H_0O$ ester. COOC COOC.II. + $CIN:N.C_6II_4 = \bigcup_{1}^{l} N.NII.C_6II_5 + HCl.$ $COOC_{2}H_{2}$ COOC II. CH. 2. COOC, H₅ ¹COOC₂H₅ × + O:NOH C:NOH + H_oO ester. COOC,H.

Phenylhydrazine has been used in the synthesis of indole derivatives. The hydrazones of aldehydes and ketones containing a methyl group are decomposed on heating with zinc chloride, indoles being formed with elimination of ammonia. (E. Fischer.)



PREPARATION 72.

Sulphanilic Acid.-The acid characters of this substance, which is both base and acid, are more prominently developed than the hasic character. Nevertheless it reacts with nitrous acid like a primary amine, and forms a diazonium salt, which has the following constitution (see Prep. 62, p. 161) :--



The formation of suphanilic acid is probably preceded by the sulphonation of the amino-group,

C₆H₄N11.SO₃H.

A compound of this character has been obtained which decomposes with acids into v- and p-aminosulphonic acid by a process of intramolecular change (Bamberger). The fact of the para-compound heing exclusively formed at the higher temperature may account for the production of this substance in the present preparation.

PREPARATION 66.

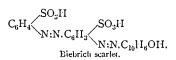
Methyl Orange.-. The first point to notice in this reaction is that the diazonium salt forms no diazoanino-compound with the dimethylaniline, but at once produces an azo-compound. This is always the case with tertiary amines, some secondary amines like diphenylamine and the phenols. The reaction may be regarded as typical of the formation of all azo-colouring matters. At least two substances are requisite in this process ; on the one hand an aromatic compound containing an aminogroup in the nucleus, and, on the other, a liase or phenol

U

The first is diazotised and combined or coupled with the second. The coupling takes place, in the case of amines, in a faintly acid or neutral solution, in the case of phenols, in an alkaline solution (see Reaction 6, p. 163). In all cases the diazo-group seizes upon the carlion in the para-position to the amino- or hydroxyl groun of the coupled nucleus. When the para-position is already appropriated, the ortho-position serves as a link, but no coupling ever occurs in the meta-position. The sulphonic acid derivatives of the base or phenol are frequently preferable The dyes formed have in to the unsubstituted compound. consequence of the presence of the SO₃H group an acid character, which renders them capable of forming soluble sodium salts, and adapts them lietter for dycing purposes. When an azo-compound is formed by coupling the diazo-compound with a primary amine, the new product is capable of being diazotised and coupled a second time. Thus a tetrazo-compound is forned containing a double diazo-group -N:N-. Aminoazobenzene, when diazotised, forms diazo-azobenzene with nitrous acid, which, like a simple diazo-compound, reacts with the phenols,

$$\begin{split} & C_6H_5N:N.C_6H_4NH_2HC^{\dagger} + HNO_2 = C_6|I_5N:N.C_6|I_4N_2C^{\dagger} + 2|I_4O.\\ & C_6H_5N:N.C_6|I_4N_2C^{\dagger} + C_6|I_5ONa \\ & = C_6|I_5N:N.C_6H_4N:N.C_6H_0|I + NaCl. \end{split}$$

If aminoazobenzene is sulphonated with fuming sulphuric acid, and the product again diazotised and coupled with β -naphthol, *Biebrich scarlet* is formed,



If in the last phase the different sulphonic acids of β -naphthol are employed, various shades of red, known as *Croceins*, are produced. Thus it appears that the colour deepens from orange to red with the introduction of a second azo-group.

This is not the only method of forming tetrazo-compounds. Each amino-group of a diamine may he diazotised and coupled. Benzidine and its homologues, which have heen utilised in this way, have a special value for the cotton dyer, as the shades produced are not only very brilliant, but, unlike the majority of colouring matters, are *substitutive culours*, *i.e.*, possess the property of attaching themselves to the cotton fibre without the aid of a mordant. *Congo reds* and *benzehurpurins* are combinations of benzidine and its homolognes with the sulphonic acids of naphthol and naphthylamine. The following is the constitution of Congo red, the simplest of these compounds, which is used in the form of its sodium salt :---



Attention should be drawn to the fact that azobenzene, although a loightly coloured substance, is without dycing properties, λe_0 it is not a colouring matter, whereas aminoazohenzene and methyl orange are true dyes. They all three contain the azo-group (N(N)), valled by Witt a *chromophore*, united to two aromatic nuclei; but in the case of aminoazohenzene and methyl orange, one of these nuclei contains a hasic group, NH₂ or N(CH₂), It will also have been observed that the combinations with phenols likewise result in the production of colouring matters. It would appear, therefore, as if there were at least two essentials to a dye, a fundamental or mother substance like azobenzene, termed a *chromogenic* compound, and an amino- or hydroxyl group, called an *auxochrome*. The same thing has been observed in the case of other colouring matters (see Note on Prep. 104, p. 313).

Most of the ozo-colours split at the double link, on reduction with stammons chloride and hydrochloric acid, forming two molecules of base. Methyl orange yields sulphanilic acid and dimethyl /-phenylenediamine,

PREPARATION 74.

Potassium Benzenesulphonate.—The formation of sulphonic acids by the action of sulphuric acid, &c., on the aromatic hydrocarhon is a special property of aromatic hydrocarbons, although, in a few cases, paraffins have been found to react in a similar manner. The process is called "sulphonation." In place of conc. sulphuric acid, fuming sulphuric acid, *i.e.*, an acid containing varying proportions of sulphur trioxide (see Prep. 109, p. 226), and, occasionally, chlorosulphonic acid, CISO₂OH, are used. In the two latter cases sulphones are sometimes formed as a hy-product,

$$2C_{6}H_{6} + SO_{3} = (C_{6}H_{3})_{2}SO_{2} + H_{2}O.$$

$$2C_{6}H_{4} + C|SO_{2}OH = (C_{6}H_{3})_{2}SO_{2} + HC| + |I_{2}O.$$

The sulphonic acids are also obtained by the oxidation of thiophenols, a reaction which, at the same time, indicates their constitution,

$$C_6H_5SH + O_3 = C_6H_5SO_3H.$$

The majority of aromatic sulphonic acids are very soluble in water, and are difficult to obtain in the crystalline form. On the other hand, the sodium or potassium salts generally crystallise well, and it is customary to prepare them by pouring the sulphonic acid directly after sulphonation into a strong solution of sodium or potassium chloride (Gattermann).

The sulphonic acids decompose on heating into the hydrocarbon and SO₃. This reaction is greatly facilitated hy heating with conc. hydrochloric acid to $150-180^{\circ}$ (Jacohsen), or hy passing superheated steam into the sulphonic acid mixed with moderately strong sulphuric acid (Armstrong).

This method is sometimes used for separating hydrocarbons, one of which is more easily sulphonated than another. The sulphonic acid is separated from the unchanged hydrocarbon, and the hydrocarbon is then regenerated from the sulphonic acid.

The salts of the sulphonic acids undergo the following reactions :--

1. By fusion with caustic alkalis, phenols are prepared (see Preps. 106 and 219),

 $C_6H_5O_3Na + NaOH = C_6H_5OH + Na_2SO_3$.

2. By distillation with potassium cyanide, the nitriles are obtained,

 $C_6 \Pi_5 S D_8 K + K C N = C_6 \Pi_5 C N + K_9 S O_3$

i. By fusion with sodium farmate, the sulphonic group is replaced by carboxyl,

 C_{ij} Π_{a} SO_{a} $Na \rightarrow \Pi COONa = C_{c}$ Π_{b} $COONa + Na HSO_{a}$.

.) By the action of phosphorus pentachloride the sulphonic chloride is obtained,

 $C_6 H_5 SO_3 K + PCl_5 = C_6 H_5 SO_2 Cl + POCl_4 + KCl.$

PREPARATION 75.

Benzenesulphonic Chloride.—The sulphonic chlorides differ from the carboxylic chlorides in being very slowly decomposed by water. They react, however, in an analogous fashion with alcohols, phenols, and amines in presence of caustic soda.

The behaviour of primary, secondary, and tertiary amines has been suggested as a basis of separation of these three classes of compounds. The primary amines usually form compounds with the solphonic chloride, which dissolve in caustic soda; the derivatives of the secondary amine are insoluble, whereas the tertiary amines do not react with the sulphonic chloride (Hinsberg). The method cannot always be employed.

 $O_{\rm D}$ reduction of the sulphynic coloride with zinc dust and water, the zine salt of the sulphinic acid is formed,

 $2C_{c} \prod_{3} SO_{a}C + 2Z_{R} = (C_{c} \prod_{3} SO_{2})_{2}Z_{R} + Z_{0}C_{12}$

The acid is separated from the zinc salt by boiling with sodium carbonate, filtering from zinc carbonate, and decomposing the soluble sodium salt with sulphuric acid, which precipitates the sulphinic acid.

The sulphinic acids are unstable compounds. They are readily oxidised to sulphonic acids; on fusion with alkalis they are converted into the hydrocarbon and alkaline sulphite,

 C_{μ} [1₅, SO₂N_A + N_iO]I = Na₂SO₃ + C₆I]₆.

on reduction they form thiophenols,

 $C_{g}[1_{2}SO_{g}]] + 2U_{2} = C_{g}[1_{2}S1] + 2U_{2}O_{s}$

PREPARATION 76.

Phenol.—Fusion of the alkali salt of the sulphonic acid with caustic soda or potash is a common method for preparing phenols (see Prep. 106, p. 219). Phenols correspond in constitution to the tertiary alcohols of the aliphatic series, but differ in their more negative character. The phenols dissolve in caustic alkalis, forming alkaline phenates, which are, however, decomposed by carlion dioxide. In this way a phenol may be separated from an acid. The solution in caustic soda is saturated with carbon dioxide, and the phenol is then extracted with ether or filtered off. The entrance of nitro-groups into the nucleus converts phenols into strong acids (see Preps. 79 and 80).

The various reactions which the phenols undergo are illustrated in Preps. 79–84.

The technical method for obtaining phenol is hy shaking out with caustic soda the "middle oil" of the coal-tar distillate, after some of the naphthalene has crystallised out. The phenol dissolves in the alkali, and is then removed from insoluble oils. The alkaline liquid is acidified, the phenol separated, distilled, and finally purified by freezing.

PREPARATION 77.

Anisole.—The preparation of anisole from phenol is analogous to Williamson's synthesis of the ethers (see p. 236), but the ethers of phenol cannot he obtained by the action of the alcohol on the phenol in presence of sulphuric acid. This reaction can, however, he effected in the case of the naphthols (see p. 316).

Another method of replacing hydrogen by methyl, in addition to the use of alkyl halide and alkyl sulphate, is by the action of diazomethane on the phenol:

$$C_{6}II_{5}OII + \frac{N}{N} CII_{2} = C_{6}II_{5}OCII_{4} + N_{2}.$$

The methyl group in anisole can he split off, and the phenol regenerated by heating with HCl or HI,

 $C_6H_5OCH_3 + HI = CH_3I + C_6H_5OH$.

The latter reaction has been made the basis of a quantilative

APPENDIX

method for determining the number of methoxyl groups (OCH_a) present in a compound (Zeisel, see p. 220).

PREPARATION 78.

Hexahydrophenol.—The method of Sahatier and Senderens for the reduction of organic compounds is very generally applicable. It consists in passing the vapour of the organic compound mixed with hydrogen over finely divided metals, especially nickel, as in the example given. Aldehydes and ketenes are reduced to alcohols, olefines to parafins, and, in the aromatic scries, hydrogen is taken up in the nucleus and hydrocyclic compounds result. The hydrocarbons form cycloparaffins; the phenols, cyclic alcohols; the bases, cyclic amines, &c.

PREPARATION 79.

o- and p-Nitrophenol. The action of nitric acid on phenol is much more energetic than it is in the case of benzene. To obtain the mono-derivatives, the acid has, in consequence, to be diluted.

The entrance of the nitro-group renders the phenol more strongly acid, so that the nitrophenols, unlike the phenols, form stable salts with alkaline carbonates. It should be noted that the nitro-group enters the ortho- and para-position, but not the meta-position to the O11 group, according to the general rule explained on p. 274. Moreover, the ortho-compound is more volatile than the para-compound. Compare o- and p-hydroxybenzaldehyde (Prep. 83, p. 188).

PREDARATION So.

Pierie Acid. The presence of three nitro-groups converts the phenol into a strong acid. Picryl chloride, which is formed by the action of PCI₅ on the acid, behaves like an acid chloride, is decomposed by water and alkalis and forms picramide or trinitraniline with annuouia,

 $C_{1}I_{2}(NO_{2})_{3}CU + NII_{4} = C_{1}I_{2}(NO_{2})_{3}NII_{2} + IICI.$

Note that the three mitro-groups occupy meta-positions in regard to one another; ortho- or para-positions in reference to the hydroxyl group.

PREPARATIONS 81-82.

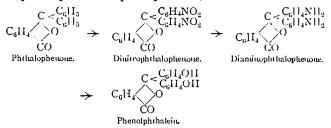
Phenolphthalein.—The action of phthalic anhydride on phenol takes place in two ways. When equal molecules of the substance react in presence of conc. sulphuric acid, hydroxyanthraquinone is formed (Baeyer),

$$C_{ij}II_{4} \underbrace{CO}_{CO} + C_{ij}II_{3}OII = C_{ij}II_{4} \underbrace{CO}_{CO}_{C_{0}}II_{3}OII + II_{2}O.$$

It is hy a similar process that alizarin has been synthesised with the object of ascertaining its constitution (see Notes on Prep. 110, p. 316). When two molecules of phenol and one molecule of phthalic anhydride are heated together with conc. sulphuric acid, then phenolphthalein is formed (Baeyer). Its constitution has been determined by its synthesis from phthalyl chloride and benzene by means of the "Friedel-Crafts' reaction" (see Notes on Prep. 100, p. 309). Phthalyl chloride and benzene yield in presence of AlCl₃ phthalophenone,



Phthalophenone is then converted successively into dinitro-, diamino-, and, finally, by the action of nitrous acid, into dihydroxyphthalophenone or phenolphthalein,



An important group of colouring matters, known as the "rhodamines," is obtained from phthalic anhydride and *m*aminophenol and its derivatives. They have a constitution similar to that of lluorescein. The simplest of these compounds is represented by the following formula :---

$$\begin{array}{c} C_{\mathbf{c}}[1]_{\mathbf{s}}\mathbf{N}] f_{\mathbf{s}} \\ C_{\mathbf{c}}[1]_{\mathbf{c}} \\ C_{\mathbf{c}}[1]_{\mathbf{c}} \\ C_{\mathbf{c}} \\ C_{\mathbf{c}} \\ C_{\mathbf{c}} \\ Rholdsning, \end{array}$$

PREPARATION 82.

Salicylaldehyde, p-Hydroxybenzaldehyde.—"Reimer's reaction" for the preparation of hydroxyaldehydes from phenols is applicable to a very large number of monohydric and polyhydric phenols. The substitution of two 11 atoms by two aldehyde groups sometimes occurs, as in the case of resorciaol. An analogous reaction is that of caustic potash and carbon tetrachloride on phenol, which yields chietly *p*-hydroxyhenzoic acid,

 $C_{2}\Pi_{2}O\Pi + CC_{1} + 5KO\Pi + C_{2}\Pi_{4} \Big\langle \begin{array}{c} O\Pi \\ COOK \end{array} + 4KCI + 2\Pi_{2}O. \\ COOK \end{array}$

PREPARATION 84.

Salicylic Acid.--The reaction was discovered by Kolbe, and is known as "Kolbe's synthesis." It will have been observed that it takes place in two steps. Sodium phenylearhonate is first formed, which then undergoes intramolecular change with the production of sodium salicylate (Schmidt). The technical process is carried out in antoclaves, in which carbon dioxide is passed into the sodium phenate under pressure at $120 - 130^\circ$. It is a enrious fact that the use of potassium phenate yields, especially at a high temperature (220°), almost exclusively the p-hydroxybenzoate of potassium.

The above reaction may be applied in the case of other phenols.

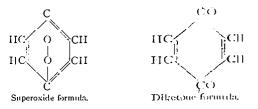
PREPARATION 85.

Quinone and Quinol. Quinone, which was originally obtained by the oxidation of quinic acid (the acid associated

with quinine in cinchona bark), is now prepared from aniline. The aniline, in process of oxidation to quinone, appears to pass through the following intermediate stages,

$$C_{\mathfrak{g}}II_{\mathfrak{z}}\mathbb{N}II_{\mathfrak{z}} \rightarrow C_{\mathfrak{g}}II_{\mathfrak{z}}\mathbb{N} \xrightarrow{II_{\mathfrak{z}}} C_{\mathfrak{q}}II_{\mathfrak{z}}\mathbb{N} | I.O]I \rightarrow C_{\mathfrak{g}}II_{\mathfrak{z}} \xrightarrow{\mathbb{N}} C_{\mathfrak{g}}II_{\mathfrak{z}} \rightarrow C_{\mathfrak{g}}II_{\mathfrak{q}}.O_{\mathfrak{z}}$$

The aniline is first oxidised to phenylammonium oxide, which changes into phenylhydroxylamine. The latter also undergoes intramolecular change, being converted into p-aminophenol, which is finally oxidised to quimone (Bamberger). It may also be obtained by the oxidation of para-derivatives of aniline, such as p-phenylenediamine, sulphanilic acid, paminophenol, &c. Other amino-compounds and phenols yield corresponding quinones, and it can even be prepared from an amino-compound or phenol, if an alkyl group accupies the paraposition, as in the case of mesidine, which loses a methyl group and yields *m*-xyloquinone. Quinone is sometimes regarded as a superoxide (Graehe), sometimes as a para-diketome (Fittig).

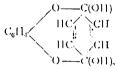


The facts in favour of the first are that quinone, like a peroxide, has a strong oxidising action, that on recluction it yields, not a glycol, but a dihydroxybenzene; moreover, with PCl₅ instead of a tetra-chloro-derivative, a dichlorobenzene is formed. In favour of the ketone structure is the formation of a mono- and di-oxime (Goldschmidt),

298

Phenyllightazones are not formed, as phenyllightazine acts as a reducing agent and produces quinol²

The constitution of quinhydraine, the intermediate product formed by the reduction of quinone or doidation of quinol, is, represented by the formula,



For the formation of dimethylquinone, see p. 251.

PREPARATION \$6.

Benzyl Chloride.—The action of chlorine on *boiling* tolucue is quite distinct from the action which occurs in the cold or in presence of a "halogen carrier" (see pp. 252, 27)). In the present instance substitution takes place in the sidechain. It is a curious fact, however, that chlorine produced hy electrolysis in presence of boiling toluene mainly enters the nucleus.

By prolonged action all three hydrogen atoms of the side-chain may be replaced, and the following compounds obtained :—

$C_{0}H_{2}CH_{2}CH$	Benzyl Chloride.
GIÌCHCL.	Benzal Chloride.
Callaceta -	Benzourichloridy.

Hydrocarbons containing the halogen in the side-chain may be generally, though not invariably distinguished, by their irritabing action on the eyes and nuncous membrane of the nose, from those in which the halogen is present in the nucleus. Moreover, the halogen in the side-chain is much more readily substituted or removed than when it occurs in the nucleus. In this respect the above compounds resemble the members of the aliphatic series (alkyl and alkylene balides). Benzyl chloride is decomposed by water, annonia, and potassium cyanide, forming benzyl alcohol, benzyl cyanide, and benzylanoine.

$$\begin{split} & C_g[1_gC1]_gC1 + H_gO = C_g[1_gC1]_gO1] + HCl, \\ & \text{terry! algobal} \\ & C_g[1_gC1]_gC1 + KCN = C_g[1_gC1]_gCN + KCl, \\ & \text{terry! equation} \\ & C_g[1_gC1]_gC1 + 2N1]_3 = C_g[1_gC1]_gN1]_g + N1I_4Cl, \\ & \text{Procylamions}. \end{split}$$

It is also much more easily oxidised than toluene to henzoic acid,

$$C_6 II_5 C II_2 C I + O_2 = C_6 II_5 C O O I I + I I C I.$$

Benzal chloride and benzotrichloride are also decomposed by water, the former in presence of calcium carbonate, and the latter at a high temperature, yielding, in the one case, benzaldehyde, and in the other, benzoic acid,

$$C_{t_{1}}I_{5}CIICI_{2} + II_{2}O = C_{t_{1}}I_{5}CO^{\dagger}I + 2IICI.$$

$$Reitzikle Hyde.$$

$$C_{t_{1}}I_{5}CCI_{3} + 2II_{2}O = C_{g}I_{5}CO.OII + 3IICI.$$
Beitzoic acid.

PREPARATION 87.

Benzyl alcohol may be also obtained by the action of caustic potash on benzaldehyde (see Reaction 4, p. 197). This reaction is specially characteristic of cyclic-compounds containing an addehyde-group in the nucleus, although some of the higher aliphatic aldehydes hehave in a similar fashion (Cannizzaro),

 $2C_6H_5COH + KOH = C_6H_5CH_2OH + C_6H_5COOK.$ Benzyl alcohol. Potassium betzpate.

Benzyl alcohol has the properties of an aliphatic alcohol, and not those of a phenol. On oxidation, it gives benzaldehyde and henzoic acid, and it forms henzyl esters with acids or acid chlorides,

> C₆]1₅CO. OCI1.2. C₆I1₅. Benzyl benzoate.

PREPARATION 88.

Benzaldehyde.—The aldehydes of the aromatic series may also be obtained by the oxidation of a methyl side-chain with chromium oxychloride. The solid brown product, $C_6H_5CH_3(CrO_2Cl_2)_2$, formed by adding CrO_2Cl_2 to toluene, dissolved in carlion bisulphide, is decomposed with water, and benzaldehyde separates out (Etard). Other methods for preparing aromatic aldehydes are (1) the Friedel-Crafts reaction, in which a mixture of carbon monoxide and hydrogen chloride are passed into the hydrocarbon in presence of aluminium chloride and a little cuprous chloride,

$$C_6H_5, CH_3 + IICLCO = C_6H_4, CH_3 + HCl;$$

(2) also by passing a mixture of hydrogen cyanide and hydrogen chloride into a phenol ether in presence of $AlCl_3$,

$$C_{6}II_{5}OCII_{3} + HCN. HCI = C_{6}II_{4} + HCI.$$

The product is then hydrolysed with hydrochloric acid (Gattermann),

$$C_{6}|I_{4}\rangle = C_{6}|I_{4}\rangle = C_{6}|I_{4}\rangle = C_{1}|I_{4}\rangle = C_{1$$

(3) Grignard's reaction can also he used for preparing aromatic aldehydes (p. 308).

The numerous reactions which henzaldehyde undergoes are described in this preparation, and in some of the subsequent ones (see Preps. 93-97).

On reduction, henzaldehyde yields, in addition to benzyl alcohol, a pinacone known as hydrobenzoin,

C ₆ 11 ₅ CO11		C _c II ₅ ClIOH
+ II ₂ C ₆ l ₅ CO I	=	 CgH₅C∏O∏ Hydrobenzoin,

PREPARATION 89.

a- and β -Benzaldoximes.—The existence of two isomeric henzaldoximes was first observed by Beckmann in 1889, who explained their relation by a difference in structure.

C ₆ H ₅ CH:NOH	C ₆ H ₅ CH.NH
	O O
a-Benzaldoxinie.	β-Eeuzaldoxime.

In the following year Hantzsch and Werner published their theory, by which the greater number of isomeric oximes both of aldehydes and ketones have found a satisfactory explanation.

These compounds were not structurally but stereo-isomeric, the relation being similar to that which exists hetween fumaric, maleic or mesaconic and citraconic acids (p. 265), or again between the two diazotates of potassium (p. 283), and which may be represented as follows:

C₆H₅.C.H || HO.N a-Benzaldoxiue. C₆H₅.C.H || N.OH β-Beuzaldoxime. It will be easily understood from these formula why the β -compound should yield benzonitrile with acetic anhydride whilst the α -compound does not. The proximity of hydrogen and hydroxyl in the former case facilitates the formation and elimination of water. In this way the configuration of most of the aldoximes may he ascertained.

PREPARATION 90.

Benzoic Acid.—The oxidation of the side-chains in aromatic hydrocarbons is a matter of considerable interest, as iflustrating the difference of stability of the side-chain and nucleus, and also the influence which the relative positions of the side-chains, where more than one is present, exert in presence of oxidising agents.

The oxidation of the side-chain of an aromatic hydrocarbon, when more than one is present, takes place in successive steps. Thus, mesitylene is converted into the following compounds on oxidation:

 $\mathcal{L}_{6}^{\mathrm{H}_{3}(\mathrm{CH}_{3})_{2}\mathrm{CO.OII}} \qquad \text{Mesitylenic acid.}$ $\mathcal{M}_{6}^{\mathrm{H}_{3}(\mathrm{CH}_{3})_{3}} \xrightarrow{\mathcal{L}_{6}^{\mathrm{H}_{3}(\mathrm{CH}_{3}(\mathrm{CO.OII})_{2})_{2}} \qquad \mathbb{V}_{0}^{\mathrm{vitic acid.}}$ $\mathcal{L}_{6}^{\mathrm{H}_{3}(\mathrm{CO.OII})_{2}} \qquad \mathrm{Trimesic acid.}$

The reagents usually employed are (1) chromic acid or notassium bichromate and sulphuric acid, (2) dilute nitric acid and (3) potassium permanganate in alkaline or neutral solution. The action of these upon the side-chain, when more than one side-chain is present, depends upon their relative position. Thus, for example, potassium bichromate and sulphuric acid either does not act, or completely destroys the compound when the side-chains occupy the ortho-position (Fittig), whereas the para- and meta-compounds yield the corresponding carboxylic acids. This is true also of substituted hydrocarbons with one side-chain; thus with nitric acid *m*- and p-nitrotoluene give *m*- and p-nitrobenzoic acid, whilst the ortho-compound is either unattacked or destroyed. If, however, the substituent is a halogen and the oxidising agent nitric acid, the meta-compound is least, and the para-compound most acted on. Dilute nitric acid or alkaline permanganate are most serviceable for oxidising

302

side-chains where only one side-chain is to be converted into carboxyl on account of their less energetic action.

The oxidation of a halogen-substituted side-chain by the usual oxidising agents is much more readily accomplished than that of a simple alkyl group. A similar case is that of naphthalene tetrachloride, $C_{10}H_{\rm s}Cl_{1}$, which, though an additive compound, is much more readily converted into phthalic acid than naphthalene itself.

PREPARATION 91.

m-Nitro-, m-Amino-, m-Hydroxy-benzoic Acids.— This series of compounds merely furnishes an exercise in the processes previously described and illustrates the application of the same reactions in the case of a substituted benzene derivative containing a nitro-group. It also illustrates the manner in which meta-compounds of henzoic acid may be indirectly prepared where a direct method is inapplicable.

PREPARATION 93.

Benzoin. As a small quantity of potassium cyanide is capable of converting a large quantity of benzaldehyde into benzoin, the action of the cyanide has been explained as follows: The potassium cyanide first reacts with the aldehyde and forms a cyanhydrin, which then condenses with another molecule of aldehyde, hydrogen cyanide being finally eliminated (Lapworth),

$$C_{ij}II_{5}CH \begin{pmatrix} O|I \\ C_{ij}H_{5}C|IO = C_{6}H_{5}, C \end{pmatrix} = C_{6}H_{5}CH(O|I)C_{6}H_{5}, C \end{pmatrix}$$
$$= C_{ij}H_{5}CO.CH(OH)C_{6}H_{5} + HCN.$$

The same reaction occurs with other aromatic aldehydes (anisaldehyde, cuminol, furfurol, &c.).

Benzoin yields hydrobenzoin on reduction with sodium amalgam, and desoxybenzoin, $C_6H_3CO.CH_2$, C_6H_5 , when reduced with zinc and hydrochloric acid.

The latter, which contains the group $CO.CH_2.C_6H_5$, hehaves like malonic ester, the hydrogen of the methylene group being replaceable by sodium, and hence hy alkyl groups.

PREPARATION 94.

Cinnamic Acid.—The reaction, which takes place when an aldehyde (aliphatic or aromatic) acts on the sodium salt of an aliphatic acid in presence of the anhydride, is known as "Perkin's reaction," and has a very wide application. According to the result of Fittig's researches on the properties of the unsaturated acids described below, the reaction occurs in two steps. The aldehyde forms first an additive compound with the acid, the aldehyde carbon attaching itself to the *a*-carbon (*i.e.*, next the carboxyl) of the acid. A saturated hydroxy-acid is formed, which is stable, if the *a*-carbon is attached to only one atom of hydrogen, as in the case of isobutyric acid,

$$C_{i_{5}}H_{5}CIIO + \begin{array}{c} CII_{3} \\ C_{i_{5}}H_{5}CIIO + CII_{3} \\ CII_{3} \end{array} CII.COOH = C_{i_{5}}II_{5}CH(OII).C.COOII. \\ CII_{3} \\ CI$$

If, as in acetic and propionic acids, the group CH₂ is present in the *a*-position, water is simultaneously split off, and an unsaturated acid results,

$$C_{0}II_{3}CIIO + CH_{2}.CH_{2}.COOH = C_{6}II_{3}CII:C.COOII + II_{2}O.$$

a-Methylciuumic acid.

That a-methylcinnamic acid is formed and not phenylisocrotonic acid according to the equation,

$$C_6 II_5 CHO + CH_3 CH_2 COOH = C_6 H_3 CH: CH. CH_2 COOH + II_2 (),$$

Phenylisocrotonic acid.

follows from Fittig's researches, and depends upon the marked difference exhibited by the two principal groups of unsaturated acids, viz., the $\alpha\beta$ acids, which have the double link between the first and second carbon from the carboxyl, and $\beta\gamma$ acids, in which the double link lies between the second and third carbons. Methylcinnamic acid belongs to the first group, whereas phenylcrotonic acid belongs to the second group.

It may be noted in passing that this reaction bears a close resemblance to that studied by Claisen, which occurs in presence of caustic soda solution between aldehydes or ketones on the one hand, and compounds containing the group CH₂.CO. Benzaldehyde and acetone combine under these conditions to form benzylidene- and dibenzylidene-acetone,

 $C_6H_5COH + CH_3.CO.CH_3 = C_6H_5CH:CH.CO.CH_3.$ Beitzylidene acetone.

 ${}^{2}C_{6}H_{5}COH + CH_{3}.CO.CH_{3} = C_{6}H_{5}CH:CH.CO.CH:CH.C_{6}H_{5}.$ Dibeuzylideue acetone.

All the unsaturated acids have the following properties in common. They form additive compounds with nascent hydrogen, halogen acids, and the halogens. On oxidation with alkaline permanganate in the cold, they take up two hydroxyl groups to form a dihydroxy-derivative, and, on further oxidation, ultimately divide at the double link. Cinnamic acid may be taken by way of illustration. On reduction it forms phenylpropionic acid, with hydrobronnic acid, β -bromophenylpropionic acid (the bromine attaching itself to the β -carbon, see p. 253), with bromine $\alpha\beta$ -dibromophenylpropionic acid, on oxidation with permanganate, phenylglyceric acid and then benzaldehyde and benzoic acid,

C ⁶ II ² CH:CH'CO'OH -	- H.	= C ₆ H ₅ CH ₂ .CH ₂ .CO.OH, Phenylpropionic acid.
C ₆ H ₅ CH:CH.CO.OH -	- HBr	= C ₆ H ₅ CHBr.CH ₂ .CO.OH. Phenyl β-bromopropiouic acid.
C6H,CH:CH.CO.OH -	⊦ Br ₂	= $C_{6}H_{5}CHBr.CHBr.CO.OH.$ Phenyl $\alpha\beta$ -dibromopropionic acid.
C ₆ H ₅ CH:CH.CO.OH	+ H. ₂ O+O	= C ₆ H ₅ CHOH.CHOH.CO.OH, Phenylglyceric acid.
C _i I ₃ CII:CH.CO.OH -	+ 20 ₂	$= \underset{\text{Beuzaldehyde.}}{\text{C}_{6}\text{H}_{5}\text{COH}} + 2\text{CO}_{2} + \text{H}_{2}\text{O}.$

The chief difference between the two groups of $\alpha\beta$ and $\beta\gamma$ unsaturated acids lies in the behaviour of the additive compounds which they form with hydrobromic acid and bromine.

In the case of the $\alpha\beta$ acids, the hydrobromide of the acid, on boiling with water, yields the corresponding β hydroxy-acid, and, on boiling with alkalis, a mixture of the original acid and the unsaturated hydrocarbon, formed by the elimination of carbon dioxide and hydrobromic acid,

I. $C_6H_5CHBr.CII_{2}COOH + H_2O = C_6H_5CHOH.CH_2.COOH + HBr.$ β -Oxyphenyl-propiouic acid.

2. $C_6H_5CHBr.CH_2.COOH + NaOH = C_6H_5CH:CH.COOH + NaBr$ Ciunanuic acid. + H.O.

3. $C_6H_5CHBr.CH_{2r}COOII + NaOII = C_6H_5CH:CH_2 + CO_2 + NaBr + H_2O.$

COHEN'S ADV. P. O. C.

The hydrobronides of $\beta\gamma$ unsaturated acids like β -phenylcrotonic acid behave quite differently. On hoiling with water, lactones are formed, *i.e.*, inner anhydrides of oxy-acids,

$$\begin{array}{l} C_6H_5CHBr.CH_2.CH_2.CH_2.COOII = C_6H_5CH.CH_2.CH_2 + HBr.\\ & | & |\\ O - - O \\ Phenylbutyrolactone. \end{array}$$

The readiest method for distinguishing a $\beta\gamma$ -acid, especially of the aliphatic series, is to heat the acid with a mixture of equal volumes of conc. sulphuric acid and water to about)40°. The lactone is formed if a $\beta\gamma$ -acid is present, whereas an $\alpha\beta$ -acid remains unchanged. By diluting, neutralising with sodium carbonate, and extracting with ether, the lactone is separated, the $\alpha\beta$ -acid remaining in solution.

An interesting relation exists between the two groups of acids. It has been found that, on heating βy -acids with caustic sola solution, a shifting of the double link on the $\alpha\beta$ -position takes place,

$$C_{6}H_{5}CH:CH.CH_{2}COOH = C_{6}H_{5}CH_{2}CH:CH.COO|I.$$

PREPARATION 95.

Hydrocinnamic Acid. — The preparation illustrates the use of sodium amalgam as a reducing agent. It should lie noted that hydrocinnamic acid may be also obtained from malonic ester by acting upon the sodium compound with benzyl chloride, then hydrolysing and removing carlion dioxide,

$$\begin{array}{l} C_{6}H_{5}CH_{2}CI + \operatorname{NaCH}(\operatorname{COOC}_{2}H_{5})_{2} \rightarrow C_{6}II_{5}CII_{2}\cdot CH(\operatorname{COOC}_{2}II_{5})_{2} \\ \rightarrow C_{6}H_{5}CH_{2}\cdot CH(\operatorname{COOH})_{2} + C_{6}II_{5}CH_{2}\cdot CH_{2}COOH. \end{array}$$

PREPARATION 96.

Mandelic Acid.—The reaction furnishes a simple and general method for obtaining hydroxy-acids from aldehydes or ketones by the aid of the cyanhydrin. The formation of the cyanhydrin may he effected in the manner described or by the action of hydrochloric acid on a mixture of the aldehyde or ketone with potassium cyanide, or, as in the case of the sugars, by the use of liquid hydrocyanic acid and a little ammenia.

306

APPENDIX

Mandelic acid was originally derived from bitter almonds, and can he obtained hy the action of haryta on amygdalin, the glucoside of hitter almonds, which lireaks up into glucose and mandelic acid. Mandelic acid contains an asymmetric carbon atom, and is capable, therefore, of being resolved into optical enantiomorphs (p. 262). This has been effected by fractional crystallisation of the cinchonine salt, from a solution of which the dextro-rotatory component first separates. Another method. known as the biochemical method, is to cultivate certain low organisms in a solution of a salt of the acid when one of the components is destroyed or assimilated. Thus ordinary green mould (prnicillium) assimilates and removes the lavo component. leaving a dextro-rotatory solution. These two methods, together with the senaration of the enantiomorphous crystalline forms described on p. 123, comprise the three classical methods devised by Pasteur for resolving inactive substances into their active components. Mandelic acid may also be resolved by partial hydrolysis of its esters by the ferment "lipase" (Dakin) and also by the partial esterification of the acid with an active alcohol such as menthol (Marckwald).

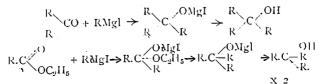
PREPARATION 97.

Phenylmethylcarbinol.—The method of Grignard, of which this preparation serves as an illustration, has received a very wide application. The following is a brief and incomplete list of these reactions, in which the organic radical (R) represents within certain wide limits both an alkyl and aryl group :

Hydrocarbons. The magnesium compound is decomposed by water,

$$RMgI + IIO = R.H + Mgl(OH).$$

Alcohols may be obtained from aldehydes, ketones, esters, acid chlorides, and anhydrides,



Aldehydes can be prepared from dimethylformamide.

HCO.NRR \div RNgI \rightarrow HCR(OMgI)NRR \rightarrow RCHO + NIIRR +NIG(OII)I, and from formic and orthoformic ester,

 $HCO.OC_{2}H_{5} + RMgI \rightarrow RCHO + MgI.OC_{2}H_{R}$

Ketones may be obtained from cyanogen, cyanides, or amides,

$$\mathbb{RCN} + \mathbb{RMgI} \rightarrow \mathbb{R.C} \setminus_{\mathbb{R}}^{\mathbb{NMgI}} \rightarrow \mathbb{R.CO.R} + \mathbb{NH}_{3} + \mathcal{Mg(OII)I.}$$

Acids are produced by passing carbon dioxide into the ether solution of the magnesium alkyl compound,

$$\mathbb{R}\operatorname{MgI} + \operatorname{CO}_2 \xrightarrow{} \mathbb{R}.\operatorname{C} \xrightarrow{\operatorname{OMgI}} \xrightarrow{} \mathbb{R}.\operatorname{C} \xrightarrow{\operatorname{OH}} + \operatorname{MgI}(\operatorname{OII}).$$

In addition to the above, Grignard's reagent has been utilised in preparing olefines, ethers, ketonic esters, hydroxy-acids, quinols, amides, hydroxylamines, &c., for details of which books of reference must be consulted.¹

PREPARATION 98.

Benzoyl Chloride.—The formation of esters by the action of benzoyl chloride or other acid chloride on an alcohol or phenol in presence of caustic soda is known as the "Schotten-Baumann reaction." The reaction may also be employed in the preparation of derivatives of the aromatic amines containing: an acid radical, like benzanilide, $C_6H_5NH.CO.C_6H_{50}$

 $C_6H_5COCI + NH_2C_6H_5 + NaOH = C_6H_5CO.NHC_6H_5 + NaC1 + II.0.$

PREPARATION 99.

Ethyl Benzoate. —The method of Fischer and Speier for the preparation of esters, by boiling together the acid with the alcohol containing about 3 per cent. of either hydrochloric acid

¹ Schnidt, Ahreus' Vorträge, 1905, 10, 68.

or conc. sulphuric acid, can he adopted in the majority of cases with good results, and has many advantages over the old method of passing hydrochloric acid gas into a mixture of the alcohol and acid until saturated. Read Notes on Prep. 15, p. 247.

PREPARATION 100.

Acetophenone.—The "Friedel-Crafts' reaction," of which this preparation is a type, consists in the use of anhydrous aluminium chloride for effecting combination between an aromatic hydrocarbon or its derivative on the one hand, and a halogen (Cl or Br) compound on the other. The reaction is always accompanied by the evolution of hydrochloric or hydrohromic acid, and the product is a compound with AlCl₃, which decomposes and yields the new substance on the addition of water. This reaction has been utilised, as in the present case, (1) for the preparation of ketones, in which an acid chloride (aliphatic or aromatic) is employed,

> $C_{6}II_{6} + CI.CO.CII_{3} = C_{6}H_{5}.CO.CII_{5} + IICI.$ Accophenoie. $C_{6}II_{6} + CI.CO.C_{6}II_{5} = C_{6}H_{6}.CO.C_{6}H_{6} + IICI.$

l'enzophenone.

If a substituted aromatic hydrocarlion is used, the ketone group then enters the para-position, or, if this is occupied, the ortho-position. Substituted aromatic acid chlorides may also be used, and if the acid is dibasic and has two carboxyl chloride groups, two molecules of the aromatic hydrocarlion may be attached. If phosgene is used with two molecules of benzene, benzophenone is obtained,

> $2C_6H_6 + Cl_2CO = C_6H_5.CO.C_6H_5 + 2HCl.$ Beuzophenoine.

(2) This reaction may be modified by decreasing the proportion of the hydrocarbon, and an acid chloride is then formed,

> $C_6II_6 + ClCOCl = C_6II_5 COCl + IICl.$ Benzoyl chloride,

(3) With an aromatic hydrocarbon and a halogen derivative of an aliphatic hydrocarbon or aromatic hydrocarbon substituted in the side-chain, new hydrocarbons may be built up (see Prep. 102, p. 214),

$$\begin{split} C_{6}H_{6} + C_{2}H_{5}Br &= C_{6}H_{5}, C_{2}H_{5} + HHr, \\ & \text{Ethylbenzene.} \\ C_{6}H_{6} + C|CH_{2}, C_{6}||_{5} = C_{1}(I_{5}, C|)_{2}, C_{6}||_{5} + H|C| \\ & \text{Dipbenylmethane.} \\ 3C_{6}H_{6} + C||C|_{3} = C||(C_{6}H_{5})_{3} + 3H|C|, \\ & \text{Triphenylmethane.} \end{split}$$

Anthracene has been synthesised from tetrabromethane and henzene by this method,

$$C_{g}II_{4} \xrightarrow{\text{Bc}} II_{2} \xrightarrow{\text{CII}} II_{2} \xrightarrow{\text{Br}} C_{g}II_{4} \xrightarrow{\text{CII}} C_{g}II_{4} \xrightarrow{\text{CII}} C_{g}II_{4} + 4IIBr.$$
Authorscene.

(4) Amides may be prepared by the use of chloroformanide,

 $C_6H_6 + C|CONH_2 = C_6H_5, CO, N|H_2 + HC|,$

The chloroformamide is obtained by passing HCl gas over heated cyanuric acid (Gattermann),

$$HOCN + HCl = Cl.CONIL_{2}$$

(5) Hydroxyaldehydes have been obtained indirectly by the use of the crystalline compound HCLHCN (which hydrochloric acid forms with hydrocyanic acid) acting upon a phenol ether,

$$C_6II_5OCH_3 + HCI.HCN = C_6H_4$$

CH:NH.

The aldime is subsequently hydrolysed with dilute sulphuric acid (Gattermann),

$$C_6 II_4 \underbrace{OCH_3}_{C:NH} + II_2 O = C_6 H_4 \underbrace{OCII_3}_{COH} + NII_3$$

In addition to the Friedel-Crafts' reaction, the aromatic ketoues may be obtained by distilling the calcium salt of the aromatic acid or a mixture of the salts of an aromatic and aliphatic acid. The reaction is precisely analogous to the process used for the preparation of aliphatic ketones,

$$2C_{6}H_{3}COOc_{4}' = C_{6}H_{5}CO.C_{6}H_{5} + C_{8}CO_{3},$$

Betwophenote,
$$C_{8}H_{6}COOca' + CII_{3}COOca' = C_{6}II_{5}.CO.CH_{3} + C_{8}CO_{3},$$

According to the second second

They possess the usual properties of ketones of the aliphatic series (see p. 69), which are illustrated by the various reactions described at the end of this preparation.

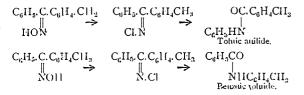
A special interest attaches to the oximes of those ketones which contain two different radicals linked to the CO group. Many of these substances exist in two isomeric forms, which are readily converted into one another. Phenyltolylketoxime exists in two forms and benzildioxime in three forms, which cannot be explained by structural differences of constitution. They must therefore represent different space configurations of a type analogous to that of citraconic and mesaconic acid (Hantzsch, see p. 265). They are distinguished by the terms "syn" and "anti," corresponding to "cis" and "trans" among the unsaturated acids. "Anti" signifies away from the group, the name of which follows ; "syn" signifies the position near that group (see pp. 283 and 301),

 $\begin{array}{cccc} C_{0}II_{5}.C.C_{6}II_{4}.CII_{3} & C_{6}II_{5}.C.C_{6}II_{4}.CII_{3} \\ \parallel & \parallel \\ IIO.N & N.OH \\ \mathcal{Synt-Phenyltolylliceoxime.} & \mathcal{Auti-Phenyltolylketoxime.} \end{array}$

Benzil forms three dioximes which are distinguished by the names "syn," "anti," and "amphi."

 $\begin{array}{ccccccc} C_{c}II_{5}C.C.C_{6}H_{5} & C_{0}H_{5}.C & C_{6}H_{5}.C & C_{6}H_{5}$

The action of PCl₅ on these substances, known as Beckmann's reaction, is of great importance in distinguishing the different forms of ketoximes. The two isomeric phenyltolylketoximes yield two different amides,



Toluic anilide, on hydrolysis, forms toluic acid and aniline, whereas benzoic toluide yields benzoic acid and toluidine. It follows therefore that, in the original compound, the first contains the hydroxyl nearer the phenyl group and the second nearer the tolyl group.

For further details on the stereoisomerism of nitrogen compounds, the text-book must he consulted.

PREPARATION 101.

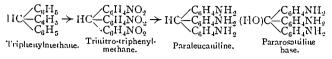
Diphenylmethane.—This reaction is analogous to that of aluminium chloride on a mixture of benzene and henzyl chloride referred to in the notes on Prep. 100, p. 310. The reaction is also effected by the use of zinc dust or finely-divided copper (Zincke).

PREPARATION 102.

Triphenylmethane.—This is another example of the "Friedel-Crafts' reaction, which has already been referred to in the notes on Prep. 100, p. 309.

The synthesis of pararosaniline from triphenylinethane is one which has gone far to solve the problem of the constitution of the important class of triphenylmethane colouring matters.

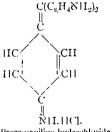
Rosaniline or magenta was originally obtained by oxidising with arsenic acid a mixture of aniline with o- and ptoluidine. The product was then lixiviated and treated with common salt, which converted the arsenate into the hydrochloride of rosaniline. Pararosaniline was prepared in a similar way from a mixture of aniline and p-toluidine. The series of reactions by which triphenylmethane is converted into pararosaniline may be represented as follows :----



By the action of hydrochloric acid on the base, the hydrochloride of pararosaniline is formed, which is the soluble colouring matter,

 $110.C(C_{c}II_{4}NII_{2})_{3} + IICl = C(C_{c}II_{4}NII_{2})_{3}Cl + II_{2}O.$

The constitution of the hydrochloride is doubtful; but the so-called *quinonoid* structure, by which the substance is represented as a derivative of quinone, is generally accepted,



Pararceauiline hydrochbuide.

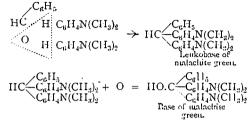
The formation of rosaniline from a mixture of aniline, σ - and p-toluidine is represented by assuming that the methyl-group of p-toluidine acts as the link which connects the nuclei of aniline and σ -toluidine.

 $\begin{array}{c|cccc} C_{6} II_{4} N II_{2} \\ II & II \\ II & II \\ II & II \\ II & II \\ C_{6} II_{3} \\ CII_{3} \\ \end{array} \xrightarrow{\begin{subarray}{c} C_{6} II_{4} N II_{2} \\ C_{6} II_{3} \\ CII_{3} \\ \end{array} \xrightarrow{\begin{subarray}{c} C_{6} II_{4} N II_{2} \\ C_{6} II_{3} \\ CII_{3} \\ \end{array} \xrightarrow{\begin{subarray}{c} C_{6} II_{4} N II_{2} \\ C_{6} II_{3} \\ CII_{3} \\ \end{array} \xrightarrow{\begin{subarray}{c} C_{6} II_{4} N II_{2} \\ C_{6} II_{3} \\ CII_{3} \\ \end{array} \xrightarrow{\begin{subarray}{c} C_{6} II_{4} N II_{2} \\ C_{6} II_{3} \\ CII_{3} \\ \end{array} \xrightarrow{\begin{subarray}{c} C_{6} II_{4} N II_{2} \\ C_{6} II_{3} \\ CII_{3} \\ \end{array} \xrightarrow{\begin{subarray}{c} C_{6} II_{4} N II_{2} \\ C_{6} II_{3} \\ CII_{3} \\ \end{array} \xrightarrow{\begin{subarray}{c} C_{6} II_{4} N II_{2} \\ CII_{3} \\ \end{array} \xrightarrow{\begin{subarray}{c} C_{6} II_{4} N II_{2} \\ C_{6} II_{3} \\ CII_{3} \\ \end{array} \xrightarrow{\begin{subarray}{c} C_{6} II_{4} N II_{2} \\ C_{6} II_{3} \\ CII_{3} \\ \end{array} \xrightarrow{\begin{subarray}{c} C_{6} II_{4} N II_{2} \\ C_{6} II_{3} \\ \end{array} \xrightarrow{\begin{subarray}{c} CII_{3} \\ \end{array} \xrightarrow{\begin{subarray}{c} C_{6} II_{4} \\ \end{array} \xrightarrow{\begin{subarray}{c} CII_{3} \\ \end{array} \xrightarrow{\begin{subarray}{c} CII_{3} \\ \end{array} \xrightarrow{\begin{subarray}{c} CII_{3} \\ \end{array} \xrightarrow{\begin{subarray}{c} CII_{4} \\ \end{array} \xrightarrow{\ben{subarray}{c} CII_{4} \\ \end{array} \xrightarrow{\ben$

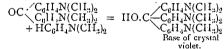
PREPARATION 103.

Benzaldehyde Green.--The formation of malachite green (benzaldehyde green) hy the action of benzaldehyde

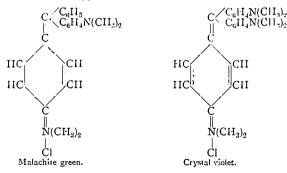
upon dimethylaniline in presence of zinc chloride, and sulisequent oxidation of the product, may be interpreted on similiar lines, and has already been referred to. (See notes on Prep. 59, p. 279).



The preparation of "crystal violet" from Michler's compound and dimethylaniline in presence of $POCl_3$ may be explained in a similar fashion,



The constitution of the hydrochlorides of malachite green and crystal violet will appear as follows :---



PREPARATION 104.

Phthalic Acid. In the formation of phthalic acid by the oxidation of naphthalene with sulphuric acid, the mercuric sul-

phate acts as a cacalyst. The latter reagent has been used successfully in other oxidising processes, although the manner of its action is not yet explained. The formation of phthalic acid from naphthalene represents the initial stage in the manufacture of artificial indigo from cod-tar. The subsequent processes consist in converting the acid into the anhydride by sublimation, the anhydride into phthalimide by the action of annuonia gas, and the phthalimide into anthranilic avid by the action of sodium hypobromite (Holinann's reaction, see p. 8a).

$$\begin{array}{c} c_{\mathfrak{p}} \Pi_{\ell} = \frac{c_{0}}{c_{0}} \quad o \twoheadrightarrow c_{\mathfrak{g}} \Pi_{\mathfrak{p}} = \frac{c_{0}}{c_{0}} [N\Pi \twoheadrightarrow c_{\mathfrak{g}} \Pi_{\mathfrak{q}} \times c_{0} \Pi_{\mathfrak{p}}] \\ = \frac{c_{\mathfrak{g}} \Pi_{\mathfrak{p}}}{c_{\mathfrak{g}} \Pi_{\mathfrak{q}}} \sum_{cooll.} \end{array}$$

The anthranilic acid is then converted into indigo by rombining it with chloracetic acid and fusing the product with caustic alkali, which gives indoxyl and linally indigo by oxidation,

$$\frac{C_{\mathfrak{g}}\Pi_{\mathfrak{g}}}{C\mathfrak{o}\mathfrak{o}\mathfrak{l}\mathfrak{l}_{\mathfrak{g}}} \xrightarrow{\mathsf{N}\Pi_{\mathfrak{g}}} + ClC\Pi_{\mathfrak{g}}CO\mathfrak{o}\mathfrak{l}\mathfrak{l} \xrightarrow{\mathsf{C}} C\mathfrak{o}\mathfrak{l}\mathfrak{l}\mathfrak{l} \xrightarrow{\mathsf{C}} C\mathfrak{o}\mathfrak{l}\mathfrak{l}$$

$$\frac{C_{\mathfrak{g}}\Pi_{\mathfrak{g}}}{C\mathfrak{o}\mathfrak{o}\mathfrak{l}\mathfrak{l}} \xrightarrow{\mathsf{N}\mathfrak{l}\mathfrak{l}\mathfrak{c}\mathfrak{l}\mathfrak{l}\mathfrak{g}} \xrightarrow{\mathsf{C}} C\mathfrak{o}\mathfrak{l}\mathfrak{l}\mathfrak{l} \xrightarrow{\mathsf{C}} C\mathfrak{o}\mathfrak{l}\mathfrak{l}\mathfrak{l}$$

$$\frac{C_{\mathfrak{g}}\Pi_{\mathfrak{g}}}{C\mathfrak{o}\mathfrak{o}\mathfrak{l}\mathfrak{l}} \xrightarrow{\mathsf{C}} C\mathfrak{o}\mathfrak{l}\mathfrak{l}\mathfrak{l} \xrightarrow{\mathsf{C}} C\mathfrak{o}\mathfrak{l}\mathfrak{l}\mathfrak{l} \xrightarrow{\mathsf{C}} C\mathfrak{l}\mathfrak{l}\mathfrak{l}\mathfrak{l}$$

$$\frac{C_{\mathfrak{g}}\Pi_{\mathfrak{g}}}{C\mathfrak{o}\mathfrak{o}\mathfrak{l}\mathfrak{l}} \xrightarrow{\mathsf{C}} C\mathfrak{o}\mathfrak{l}\mathfrak{l}\mathfrak{l} \xrightarrow{\mathsf{C}} C\mathfrak{l}\mathfrak{l}\mathfrak{l}\mathfrak{l}$$

PREPARATIONS 105 and 106.

Naphthalenesulphonate of Sodium. β -Naphthol.— The formation of the sulphonic acid of naphthalene and the corresponding phenol by fusion with caustic soda is analogous to that of benzene sulphonic acid and phenol (see Prep. 74, p. 177, and 76, p. 179. It should be noted that naphthalene forms two series of mono-derivatives distinguished as a and β compounds. By the action of sulpharic acid on naphthalene, both a and β sulphonic acids are formed. At a lower temperaturg (100) the product consists mainly of the a compound; at a higher temperature (170°) of the β compound. β -Naphthol and its derivatives are used for the preparation of azo-colours (see Reaction 6, p. 163), and for that of β -naphthylamine. The latter is obtained by the action of ammonia under pressure on β naphthol,

 $C_{t0}H_{7}OH + NH_{4} = C_{10}H_{7}NH_{2} + H_{2}O.$

This reaction is resorted to for the reason that naphthalene forms only the *a*-nitro-compound with nitric acid. The method, similar to that used for preparing aniline from nitrobenzene, cannot, therefore, he employed for the production of β -naphthylanine. *a*-Naphthol is mainly used for the manufacture of yellow and orange colours (Martius and naphthol yellow) by the action of nitric acid, and are similar in constitution to picric acid (see Prep. 107).

The naphthols differ from the phenols of the benzene series in forming ethers after the manner of aliphatic alcohols, viz., by the action of sulphuric acid on a mixture of the naphthol and the alcohol, which the other phenols do not,

$$C_{10}H_{7}OH + CH_{3}OH = C_{10}H_{7}OCH_{3} + H_{2}O$$

Naphthyl niethyl ether.

PREPARATION 108.

Anthraquinone.—The constitution of anthraquinone is derived from various syntheses, such as the action of zinc dust on a mixture of phthalyl chloride and benzene, or by heating benzoyl benzoic acid with P₃O₅,

$$C_{g}II_{4} \underbrace{\begin{array}{c} COC \\ C_{G}II_{4} \end{array}}_{COCI} + C_{g}II_{g} = C_{g}II_{4} \underbrace{\begin{array}{c} CO \\ CO \end{array}}_{CO}C_{g}II_{4} + 2IICI$$

$$C_{g}II_{4} \underbrace{\begin{array}{c} COC \\ COOII \end{array}}_{COOII} = C_{g}II_{4} \underbrace{\begin{array}{c} CO \\ CO \end{array}}_{CO}C_{g}II_{4} + II_{2}O.$$

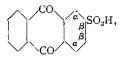
Unlike henzoquinone, it is not reduced hy sulphur dioxide (see Prep. 85, p. 193). Heated with HI or zinc dust it is converted into anthracene.

PREPARATION 110.

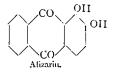
Alizarin.—The first synthesis of alizarin is due to Graebe and Liebermann (1868). The present method was discovered simultaneously by these chemists and by Perkin. By the action

316

of furning sulphuric acid on anthraquinone, the main product is β -anthraquinone monosulphonic acid,



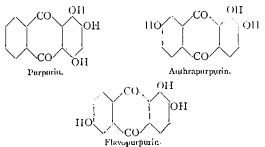
By fusion of the sodium salt with caustic soda and potassium chlorate, the hydroxyl groups enter the a and β position. The constitution of alizarin is therefore



The constitution has been determined by its synthesis from phthalic anhydride and catechol in presence of concentrated sulphuric acid (Baeyer),

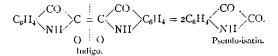
$$C_{6}II_{4} \xrightarrow{CO} O + C_{6}H_{4} \xrightarrow{OH} I = C_{6}H_{4} \xrightarrow{CO} C_{6}H_{2} \xrightarrow{OH} I$$

Other colouring matters have been obtained by the oxidation of alizarin (purpurin), and by fusion of the disulphonic acids of anthraquinone with caustic soda (anthrapurpurin and flavopurpurin). It is an interesting fact that, among the numerous diand poly-hydroxyanthraquinones, only those which have the two hydroxyls in the $\alpha\beta$ position are colouring matters (Liebermann and Kostanecki),

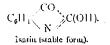


PREPARATION 111.

Isatin.--The formation of isatin from indigo may be represented as follows :--

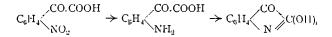


This compound represents the unstable pseudo- or lactamform, and passes into the stable or lactim-form (Baeyer),



There exists, however, some uncertainty as to which formula represents the stable form. Derivatives of both forms are known, and the compound offers an example of *tautomerism* (see Notes on Preps. 16, p. 252), or, as it has been also termed, *pscudomerism*.

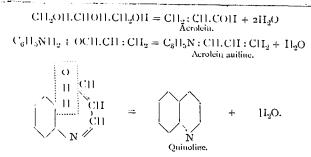
The constitution of isatin has been determined by its synthesis from *o*-nitrophenylglyoxylic acid,



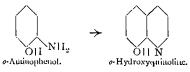
which passes on reduction into the amino-compound, the latter forming the anhydride or isatin (Claisen).

PREPARATION 112.

Quinoline.—The formation of quinoline by "Skraup's reaction" may be explained as follows: The sulphuric acid converts the glycerol into acrolein, which then comhines with the aniline to form acrolein-aniline. The latter on oxidation with nitrobenzene yields quinoline.



The reaction is a very general one, and most of the primary aromatic amines and their derivatives can be converted into quinoline derivatives, provided that one ortho-position to the amino-group is free. *o*-Aminophenol, for example, yields *o*-hydroxyquinoline in the same way,



PREPARATION 113.

Quinine Sulphate.-Quinine belongs to the group of "vegetable bases" or alkaloids. These substances are widely distributed among different orders of plants, and are usually colourless, adourless, and crystalline solids. A few, however, are liquids (conine and nicotine), and possess an unpleasant smell. There is no general method by which the alkaloids can be isolated from the plants in which they are found. They usually exist in combination with acids, such as malic, lactic, and other common vegetable acids. Frequently the acid present is peculiar to the plant in which it occurs. Quinine and the other cinchona alkaloids are found in combination with quinic acid, morphine with meconic acid, aconitine with aconitic acid, &c. A common method for separating the alkaloid is to add an alkali. If the base is volatile in steam, like conine, it is distilled with water; if, as generally happens, the substance is non-volatile, it is extracted by means of a suitable volatile solvent, such as ether, chloroform, alcohol, amyl alcohol, &c. The solvent is then distilled off, and the alkaloid, which remains, is either crystallised or converted into a crystalline salt.

The alkaloids are strong bases, which turn red litmus blue, and are very slightly soluble in water. They form soluble salts and double salts with platinic and auric chlorides. The principal general reagents for the alkaloids are :

I. A solution of iodine in potassium iodide, which forms a reddish-brown precipitate of the periodides.

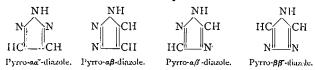
2. A solution of phosphomolybdic acid in nitric acid, which gives yellow precipitates of different shades.

3. A solution of potassium mercuric iodide, which forms white or yellowish-white precipitates.

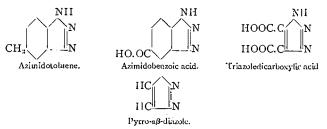
The constitution of quinine is not yet elucidated. Its relationship to quinoline has long been known, since it gives this substance on distillation with caustic potash (Gerhardt).

PREPARATION 114.

Phenylmethyltriazole Carboxylic Acid.—The mother substance of this compound is a triazole, viz., μ yrro- $\alpha\beta$ -diazole, which is one of four isomeric compounds :



Pyrro- $\alpha\beta$ -diazole was first obtained by the oxidation of azimidovoluene, which in turn was prepared by the action of nitrous acid on *o*-toluylenediamine,



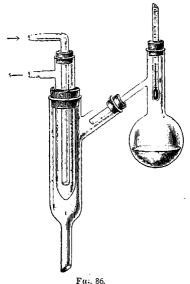
It is a colourless oil, h. p. 280°, with the properties of a weak secondary base, dissolving in acids, and forming easily hydrolysable salts.

The reaction described in this preparation is of a general character, and furnishes a useful method for preparing members of this series of heterocyclic compounds, Diazobenzolimide condenses in a similar fashion with ketones (acetophenone) and dibasic esters (malonic ester) as well as with ketonic esters, as in the present case. These substances possess the usual properties of cyclic compounds; carboxyl may be removed as CO₃, and alkyl side-chains oxidised to carlioxyl; they may be sulphonated and nitrated, and the nitro-group reduced to an amino-group; the phenyl group attached to the nitrogen may also be removed by oxidation. Thus, phenylinethyltriazole carboxylic acid loses CO, on heating, and on oxidation the methyl group becomes carlioxyl and can also he removed in the same way. The resulting product is phenyl triazole. The properties of the individual triazoles are influenced, like other cyclic compounds. by the groups attached to the nucleus, and to some extent also by the basic character of the mother substance.

HINTS ON THE INVESTIGATION OF ORGANIC SUBSTANCES

Provide yourself with a good book of reference, or chemist's pocket book which contains tables of physical constants.

Homogeneity.—Determine if the substance is homogeneous. A Liquid.—If it is a liquid, distil a few c.c. from a miniature distilling flask with a long side-tube, but no condenser, or with



the apparatus shown in Fig. 86, in which the condensing surface is supplied by an inner tube through which water percolates.¹

Use a thermometer and collect the distillate in a test-tube. Note the boiling-point, and observe if it fluctuates or remains constant and if any solid residue remains. A low boiling - point generally denotes a low molecular weight. A portion distilling in the neighbourhood of 100° may indicate the presence of water.

It is useful to shake a known volume (5 c.c.) of the liquid with an equal volume of water and to

note if the substance dissolves, or if any marked change in the volume of the liquid occurs. A convenient apparatus for this

¹ This apparatus can also be used as reflux condenser or for collecting evolved gas if the side piece is furnished with a delivery tube dipping under water or infrcury. purpose is shown in Fig. 87, which is merely a small and narrow, graduated cylinder holding 10 c.c.¹ The solubility of a portion of the liquid is an indication of the presence of a mixture. Furthermore, the specific gravity of the insoluble portion (its floating or sinking in the water) will be roughly indicated and should be noted.

A Solid.—If the substance is a solid, examine a few particles on a slide under the microscope, or, better still, recrystallise a little if possible and notice if the crystals appear similar in shape. If it is a mixture, try to separate the constituents by making a few trials with different solvents, water, alcohol, ether, benzene, petroleum spirit, ethyl acetate, acetic acid, etc. If it appears homogeneous, determine the meltingpoint, the sharpness of which will be a further confirmation. If it turns out to be a mixture, it must be further treated in the manner described under "mixtures" (p. 343).

The Action of Heat.—We will assume in the first FIG. 87. place that the substance is homogeneous and consists

of a single individual. Heat a portion on platinum foil and notice if it volatilises, chars, or burns with a clear, luminous, non-luminous (aliphatic), or smoky (aromatic) flame. Determine the nature of the residue, if any, when the carbon has burnt away.

Metal or metallic oxide or carbonate may indicate the presence of an organic acid, phenate, or double salt of a base.

Sulphate, sulphite, or sulphide may indicate a sulphate, sulphonate, mercaptan, or bisulphite compound of an aldehyde or ketone.

Cyanide may indicate a cyanide or ferrocyanide, etc.

Heat a little of the substance in a small, hard-glass tube and observe whether the substance melts, chars, explodes, sublimes, or volatilises ; whether an inflammable gas, water, etc., is evolved ; also notice the smell.

Carbohydrates, polyhydric alcohols, higher organic acids (*e.g.*, stearic), dibasic and hydroxy-acids (*e.g.*, tartaric), certain amides (*e.g.*, oxamide), alkaloids, and azo and other organic colours char

¹ Both pieces of apparatus (Figs. 86 and 87) can be obtained from Mr. O. Baumbach, B. Linte Grove, Oxford Street, Mauchester.

and give off water or (if nitrogen is present) ammonia or basic constituents. But a great number of common organic compounds are volatile without decomposition.

The Elements.—Test for nitrogen,¹ sulphur, and halogens. If none of these are found, carbon and hydrogen are present and, if the substance has given off water or is soluble in water, it may be assumed that oxygen is present as well. The action of sodium on the substance, if liquid, or on its solution in benzene or ligroin, if solid, should be tried in the apparatus, Fig. 86, and the gas evolved ' tested for hydrogen, which if present, may indicate hydroxyl, ketone, or ester groups.

The presence of nitrogen may indicate an animonium salt, organic base (anine or alkaloid), amino-acid, amide, cyanide, isocyanide, oxime, nitroso- or nitro-compound, azo-compound, etc.

The presence of sulphur may indicate a sulphate of an organic base, alkyl sulphate, sulphite, sulphide, mercaptan, sulphonic axid, bisulphite compound of ald hyde or ketone.

The presence of a halogen may indicate a haloid salt of a base, alky-l, alky-lenc, or ary-l halide, acid halide, haloid derivative of an aldehyde or acid. Some substances, like mustard oils, annino-sulphonic acids and thioamides, contain hoth nitrogen and sulphur.

Solubility.—Try if the substance dissolves in hot or cold water. Apart from the salts of organic bases and acids, many of which are very soluble in water, the solubility of simple organic substances is generally determined by the presence of the OH group (including CO.OH and SO₂.OH groups) and to some extent by the NH₂ group. The greater the proportion of OH groups to carbon, the greater, as a rule, is the solubility in water. The lower alcohols, methyl, ethyl and propyl alcohols, are miscible with water; normal butyl and *iso*butyl alcohols (fermentation) dissolve in about 10 parts of water at the ordinary temperature; amyl alcohol (fermentation) in about 40 parts of water. The first two may be separated from solution by the addition of solid potassium carbonate. The addition of common salt is sufficient to

324

¹ It is sometimes difficult to detect nitrogeu by the sodium test. The result should not be regarded as conclusive, especially if the substance is volatile, unless it has been dropped in small quantities at a time into the melted nietal, which should be heated in a hard-glass tube clamped in a retort-stand. Special care must be used with ultro-compounds, which may explode and shatter the tube.

separate the last three (propyl, butyl, and amyl). The polyhydricalcohols,glycol, glycerol, and mannitol, and also substances like the sugars are extremely soluble, for the proportion of OH groups to carbon is high. Ordinary phenol requires for solution 15 parts of water, whereas the di- and tri-hydric phenols readily dissolve. The same applies to acids. The lower monobasic aliphanic acids (formic, acetic, propionic, and normal butyric) are easily soluble in water, whereas *industry* requires 3 parts apply voleric about 30 parts of water. The last three separate from water on the addition of salt. The dibasic and hydroxyavids, where the proportion of carbon is small (succinic, tartaric, and cibic), are naturally more soluble than the monobasic acids having the same number of carbon atoms.

The majority of aromatic acids are not very soluble in water at the ordinary temperature, for the proportion of carlion to carboxyl is high; the hydroxy- and polybasic and also aminoacids are more soluble than the unsubstituted monobasic acids (or, if substituted, where the substituents are halogens or nitrogroups, which diminish, as a rule, the solubility). One thousand parts of water dissolve about $2\frac{1}{2}$ parts of benzoic, $2\frac{1}{3}$ parts of salicytic, ε parts of phthalic, and 150 parts of mandelic acid. Acids are having albe and tannic acids are readily soluble in water.

The subbonic acids and also many of their salts are very soluble.

The lower alphatic amines and amides are soluble in water, but not the higher intembers, nor the simple aromatic amines; but some diamines, amino-phenols and amino-acids are moderately soluble. Many of these soluble compounds may be extracted with ether after salting-out (adding common salt to saturation). If the substance is soluble in water, it may be one of the above-named compounds, or a lower aldehyde or ketone, or a bisalphite compound of these substances, or the salt of a base or avid.

The following is a list of the more soluble organic compounds their hoiling-points, melting-points and solubilities, which are roughly indicated by the letters x (soluble in cold water) h.s.(soluble in but water).

SOLUBLE LIQUIDS AND SOLIDS.

	Soluble.	Melting- point.	Boiling- point.
Alcohols-			
Methyl (p. 67)	s.		66
F.thyl (p. 49)	13	-	78
n-Propyl	**		97
<i>i</i> - <i>p</i>)+ 7)		85 1 147
	7) }}		1 108
Ally! (p. 100)		-	97
ltenzy[(p. 195)	*3	-	207
Olycol	**	-	197
Glycerol (p. 106)	۰,	- 1	1 290
Aldehydes-			1
Fornialdeliyale	5,	- 1	~ 21
Acetaldehyde (p. 64)		- durante	≈(
Chloral	• • •	decomp.	
Chloral hydrate (p. 99)	*)	57	90
Byeryl chloral hydrate	*)	78	decomp.
Acroleiu	11	<u> </u>	52
Kennes-			
Acetone (p. 69)	5.	- 1	56
Methyl ethyl kenone	دد		Ĕ.
Eisulphite compounds of aldehydes and ketones	**	decomp.	- 1
Acids—		1	
Fornuc (p. 106)	S.		100
Acetic (p. 74)	(م	- 1	119
Propionie	74 .	-	140
<i>w</i> -Buyric (p. 98)	**	_	163
Clubracetic (p. S7)	- ++ +}	62	155
Dichloracetic	**	-	LQO
Trichloracetic (p. 99)		52	195
Broniacetic (p. 80)		50	208
Aminoacetic (Clycocoll) (p. 90)		230	
Aminocaproic (Lencine) (p. 133)	It.s.	66	-
Acrylic	s.	10 80	140
Glycollic (p. 102)		50	decomp.
Glyoxylic acid (p. 102)		_	decourp.
Pyrucic (p. (24)	27	L	163
Pyru«ic (p. 1241)	**	20	
Malouic (p. 97)	**	>32	decomp.
Ethyl malouic	•,	112	
Succinic 10. 113)	**	180) formation formation formation of the second secon
Malic (p. 112)	*3	100	decomp.
Tartaric (p. 114)	+) +)	169	1 ,,
Citric (p. 124)	>r	154	, í,
Citracouic (p. 125)		Š.)	auhyd.
Benzoic (p. 302)	h.s.	L72	
o-Chlorobenzoic	**	137	- 1
	>>	150	· _

SOLUBCE LOUIDS AND SOLUES (continued).

	Soluble.	Melting- point.	point.
	, .		· · · · · · · · ·
Acids- o-Hydroxybeuzoic (Salicylic) (p. 190)		1	
	l L 3. '	155	auhyd.
p_{-} p_{-	34	200	_
o Autinobenzoic (Authrauilie)	1 28	744	
···· ··· · · · · · · · · · · · · · · ·		L74	-
f **		Lº7	
e l'oluive "	5 3.	LOD	
///,		FIO	· -
$f_{\rm m} = f_{\rm m} = \{(L_1, (76)), \dots, (1, 1, 1, 1, 1, 1, 1, 1, 1, 1, 1, 1, 1, 1$		179	
Ταιμία	1	decomp.	_
Maudelic (p. 205)	1	115	— .
Beuzilie (p. 201)	l	LSO	
Citutantic (p. 204)		L <u>5</u> 3	- 1
Hydrociuunui: (p. 204)		47	0.4.1.1
Benzene sulphonic (p. 177)	· · · ·	213	લાધપુર્લ.
a-Naplu halene sulphonic		00	
β (p. 218)		100	
β-Naphiluot 6. sulphouic	1	r25°	
5 , 6.8. disulphonic G \ldots \ldots	1	-	- 1
,, 3.6. ,, K Sulplauilic (p. 175)	1.12	1,	
Alkyl acid sulpliates (p. 50).	17.S. S.	decoup.	_
Sulphonal	h.s.	126	
Phenols-			
Plieuol (p. 179)	d lus.	43	TST
Catechol	į к.	104	245
Resorcinol		1.63	276
Quinol (0. 193)	·)1	LÓG	suhl.
$(\operatorname{Orcinol}(\operatorname{cryr}), \ldots, \ldots,$	(4)	50	
Pyrogallol	دم · در ·	107	293
Phorogluciuol		217	subl.
p-Animphenol (p. 146)	1L.5.	134	
a-Naphthol		95	-
β- ,, (μ. 219)	. ,,	120	
Carbohydrate-			
()h(cose (p. 135)	. 8.	146	1
Galactose	. "n	161	
Lævulose		95 160	1
Lactose	 	205	1
Maltose			
llextrin	,	1 -	
Starch	h.s.	-	-
Clucosistes-	1	}	
Amygdalin		200	-
Arbitin	. j 1 u.s.	L ⁸ 7	
Heliciu	• • • •	175	
Saliciu	• • • •	201	1

SOLUPLE LIQUIDS AND SOLIOS (continued).

	Soluble.	Melting. point,	Boiling- point.
Bases— Methylanine (p. 80) Ulimeiltylanine Trine(lylanine Bitylanine Diethylanine Benzylanine Plenylanine $n'' = p$ (p. 155) $p' = n$ Printine Trinellylanine Oriethylanine Plenylanine $n'' = p$ (p. 155) $p' = n$ (p. 173) Pyridine Caffeine (p. 131)	S. 37 83 83 83 93 93 93 93 93 93 93 93 93 93 93 93 93		gas ~ : 19 57 68 ; 19
 Avride: and Cyanides— Fornanuide (p. 77) Urea (p. 726) Thiourea (p. 192) Succininide (p. 209) Fornanuide (p. 209) Fornanuide (p. 209) Fornanuide (p. 151) Acetoniirile (p. 79) Salls of bases and acids. Acid anhydrides and chlorides dissolve gradually on warning and yield the acid. 	5.)) b.s. s. h.s.))); 5.		192 282 decony). 28

The above preliminary investigation will determine the further course of investigation, but the following rough plan may serve as a guide.

§ I. SINGLE SUBSTANCE SOLUBLE IN WATER :--

I. Contains only Carbon, Hydrogen and Oxygen.— The number of such substances, as seen from the above table, is comparatively small. It may be an *alcohol*, *aldehyde* or *ketone* of low molecular weight, *acid*, *phenol*, *carbohydrate* or *glucoside*.

Acids.—Make a solution (if not already dissolved) and test with litmus. If the liquid is acid, a free *wid* is probably present. If the liquid is neutral and a metal has heen found, a metallic salt is probably present. If the liquid is alkaline, it may be the alkaline salt of a phenol or an alkaline cyanide, both of which are hydrolysed in solution. The separation and identification of the acid is not a very simple matter. If the acid is an aromatic or an aliphatic acid of high molecular weight, in short, any acid which either does not appear in the table or is marked as only soluble in hot water, a few drops of conc. hydrochloric acid will usually precipitate it, and it may then be filtered, or removed with ether, and its melting-point determined. If no precipitate is formed, but the solution turns brown on the addition of an alkali, tannic or gallic acid may be present. If the acid is volatile and has a distinctive smell (formic, acetic, butyric, etc.), the solution should be acidified with sulphuric acid and distilled. The distillate will contain the free acid, which will probably have a distinctive smell. Individual tests may then be directly applied, but it is preferable to neutralise the distillate with caustic soda and evaporate to dryness on the water-hath, so as to obtain the sodium salt before testing. The free acid may be soluble and non-volatile, like oxalic, tartaric, succinic, citric, etc., and then special tests must be applied (see tests for these acids).

Phenols.—If it is a free phenol, ether will extract it from its aqueous solution. If it is present in alkaline solution, the solution should first be saturated with carbon dioxide. (N.B.—The alkaline solutions of catechol, quinol and pyrogallol darken rapidly in the air.) The following tests should then be applied.

Ferric chloride reaction.—Dissolve a drop of the free phenol in water and add a drop of *neutral* ferric chloride. A green (catechol), blue (orcinol, pyrogallol) or purple (phenol, resorcinol) colouration is produced, which is often destroyed by acid or alkali. Quinol is oxidised to quinone, and turns brown (p. 193). The naphthols give precipitates of dinaphthol (p. 220).

Schotten-Baumann reaction (p. 209).—This may be applied to the pure phenol in order to obtain the benzoyl derivative, and the melting-point determined, or the acetyl derivative may be prepared by boiling for a minute with acetic anhydride with the same object.

The action of bromine water (p. 180), Liebermann's nitrosoreaction (p. 180) and the phenolphthalein reaction (p. 186), using conc. sulphuric acid or zinc chloride, may also be applied.

Alcohols.—It may be a liquid alcohol (methyl, ethyl, propyl, etc., glycerol, benzyl) or a solution of it in water. In the former case its boiling-point will have already been determined. It may be further identified (1) by converting it into the benzoic

ester by the Schotten-Baumann reaction, and determining the boiling-point or melting-point; (2) by oxidation with excess of bichromate mixture (∞ grams of K₂Cr₂O₇ in 100 c.c. dilute sulphuric acid, I : 3 hy volume). The alcohols are boiled for some time with reflux condenser, and the product distilled, neutralised with alkali and evaporated on the water-bath and the sodium salts tested. Glycerol will be identified by its viscid character and reactions (p. 106). If the alcohol is in aqueous solution, it should first he fractionated and potassium carhonate added to the distillate, when the alcohol will separate. Glycerol or glycol in aqueous solution may be separated by evaporation on the water-bath.

Aldehydes and Ketones are detected in the first instance by: (1) Shaking with a cold saturated solution of sodium bisulphite (see Reaction 2, μ . 67). (2) Adding to the aqueous solution p-bromo- or p-nitro-phenylhydrazine acetate solution (see Reaction 2, p. 70).

The aldehyde may be distinguished from the ketone by its reducing action on alkaline copper sulphate, ammonia-silver nitrate and by Schiff's test (see Reactions, p. 67).

Carbohydrates will char on heating, and give off water and emit a sinell of burnt sugar. The substance is tested with alkaline copper sulphate, ammonia-silver nitrate, phenylhydrazine acetate or Molisch's test (see p. 136). Cane-sugar will not respond to these reactions until it has been boiled for a few minutes with a few drops of dilute sulphuric acid and inverted (see Prep. and Notes). Special tests may then be applied to identify the particular sugar. A few glucosides are soluble in water, and give the sugar reactions after boiling with dilute acid.

2. Contains Nitrogen.—First test the original solid or liquid by heating in a hard-glass tube with soda-lime (p. 2), and notice if the smell is that of ammonia (ammonia salt, amide or cyanide), an amine (amine or amino-acid) or a pyridine base (alkaloid).

Dissolve the substance in water, add caustic soda solution and warm.

Ammonium or amine salts, if present, emit the smell of ammonia or amine; if the salt of an insoluble organic hase is present (amine, alkaloid), it may be precipitated as a liquid or solid. Salts of aliphatic bases and bases such as benzylamine and pipericline are neutral; salts of aromatic bases (animogroup in the nucleus) are acid. A soluble organic base (lower amine, benzylamine, pyridine) will be detected by its smell. Most aromatic a mino-compounds and alkaloids are insoluble in water. Some aromatic diamines and aminophenols are moderately soluble. The nature of the amine, whether primary, secondary, or tertiary, should then be investigated as described under § II. 2.

Amino-acids of both the aliphatic and aromatic series will also come under this head. Substances like glycocoll, alanine, etc., are very soluble in water, giving neutral solutions, and may be identified by means of the copper salt (see p. 91). Amino-acids of the aliphatic series also evolve nitrogen when treated with sodium nitrite and hydrochloric acid, and give off amines when heated with soda-lime. Amino-acids of the aromatic series may be cliazotised and coupled with phenols, like aromatic amines (see p. 151).

Amides and Cyanides .- Many amides and a few cyanides are soluble in water. They are decomposed by hot concentrated aqueous or alcoholic caustic soda solutions, by concentrated hydrochloric acid or sulphuric acid (equal vols. of acid and water) on long reflux boiling. In the first case, ammonia is evolved ; in the latter two cases, salts of ammonia are formed, which yield ammunia on heating with excess of caustic soda. Anilides behave si milarly, but aniline in place of ammonia is liberated and must be looked for. Some amides are difficult to hydrolyse with any of these reagents. In such cases, gently heating with a mixture of one volume of conc. sulphuric acid and two volumes of ethyl alcohol will yield the ester of the acid and ammonium sulphate. The ester can then be separated by adding a little water and extracting with ether, and can be hydrolysed and the organic acid identified (see p. 333), whilst the aqueous solution, after driving off dissolved ether, will give the smell of cammonia on warming with excess of alkali.

3. **Contains Halogen**.—It may be a halogen acid (e.g., chloracetic acid) or its salt, or the hydrochloride of a base or anino-acid, or a substituted aldehyde (chloral, butyl chloral). If it is a free halogen acid, the solution will have an acid reaction, and the solution will remain clear on adding caustic sodal of it is the hydrochloride of a base, it will give a precipitate with

AgNO₂, and the addition of caustic soda will cause the base to separate (if insoluble) as solid or liquid, or, if the base is volatile, will produce a strong ammoniacal smell. The further examination of the base is the same as that described under § I, 2. Acid chlorides are usually insoluble in water, but rapidly decompose, and may pass into solution as the free acid, giving at the same time free hydrochloric acid.

4. Contains Sulphur.—It may be the sulphate of a base, in which case the solution will give a precipitate with harinm chloride, and the process of examination is that described under § 1, 2. Heat with dilute hydrochloric acid. The bisulphite compound of an aldehyde or ketone will be decomposed and sulphur dioxide evolved. An alkyl acid sulphate will also be decomposed, and free sulphuric acid will be found in solution (see Reaction, p. 54). Distil with dilute sulphuric acid, and test the distillate for volatile aldehyde or ketone. p.-Bromo- and p-nitro-phenylhydrazine are useful reagents (see § I, I). An acid ester of sulphuric or sulphurous acid will also be decomposed hy dilute sulphuric acid, and the distillate may be tested for an If it is an aromatic sulphonic acid, it may be distilled alcohol. in steam with the addition of conc. sulphuric acid, when the hydrocarbon will distil (p. 292), or fused with caustic potash, when the phenol will be obtained (p. 179). Thiourea will also appear under this head, and should be looked for. Heat a little of the substance to the melting-point for a minute, and test for thiocyanate with HCl and FeCl₃.

§ 11. SINGLE SUBSTANCES, INSOLUBLE OR SLIGHTLY SOLUBLE IN HOT OR COLD WATER.—This category includes the majority of organic compounds.

1. Contains only Carbon and Hydrogen, or Carbon, Hydrogen, and Oxygen.

Liquids.—It may be a hydrocarbon (paraffin,olefine,aromatic) higher alcohol (c.g., amyl alcohol), aldehyde (c.g., benzaldehyde) ketone (e.g., acetophenone) acid (c.g., valeric acid), ether, ester, phenol (e.g., carvacrol) phenol ether (c.g., anisole).

Hydrocarbons.—The action of sodium when testing for the elements will already have indicated the hydrocarbon by its inertness. The immediate decolourisation of hromine water will identify it as an unsaturated hydrocarbon. A paraffin may be distinguished from an aromatic hydrocarbon by treating the

332

liquid with a mixture of concentrated sulpharic and nitric acids. (p. 142). The product is then poured into water. If the product sinks as a yellow liquid or solid it is probably a nitro-compound and the original hydrocarhon is aromatic. If it floats unchanged on the surface of the water, it is probably a paraffin. An aromatic hydrocarbon also dissolves in faming sulpharic acid on warwing and sbaking and does not separate on pouring the solution into water. A paraffin is unacted on and separates on the surface. There is also a marked difference in the smell of the two classes of hydrocarhons.

Higher Alcohols and Phenol.—The substance will react with metallic sodium yielding hydrogen, with phosphorus pentachloride giving HCl. It can be identified by its hoiling point and by the h.p. or m.p. of the benzoic ester (p. 208). In the case of a phenol it will possess a phenolic smell and may give a distinctive colour reaction with FeCl₃ (p. 180).

(p. 330).

Arids.—The number of liquid, insoluble acids is very limited and is confined to the aliphatic series. They possess distinctive b.p.'s and smells and dissolve readily in a solution of sodium carbonate.

Ethers and Phenol Ethers have usually a pleasant odour and if the methyl or ethyl ether is present are decomposed on beating with strong hydriodic acid. The evolved gas passed into alcoholic silver nitrate will give a precipitate as in Zeisel's method (p. 220).

Esters possess a fruity smell and usually distil without decomposition. Boil with reflux for 5 minutes on the water-hath a few c.c. of the liquid with 3 to 4 volumes of a ten per cent. solution of caustic potash in methyl alcohol and pour into water. Notice if the liquid dissolves and has lost the odour of the ester. An ester will be completely hydrolysed, and if the alcohol is soluble in water a clear solution will be obtained. If the alcohol is volatile and the solution neutralised with sulphuric acid and evaporated on the water-bath, the alkali salt of the organic acid mixed with potassium sulphate will be left and the acid may be investigated as described under §I. If it is required to ascertain the nature of the alcohol in the ester, hydrolysis must be effected with a strong *aqueous* solution of caustic potash

(1KOH,3H₂O). Then distil the liquid, using a thermometer. The alcohol, if volatile, will pass into the ceceiver, whilst the acid remains as the potassium salt in the vessel. The boiling point will give some indication of the former. The distillate should be fractionated and debydrated with solid potassium carbonate. Its hoiling-point and that of the benzoic ester is then determined.

Glyceridex.--If the substance is a liquid fat or oil (*i.e.* nonvolatile, which decomposes on heating, turning brown and evolving the smell of acrolein) then the hydrolysis is effected with methyl-alcoholic potash as described. After hydrolysis, the alcohol is driven off on the water-bath, the residue dissolved in water, and the organic acid set free with hydrochloric acid. The acid if solid is filtered, if liquid extracted with ether, or if soluble and volatile (butyric acid) distilled and the remaining liquid neutralised and evaporated to dryness. The glycerol is then extracted with alcohol and the alcoholic solution evaporated on the water-bath. The tests for glycerol may then be applied (p. 106). The following is a table of common insoluble liquids with their boiling-points and specific gravities. Where the temperature is not indicated the specific gravity has been determined at o".

ORGANIC LIGIODS, INSOLUBLE IN WATER. (Containing C and 11 or C, 11, and ().)

	Isoling- Jeoint	Sp. gr.	۳.
I//ydvesar/puis - p-Peotane i- i- n-Hexane n-Heyane etni, kyher, and Ligpan n-Octane Petrolenin (kanp oil) i-Anylene Panse (p. 136) Falue Potolenin (kanp oil) i-Anylene Falue Potolenin (kanp oil) i-Anylene Folgen Potolenin (kanp oil) i-Anylene Folgen Potolenin (kanp oil) i-Anylene Folgen Potolenin (kanp oil) i-Anylene Potolenin (kanp oil) i-Anylene Potolenin (kanp oil) i-Anylene Potolenin <	30 21 72 97 12 15 5 30 11 15 5 30 11 15 15 15 15 15 15 15 15 15 15 15 15		17 24 26 26 26 27 27 27 27 27 27 27 27

ORMANIC LEGIUS, INSOLUBLE IN WATER (continued).

	Boiling - 4 point.	Sp. gr.	1.
Hydracarbous (continued)— Cynnene Turpentine sil (Pinene) Lennon oil (Linnonene)	173 155—160 160—165		2#)
-1λ··/co/s— /- Λιιιγ! (μ. 69) (legy] Liu(dol Beuzy! (μ. 195)	131 190 198 206	0*\$12 0*830 0*868 1*043	24) (Ó (5) 20)
Aldehydes – Paraddehyde (p. 67) Civral Benzaddehyde (p. 196) Cauainaddehyde Anisaldehyde Ciunanic addehyde Salicytaddehyde (p. 188)	124 229 179 237 248 247 196	0'990 0'897 1'045 0'983 1'172 1'049 1'122	20 20
<i>b'ctenes</i> Мылу-получ кесоне Алекорананоне (п. 210) (ш.р. 20) Сатурне		0°879 1°032 0'953	1 <u>7</u> 15
Asids - i-Videric Cuproic	176 203	0*947 0*945	Ξ
Auhydrides— Avectic (p. 76)	. 138	1,08	13
Phenals 1 ⁴ Iunol (p. (79) (III.p. 43 [°])) o-Cresol (III.p. 31 [°]) h [*] h [*] h [*] k [*] (III.p. 31 [°]) h [*] (III.p. 31 [°]) h [*] k [*] (III.p. 31 [°]) k [*] (III.p. 30 [°]) Sequal Isoengestol	. 182 . 191 . 202 . 203 . 205 . 236 . 248 . 260	1'070 1'037 1'033 1'033 1'12 0'985 1'09 1'08	20 20 20
Ethers and Phenol Ethers- Retry other (p. 59) Ausyle, Methylal Acetal Ausole (p. 12t) Pltenevole Aniethole Suffrole	. 35 176 . 42 . 104 . 154 . 172 . 233 . 232	0'713 0'800 0'850 0'850 0'988 0'973 1'022 1'114	13
<i>F.slerg</i> - Methyl formate	. 32 . 57	0,001 0,000	20

ORGANIC LIQUIDS, INSOLUBLE IN WATER (continued).

	Boiling- point.	Sp. gr	· .
ieters (conjuncel)—			
Methyl propionate	79	0'937	_
butyrate	19	0.800	22.6
i-ralerate	117	0.879	
succinate	103	1 126.	17
artrate	280	L 340	
benzoate	199	1 °08ń	_*)
. salicylate	224	1187	• •
Ethyl formate	54	N. Gen	;***
" acetate (p. 81)	77	0,000	1263
,, acetoacetale (p. 83)	£SI		-
,, propionate	99	£,055)	27.6
., lusyrate	120	0.800	
" <i>i</i> -valerate	135	10.880	2.7
., oxalate	186	1.866	200
" malouate (p. 00)	108 210	1.080	20
$\frac{1}{2}$	decoup.	1°076 j	
" h	213	1'047	217
and the data in the second	227	1'181	
w-Propyl formate	3.	0'918	
	71	0.882	
$(l_{-})_{1}$, $(l_{$	101	0.885	214
propionate	127	0.001	
, butyrate	143	1.897	
benzoave		L'031	
n-Putyl formate.	107	0'010	
<i>i</i> , ,, , , , , , , , , , , , , , , , , ,	<u>9</u> 8	00 J	
14- 1) acetate) 25	o*86ó	
i , propionate	ι _ΰ δ	0'887	
,, butyrate	L37	0*887	-
<i>i</i> -valerate	169	0.875	
i-Augl formate	123	o*880	20
,, acetate	13/)	0.820	. 0
" propionate	160	0.882	
butyrate	£78	0.883	
" <i>i</i> -valerate	190	0.840	_
,, benzoate	261	1,001	_
, salicylate	270	_	
Glyceryl triacetate	258	L'155	-
Plienyl acetate	decorup.	0.01	_
	(9 <u>5</u> 200	1'093	
	325	1.022	
,, beuzoate (ui.p. 20 [°])	3-3	(114	_

Solids.—It may be a *hydrocarbon* (e.g., paraffin wax, naphthalene) *higher alcohol* (e.g., cetyl alcohol); *aldehyde* (e.g., p-hydroxybenzaldehyde) *ketone* and *quinone* (e.g., benzophenone, camphor) *acid* (higher fatty, e.g., palmitic acid or aromatic acid) *ester* (of glycerol, phenols or aromatic alcohols) *phenol* (e.g., thymol),

The process of investigation is similar to that described in the preceding section.

Acids.—A free acid may be at once identified by its solubility in a solution of sodium carbonate and by being reprecipitated by concentrated hydrochloric acid. If a metal has been discovered in the preliminary examination, a careful examination must be made for an organic acid. As the substance is insoluble in water the metal will probably not be an alkali metal. Boil the substance with sodium carbonate solution. The sodium salt of the acid passes into solution and the metallic carbonate is precipitated. Filter; boil the filtrate with a slight excess of nitric acid, add excess of animonia and boil until neutral, tests may then be applied in order to identify one of the common acids and the m.p. determined; but beyond this it is impossible to carry the investigation in a limited time.

	Melting. point.		Melting- point.
Ilydrocarbons Paraffin wax Naphchalcue (p. 216) Authraceue (p. 225) Phenawhreue Stilbeue Alcohols Cervl Alcohol	45—60 80 247 99 125	Acids-(continued) Anisic	(02 170 70 2(3 subl.
Meuthol	42 31 37	(p. 171) <i>Anhydrides</i> Beuzoic	12
Ketoues— Benzoplienone Benzil (p. 202) Benzoin (p. 203) Camphor	48 95 137 173	$\begin{array}{c} Phenols -\\ o \cdot Cresol \\ p \cdot \\ p \cdot \\ Thyuol \\ a \cdot Naphhol \\ p \cdot \\ $	31 36 44 93 132
$\begin{array}{c} Quinones - \\ Beuzoquinoue (p. 192) \\ o-Naphthaquinoue \\ \beta \\ \end{array}$	(16 L23 (15-120 (lecony). 203	Esters- Methyl oxalate (p. ros). Cetyl palmitate (Sper- maceti) Myricyl palmitate (Rees	54
Authraquinone (p. 225). Phenauthraquiuone Acids— Paluutic (p. 104)	205 62	wax) Glyceryl tripalmitate (Palmitin) (p. 104) Glyceryl tristearate	62—63 62
Nearic Stearic Benzoic (p. 699) o-H ydroxybenzoic (p. 690) number (p. 709) p. 201	69 122 (35 200 210	Gyearing	43

INSOLUBLE SOL(DS. (Containing C and H, or C, H, and O.)

COHEN'S ADV. P. O. C.

 \mathbf{z}

2. Contains Nitrogen.

Organic base.—If it is a base or unitic, amino-phenol or amino-acid, it will prohably dissolve in dilute hydrochloric acid and yield a chloroplatinate with platinic chloride. Some aromatic bases like diphenylamine are not very soluble in dilute acids. Amino-phenols and acids may be extracted with other from an acid solution to which ammonia has been added till faintly acid and then sodium acetate. Many amines and amino-phenols give quinones on oxidation with platassium bichromate and sulphuric acid having a characteristic smell (p. 192). Many of the common *alkuloids* when dissolved in hydrochloric acid (avoid excess) give a brown amorphons precipitate with iodine solution and respond to other general reactions for the alkaloids (see p. 320). To identify the individual alkaloid, special tests must be applied.

Primary, scrondary, and tertiary amines may be distinguished as follows: To a solution of the base in dilute hydrochloric acid add a few drops of sodium nitrite solution. In the case of primary aliphatic amines, a rapid evolution of nitrogen will at once occur; a primary aromatic amine at first gives a clear solution of the diazonium-salt, which evolves hitrogen and turns darker on warming. The effervescence, due to the liberation of nitrous finnes, is easily distinguished from that of nitrogen, which goes on uninterruptedly, even when the liquid is removed from the flame.

After the solution of the diazonium salt has been decomposed by warning, the phenol which has been produced may be extracted with ether, the ether evaporated, and the phenol identified by special tests. A solution of the diazonium salt, when poured into a solution of β -naphthol in caustic soda, will usually give a red azo-colour. The original amine, if liquid, may sometimes be identified by warming with a little acetyl chloride and converting it into the solid acetyl derivative, which is recrystallised and the melting-point determined (see Reaction 3, p. 76).

In the case of a secondary hase, the above treatment with hydrochloric acid and sodium nitrite will give an insoluble nitrosamine (liquid or solid), which is frequently yellow. It may be separated by ether and, after removing the ether, tested by Liebermann's nitroso-reaction (see Reaction 3, p. 159). Nitribus acid has no action on tertiary aliphatic amines, but forms nitroso-

APPENDIX

bases with tertiary aromatic amines (see p. 157), which dissolve in water in presence of hydrochloric acid, with which they form soluble hydrochlorides. Tertiary amines also combine with methyl iodide on warming (see Reaction, p. 157), but not with acetyl chloride. Primary amines give the carliamine reaction (p. 150), and unite with carbon bisulphide (p. 659).

Oximes.—It should he remembered that oximes act as bases as well as acids, and dissolve in both caustic alkalis and acids. On reduction in acid solution (with tin or zinc) they yield amines.

Cyanides and Amides are hydrolysed by caustic potash (aqueous or, better, alcoholic), conc. hydrochloric or sulpharic acid as mentioned previously under § I, 2. It should be mentioned that some amides are attacked only with difficulty, and must then be treated as described under § I, 2.

Nitro-compounds are frequently yellow or orange in colour. Heated with stannous chloride in conc. HCl or zinc dust and glacial acetic acid they dissolve and remain in solution on the addition of water. The base which is thus formed may be separated by adding an excess of caustic soda until the metallic oxide dissolves and then shaking out with ether. When the ether is removed, the base remains. If liquid, the base should be converted into the acetyl derivative by warming with acetyl chloride for a few minutes and pouring into water. The free hase or solid acetyl derivative, as the case may be, should he recrystallised and the melting-point determined. It can also he diazotised and coupled with β -naphthol.

Alkyl Nitrates are hydrolysed like other esters, and yield alcohol and nitric acid (p. 82).

Nitro-phenols and Nitro-acids dissolve in caustic alkalis as a rule with a deep yellow or orange colour. On reduction with stannous chloride or zinc dust, as described above, they yield the amino-derivatives. In the case of the amino-phenol, the solution is made alkaline with caustic soda, saturated with CO_2 , salt added and extracted with ether. In the case of the amino-acid, the method used is that described under Prep. 91 (p. 201).

Azo- and Azoxy-compounds. Both classes of compounds ore usually highly coloured and are rapidly decolorised by w2rming with a solution of stannous chloride and hydrochloric acid, forming amino-compounds (see Reactions, pp. 173, 177).

	Melting- µoint.	Boiling. Industry		Melting- point.	Boiling Twiny
	· · • •		Auritophenels-	*	
Bases (printery) Aufline (p. 140 - 1		132	Autopheuol (p.	;	
»-Nitrauiline	71			[:] (81	
	ių.		- Mediylamino-		
4 1		5	phenol (Mrs.D).	47	
- A Chivrapiline			/- Methylamino-	(- /	
		230	planal (Ortol) .	6	
/// · · · ·	7.)	1. 1. 1	J-q-Diaminophened		
-Bromaniline	31		(Amidol)	devoup.	
· //· · · · · ·	18	51			.
A (p. ()	U;		Cranecotrins and	1	
- Toluidius	:	417	Ó.cim.»		
111- 13		110	: Benzahlehyde ywai		·
	4.5	- tu <u></u> S	hydriu (p. 2003).	: >+>	showings
1		. et; •	Appoxium (p. 71)		•
5-2-1-2-Cunultur	1 63	શાળ કે	a-licuzahloxime (p.		
p-flydn symiline(p-	1	: 1	(1)7)	4.35	I
annin phenoD .	- iBq	4	[β-Benzakhaxime (p.	i.	:
Auisoline		224	ta7)	1.24	i -
Pheneticlice	l	, 225 i	A combinition and a since		
{ α·Naphthylandus .	1 50	:	(nearr)	دمًا	·
β	0.2				
Benzipling (tr. 148) -	0.2		evenides and	1	
o l'olivine	198 -		. Insides	i i	
a-Pbenyk-uediamius	les t		Sussinanide	-	her vinde
111- 21			Duoyi cyanide	•) iyi
(1r, 129)	0.		All of the participation of th		
A theuybenetication	_		• • • • • • • • • • • • • • • • • • •	1993) 1	4 1913
(p. 17.1	. 417		Beuzauide (p. 1989).	128	i
A-Dineshylphenyl-			Hydrobenzanitte (p.		1
vuestiaming (p					
(77)	. 4 ¹			1 42	
······································			Funnaniliste		
	•		Angtanilide q. 151		
Besca (smoundary)		:	Mythythostavilide	1 3-1	
Moltykuiliu.		W	Propinguilide	NC.	
Entry Laution	:	L grower at	Lauraniliele	1 103	
beuzytauitius:		. \/	[Oxabilide		•
Diplocuylamice	54	1) o.A. tombuilt	1 110	i.
My)hyhliphenyl-	•		1 p	1 (4)	1
l annur		.952	Diplo nyturea		:
Phenyl B-naphthyl-	14:	•	🗄 Triplenyl guantaine	ei,	:
Piperieliue	1 1000	1000	; (p. 100)		•
Piperidius Couius	ì	((0)	a. Averuaplithalide .		
		1	β· ,, .	1,97	i
Bass (urriary)	1	1	1	1	1
Dimethykaniling (p	•		Aminoacids	1	•
150)		1.07.1	II ippurie and		
j Divebykaniline		·) :	Prizacid	her out	4
Dimstryl & tolubliu	3	- E 3	Authennilie acid).]J	1
a-Picoline	1	1) Million and and the		1
a d'italitie	1	i (59)	Nily venipounds	· ·	210
Quinotine (resso).		- 199 - 199	Nirobenzene (p. 14:		1 2 10
Suvipyrine	ш;		(p. 154)	ربرد .	1
The all doubs					

INSOCORTE SUBSTANCES. (Containing C, 11, and N or C, 11, O, and N.)

	Melting- point.	Boiling- point.		Mehing. point.	Boiling. point.
Nitro-compownds (con- tinued). Trinitrobenzeue . o.Nitrotolueue . /// r-o-4-Diulirotoluene a.Nitrounphthaleue	122 	223 230 238	Nitroso-compounds- p-Nitrosodimethyl- aniliue (p. 1571 . p-Nitrosodiethyl- auiliue . Nitroso-B-uxpluthol	85 S4 I(4)	
 Nitrapetaulilie p. , (µ 153) Nitrapetaulilie p. , (µ 153) Nitrapetauls, Alde- bydas aud Acids – o-Nitrapetaul(p. 183) m. , (p. 183) Triuitrophenol (p. 	78 207 45 96		Alby Nitrites and Nitrates— Fabyl utrite , nitrate Amyl utrite (p. 69) ,, uitrate		тб 96 93 147
185). Nitroauisole M.Nitrobeuzalde- hyde	58		Azo- and Azo.cy-com- pounds- Azoxybenzene Ip.		
o-Nitrobeuzoic acit	เมื่อ	-	143)	16	
(p. 200)	. 141	-	Azohenzene Ip. 145) Hydrazobenzene (ji	63	
p-Nitrobenzoic acit		-	146)	125	—
1+2-4+Hinitrobenzoic acid 1+3-5-Hinitrobenzoic	r79	-	Diazoanninolterizene (p. 171). Aminoazohenzene	98	
mil	205	-	(p. 172)	197	_

INSOLUBLE SUBSTANCES (continued).

3. Contains Halogen.—Halogen compounds may be *alkyl*, *alkylene, aryl* or *acid hulides* or *halogen arids* (e.g., ethyl bromide, ethylene hromide, bromobenzene, benzoyl chloride, or chlorobenzoic acid).

Alkyl, Alkylene and Aryl Halidex are usually liquids or solids specifically heavier than water and with a sweet penetrating smell, or if aromatic compounds substituted in the side-chain, they have a sharp penetrating smell and attack the eyes. They are for the most part colourless, but the bronine and iodine compounds usually acquire a brown colour on standing. Iodoform is naturally yellow. In the case of alkyl and alkylene halides and aromatic compounds substituted in the side-chain, alcoholic silver nitrate will, on warming, yield silver halide. Strong methyl-alcoholic potash will, with the same compounds, produce olefines and acetylenes (p. 64). The experiment should be tried with the apparatus Fig. 86, and the gas collected and tested. Aromatic compounds substituted in the nucleus are not, as a rule, acted on hy these reagents unless nirro-groups are also present; many of these react with magnesium in presence of dry ether (p. 206).

INSOLUBLE SUBSTANCES.

(Containing C. 11 and halogens or C. 11, O and halogens.)

	Meltion Poin).			Meltine point.	
Allert, Allerlene, sont			Allyl, Allelow, and		i
Aryl Undister			Arve Walldes		
4 Mather is the q.			Louinno-D		
681		4:	• Dilaonoleuseue .		· · · · .
Ethyl branide (p.			A Dila onto lonzaror		
-,))		5 - S	or Chloroteeluytee		1.1
Philipholole		21	1		3.00
" Popylehlavide .		41	/		(P.+
brouide		20 I	allowooding .	1	N .
i , iodide a		100			 ()
i suborishe .		10	/•(p. (cg)	1 V I	2° 4
, broutth		· · · · · · · · · · · · · · · · · · ·	«Միհստագինիս։		
i i vilite		5.e (how	;)	(1 6 •)
/ n-tarytybhanle.		77	/I-Chhomaphtha-		
, Lroutide .		D 1 11 1	I Delye	, ,	·••• ; ;
i-didb A , bloridb .		- US - 1	e Boowomphilis	,	
51.00.0	l	6 -1	/ len /l-fasm-n.phtlas	í l	
. bronide			I I I I I I I I I I I I I I I I I I I		i
i slite		25	10000		
ZAuvy ¹ Auvy		1	1 Section		
i brouviele	~	1999 y	Triv blorophenol .		
a iother			Tyila an a de bal		
AllyI broutiels		21 , 191			
Methylese blank		44	I but I they blog		
boanide			A out blaidquy	· ·	
Pubylene oblatide		- 4 - 1	Brookly to the set		
1 bulg lobus					
Ediylene bronide			1. 1. 66		
(p. 02)		e e i	- + leber brozie		
Ethylideus bromble		()	144-		
Chloro Jocar (p. 7.)	1	61	144- 1- (p. 16)	11 114	
Памиобоги	- 1	C ₁ L	or Brounderry	- 117	
Indofaru) 64		104 . 1p. ***c1		
Carbon to tree laborate	i i	76.	/- ·· ··	2.4	
Equip chlotiche (p.	i				
່ງ ເງົາ)		176	Esters		
Benzil .			Metbyl >hlorofarm		
Penzorrichloride		- 21	a),•••••••) :	21
Chbrobenzeue		1,2	Merbyl diorace) and	1 1	6.99
Bromobenzen@(n. 1.po)		157	bround reason		(j)
lodobeuzyur	1	163	Ethylyhlorolounay		61
o-Dichlorabeuzaus.	· · · · · · · · · · · · · · · · · · ·	17.0	, theoryare		21 Ì
		12.1	bounderGity		τ.0

Acid Chloridex and Rromidex are also specifically heavier than water, but reveal their presence by funding in moist

342

.....

air. They are decomposed by water more or less rapidly, and give the corresponding acid and hydrochloric acid, which may be tested for. They are also acted on rapidly by strong announa, and give the anide, the melting-point of which may be ascertained (p. 209).

Halogen Arids and *Exterx*.—Most of the insoluble halogen acids belong to the aromatic series, and have a distinctive melting-point. For further confirmation, they may be converted into the acid chloride and amide. Insoluble esters containing halogens may belong to both series, and the acid and alcohol must then be separated and separately investigated.

INSOLUBLE SUBSTANCES.

(Containing C. II, and S or C. II, O. S. and N.)

	hing. inn.	loilín s . Iwitt)	· · · · · · · · · · · · · · · · · · ·	Melting- point.	Boiling- point.
MANANA MAN ulphide Benzyl	۹۰٬۰۰۰)	цо	<i>Thiorymmetes</i> AllyDhiorymute , Phenyl – ,	_	ŧsŧ
Salphonic Aside Solphonomic wid the Salphanilie wid the			(p. 160) Thisustides		233
Usi Naplithonis acid If Naplitytanius Salphonis acid	 		Thiocychauide (p. 128) Thiocychauilide (p.	175	-
n Naphchytaniov si ulpbouh acht. Ravid	••		59) Salflana mides— licuzenesulphon-	151	}
G ,	·		່ ເພາະເມຣິແມງແວນ- ເພາະເປຣ (ງ). 179) ໄລ້ອາເຂຍນອອກໄປເປັນແຜນ-	150	-
Abilo Culphate . Jobyl	-	187 193	ենհ։ (լ է 17 դ). .		i -

Mixtures. A preliminary investigation carried out as described on p. 3.22 will determine roughly if the substance is a mixture. Before proceeding to identify the substances present, it is essential that they should first be separated. This may be a long and difficult operation, but the following methods may lead to the desired result.

If the sale time cannot be satisfactorily separated hy fractional

distillation (if a liquid) or by crystallisation (if a solid), shake with caustic soda solution. This will dissolve the acid or phenol, and the insoluble constituent may be removed mechanically or, if volatile, by distillation in steam, by extraction with ether or, if solid, by filtration.

Acid and Phenol, if present together, may be separated by adding sodium bicarbonate in excess and extracting with ether, or by dissolving in caustic soda solution, saturating with carbon clioxide and then extracting with ether. The ether extracts the phenol, which is insoluble in sodium carbonate, leaving the acid.

Ester and *Hydrocarbon* may be separated by hydrolysis, which decomposes the ester, but not the hydrocarbon.

Paraffin and Aromatic Hydrocarbon may be separated by the action of fuming sulphuric acid, which forms the sulphonic acid with the aromatic hydrocarbon. The product is poured into water. The sulphonic acid dissolves readily in water, whereas the paraffin is insoluble.

Amine or Base may be separated from the majority of insoluble organic substances by shaking it with dilute hydrochloric acid, with which it forms the soluble hydrochloride.

Aldehyde or Ketone may be separated from the other constituents by shaking the liquid, which should be free from water, with a saturated solution of sodium bisulphite, and decanting or filtering the liquid residue. If the liquid is soluble in water, like ethyl alcohol, it may precipitate the bisulphite of sodium. This is prevented by adding a little ether before introducing the hisulphite into the liquid.

In separating two liquids in a test-tube, for example, an ethereal from an aqueous solution, either the ether may be decanted or it may be desirable to withdraw the lower aqueous layer. This is done by sucking the liquid into a small pipette furnished with a mouth-piece of rubber tubing, which may be nipped when the requisite quantity is removed. The pipette is then withdrawn, keeping the rubber tube tightly closed, and the liquid transferred to another test-tube. It is often advisable to adopt this method previous to decanting the top layer, which is much more effectively separated from a small than from a large quantity of the aqueous layer.

I.-TABLE OF THE ATOMIC WEIGHTS OF THE ELEMENTS.

0 = 16.

Element.	Synibol.	Atomic I Weigh(.	F. leineit.	Symbol.	Atonuc Weight.
Aluminium) Al.]	27°r	NeoIL	Ne.	20
Antimony	Sb.	120 2 1	Nickel	Ni.	38.7
Argou	Ar.	30 0	Niobinu	Nb.	94
Arsenic	As.	75	Nitrogeu	N.	14'01
Barisini	Ea.	137 4	Osminan	O.a	101
Beryllium	Be.	91	Oxygen	0.	16
Bismuth	Bi. 1	208	Palladium	Pd.	606'5
Borou	В. 1	14	Phosphores	P.	1 31
Bromine	Br.	79.96	Platitum	Pt.	194.8
Cadmium	Čd.	112.4	Potassium	K.	39.12
Caesiunt .	Čs.	133	Radiunt	ka.	225
Calcium .	Ča.	40'1	khodiunt.	Rh.	603
Carbou	C.	12	Rubidina	Rb.	85.5
Ceritury	Če.	140'25	Ruthenium	Ra.	101.7
Chlorine	ČÎ.	35 45 1	Scandium	Sc.	44.1
Chroinium	Čr.	52'1 "	Seleniuni	Se.	79'*
Cobalt	Č.	59	Silicou	Si.	::8.4
Copper	Ču.	63.6	Silver	Ag.	(07 93
Fluorine	F.	19 I	Sodian	N.«.	23.05
Galliyur	- G	. 70 il	Stroutium	Sr.	87.6
Gernianium	Ge.	72.5	Salphar	S.	2 06
Gold	Au.	(97	Taualaa	T're.	181
Helivan	Ife.	40	l'elluritate	Te.	>27 6
Hydrogen	н.	2001	Thallium	'ri.	204.1
Indiana	l III.	115)	Thorium	Th.	2/# 3
lodine	Ι.	120.97	Tiu	Su.	110
Iridian	Ir.	193	ไว้แลเม่ยกเ	Ti.	48.1
1roll	Fe.	55'9	Thugsten	W.	124
Lauthausun) In.	138.9	Uraning	u.	238.2
	Pb.	306.0	Vanadium	V.	51 =
Krypton	Kr.	81.9 4	Хенон	X.	128
Lichiyuu	Li.	7.03	Vyterbian	Vb.	173
Maguesium	Mg.	24 50	Yztrium	<u> </u>	29
Manganese	Mu.	55 6	Zinc	ZIL	65.4
Mercury	Hg.	200	Zircouluu	Zr.	90.6
Molybdenunt		06		1	1

	í	Tension.		Tension.		Tension.
$\begin{array}{cccccccccccccccccccccccccccccccccccc$	ס פיז סמידימ אין ספי פיז פאלי מיז יו כיס פיז סמידיני אין ספי פיז ספידיג יו ס ס	2: 54 5: 54 5: 66 5: 66 5: 72 7: 72 7: 72 1: 324 5: 899 9: 50 9: 50 9: 50 1: 72 1: 72	· · · · · · · · · · · · · · · · · · · ·	1 eriston. 1 i 137 283 3356 430 595 555 1305 505 1307 884 9066 1038 10	2 17'1 '2 '3'4 '5'0 '7'3' '9'0 ' ' '3' '1'4 '5'0 '7'3' '9'0 ' ' '3' '4 '5'0 '7'3' '9'0 ' ' '3' '4 '5'0 ' '3' '3' 19'0 ' ' '2' '3' '4 '5'0 ' '3' '3' '1'4 '5'0 ' '3' '0' '3' '4 '5'0 ' '3' '3' '4 '5'0 ' '3' '3' '4 '5'0 ' '3' '3'	L L 1 395 - 1 4 50 - 575 - 575 - 575 - 575 - 576 - 763 - 356 - 763 - 356 - 356 - 356 - 356 - 357 - 447 - 524 - 539 - 147 - 524 - 517 - 575 -

VAPOUR TENSION OF WATER FROM 5° TO 20°.

APPENDIX

t	BokOtt. ⊪ott₂a.	40KOH. 100H ₂ O.	49KOH. 100H <u>-</u> 0.
—	. 	· ··· · · · · · · · · · · · · · · · ·	
•••••	7 31	6.50	5'62
••*•;	7.50	6.72	<u>້</u> 5*ິ5ເ
<***	7	6.95	6'01
1.7	8° 19	7.28	6.29
- i	5-91	7'47	6.40
er 5	\$*ô3	7'67	6.6.
C 5	S-02	7 (1)	6.86
1.5	0.55	8.19	7'00
13215	9.40	8.44	7:30
4'5	9.8	5'74	7.20
isti a	10*#5	0,11	7.38
N	10' 35	9:20	7'96
0	1.12	0.02	9.33
1. 25	11.47	9.85	8.52
.7	11.54	10.00	8.88
7	าเษ	10°5l)	9'17
(1) (i)	เษาต์	10.93	i 9'47
N*5	İ ι το	11/29	9.28
	1 1994	11.05	10.00
uig	13.41	(1'9)	10'13
	2503	12:40	10.16
	L[1] IS	12 59	j Lo*91

VACUUR TENSION OF CAUSTIC POTASIL SULPTIONS FROM 10°-20°.

347

II.-TABLE OF SPECIFIC CRAVITY AND PERCENTAGE OF SPELPHUBIC ACID IN AQUEODS SOLUTION. (Kolle.)

Degree∓ Beannté.	Sb. gr. $d = r_5/0.$	too parts by rreight contain H ₂ SO ₄ .	Degrees Beanuc.	sp. gr. d = 15/0.	100 parts 43 weight contain HySQ4.
E 2 3 4 5 6 7 5 9 LU E 2 13 4 1 13 4 5 10 17 1 9 20 1 20 1 20 1 20 1 20 1 20 1 20 1	L'007 L'014 F'029 L'037 F'045 C'030 F'045 C'030 F'045 C'030 F'045 F'037 F'045 F'037 F'037 F'037 F'037 F'037 F'037 F'134 L'142 F'134 F'135 F'135 F'135 F'135 F'135 F'135 F'135 F'135 F'135 F'135 F'135	(195 219 219 219 25 29 20 20 20 20 20 20 20 20 20 20 20 20 20	34 35 30 37 39 41 41 44 46 43 49 51 35 50 50 50 50 60 60 63 4	L'908 L'900 L'900 L'337 L'337 L'337 L'345 L'337 L'340 L'345	40'7 41'6 41'4 41'4 41'4 41'4 40'9 40'9 40'9 55'0 55'9
32 33	1°255 r°297	37°4 38°5	65 60	1.81 1.81	89.7 100

Sp. gr. at 15° compared with water at $0^\circ \Rightarrow 1$.

2
70
PE
ž
Ð
Ż
1

1

ŧ

1

į

IL-Тараля пре Spreipic Cravity And Placestage of H₂SO₄ in Concentration Sulphund Active (Lunge and Nucl.)

~
~
22
••
÷
2
_
ű,
2.
ъ.
N
- Š
×.
×.
היינויקאמ
<u>e</u>
£
~
• X
~
ч.
with
~
-
S
2
ົ
÷.
× .
<u>~</u>
5
~
÷.
-
U

fligter	Per ceat. H ₂ SO ₁ -
1 323 1 323 1 323 1 323 1 323 1 323 1 323 1 335 1 35 1 35 1 35 1 35 1 35 1 35 1	d > 15/4.
	$\frac{S_{12}}{d} = \frac{S_{12}}{S_{12}}$
30 5 5 5 5 5 5 5 5 5 5 5 5 5 5 5 5 5 5 5	Sli. gr.

IV. - TARAR OF SPECIFIC FRAVIEV AND PERCENTAGE OF NITURE ACO IN Aquants Smorton. (Kollec)

Sp. (9. at 15 compared with mater at $\sigma = 1$.

•		
1.4.7 2.4.1 2.4.7		S1. er. 1175 -
3850.	anaðásá er	Percentage HNO ₃ ,
1.17		Sp. gr. at r3 .
22.5 22.5	\$\$\$\$\$\$\$ \$ \$\$\$\$\$ \$\$\$\$\$ \$ \$\$ \$ \$\$\$ \$\$\$\$\$\$ \$ \$\$ \$ \$\$ \$ \$ \$	Percentage HNO2.
1 '297 1 '297		Sp. gr. at 15.
831	2 2 2 2 2 2 2 2 2 2 2 2 2 2 2 2 2 2 2	Perceillage HNO ₂ .
1.45		Sp. gr. at 15.
12		Percentage HNO2.

i

1997 1997 1997 1997 1997 1997 1997 1997	Sp. gr. 21 150.
「 で、 、 、 、 、 、 、 、 、 、 、 、 、 、	Perceutage HCl.
1.052 1.022 1.022 1.022 1.022 1.022 1.022	Sp. gr. a1 15
2 2 2 2 2 3 5 5 5 5 5 5 5 5 5 5 5 5 5 5	Percetutage HCl.
1755 1755 1755 1755 1755 1755 1755 1755	Sp. gr. at 15.
5 5 5 5 5 5 5 5 5 5 5 5 5 5 5 5 5 5 5	Percentage HCl.
1.2.5 1.2.1	Sp. gr. at 15'.
ది సి. కి పై సినిచి ది సి. కి పై సినిచి చి చి తి లే లే లే లే లే	Perceiuage HCl.

V.—Тайджар Specific Gravery and Percentance of Hydrochianic Action Management Action (N. Apublick Solution).

VL-TABLE OF SPECIFIC GRACITY AND PERCENTAGE OF CAUSTIC POTASILIN Aquienus Solution.

	Sp. gr. ດາ (5 .
83 55 40 4 7 8 3 8 4 50 4 1 6 4	Percentage of KOH.
	Sp. gr. at 15
	Percentage of KOH.
575 575 575 575 575 575 575 575 575 575	Sp. gr. at r5'.
\$2858585854545458588	Perceutage of KOH.
7.754 7.754 7.754 7.755 7.755 7.755 7.755 7.755 7.755 7.755 7.755 7.755 7.755 7.755 7.755 7.755 7.755 7.755 7.5557 7.5557 7.5557 7.5557 7.5557 7.55577 7.55577 7.555777 7.5557777 7.55577777777	Sp. gr. at 15-
	Perceiutage of KOH.

-

APPENDIX

1

VII. - TATALE OF SPECIFIC GRAVITY AND PERCENTINGE OF CAUSTIC SODA IN Autopius Soluthade

•		· · · · · · · · · · · · · · · · · · ·	····•
			Sp. gr. al 13 .
\$-7 F.G	40516axva		Perceiuage of NaOH.
1,302 1,324 1,305			Sp. 9r. at 15.
8.8 X X	1448 20 3.8 E	28283	Percentage of NaOH.
1,220 1,210 1,220	1 428 1 4257	1.415	Sp. gr. at 15'.
ទួងខ្	83 85 85 8 5 8	235564	Perceiuage of NaOH.
1.726 1.737 1.748	1.654 1.654 1.654 1.654 1.705	1.19.1	Sp. gr. at 15.
70 68	3834235283	5555555	Percentage of NaOH.

VIII.-TAMLE OF SPECIFIC CRAVITY AND DERCENTAGE OF AMMONIA IN Aquinus Solution.

Sp. gr. at 14" we spectral with realer at 14" = 1.

ft?%?ny£	Sp. 77.
237798 <u>7</u> 88	Percentage of NH ₁₀
પુંચ કે છે. પુંચ કે છે. પુંચ કે છે. પુંચ કે છે. બુલ કે છે.	Sp. gr.
1288418895	Percentage of NH ₃ .
994 994 994 955 955 955	Sp. gr.
5=5245578	Percentage of NH ₂ .
995 995 995	Sp. gr.
00 VQ N4(2(1)	Perceutage of NH ₃ .

INDEX

А

Acctaldeliyde, 64 AceCanade, 77 Accumiliste, 151 Avetic acid, 74 Acetic autodrole, 76 Acutic ether, \$1 Arecupunbrongaride, 80 Acctoaccetic ester, 81 Acetone, 69 Accontinite, 79 Acetuplitumie, aro Acerophenancoxime, 213 Acemphanouesemicarbazone, 202 Acetoxime, 7 Averyl chloride, 74 Acceptene, 64 Asetyl method (Ferkin), 222 Armileiu, 93 Aluphols 49 Aldeliyde-aminonia, 66 Alizariu, 227 Alloxan, cro Alloxantin, 120 Allyl abaloit, tog Aluminium-mercury couple, 213 Authorscetic sold, yo Attitu azobenzene, 172 m-Aminobenzoic acid, 200 Amimplicusl, 146 Ammoniasul cuprous clibride, 64 Aruyt alcohol, 69 Auryt nivrice, 69 Atuline, 13**9** Auisole, 181 Austimization, 225 Anthraquinone, 225 Anthraquinone β -monosulphonale of Auschütz themometer, 59 sodanu, 226 Antifebrio, 151 Anneudix, 214 Azobeuzeun, 145 Azoxyleuzeite, 143

B

Ficekonana freezing-point actuaratus, 33 bolling-point appartus, 38 thermoueler, 74 Beckonana's reaction, 212 Benzalatiline, 197 Denzalatiline, 197 Denzalatiline, 196 Igenzalatilyde, 196 Igenzalatilyde, 266

COHEN'S ADV, P. O. C.

a-licuzaldoxinie, 197 β-Benzaddoxine, 197 Benzamide, 209 Benzene, 136, 162 Benzeue eyliyl sulphonate, 179 Benzeue plienyl sulphorene, 170 Beuzene sulpliouxniide, 179 Beuzene sulphonanilide, 179 Benzene aulphonic acid, 177 Eeuzene sulphonic chloride, 178 Deuzitline, 118 Benzil, 203 Leuzilie acid, 203 leuzoic acid, 199 L'enzeic ester, 200 Benzoitt, 202 Benzoyt chiloride, 208 Benzyl alcohol, 195, 197 Benzyl alcohol, 195, 197 Benzyl ekloride, 194 Bisilinzoncette acid, 96 Bitter almoud oil, 190 Biurel, 127 Poiling-point method, 37 determination of, 58 correction for, 59 p-Broinacetanilide, 152 Brouncetic acid, 89 I2rouncetyl bromide, 89 Bromobenzene, 140 m.Brouohenzoic acid, 201 In mocresol, 165 p-Breunotolineue, 167 Butyric acid, 99

С

Caffeidue, 131 Carbanide, 126 Carbanide, 126 Carbanide, 127 Carbolic acid, 179 Carbolic acid, 179 Carbolic acid, 179 Carbol, qualitative analysis r Chubrolysica, 217 Chiprophylica, 217 P-Chiprophylica, 218 Chiprophylica, 218 Chiprophylica, 218 Chiprophylica, 218 Chiprophylica, 218 Chiprophylica, 225

A

Citrica acid, 124 Claisen flask, 85 Claisen flask, 85 Claisen's reaction, 272 Combustion furnace, 4 Combustion, 4 carbon and hydrogen, 4 nitrogen compounds, 13 substances containing nitrogen, r3 substances containing nitrogen, r3 volatile and hygroscopic substances, ti Correction for boiling-point, 59 Creatine, 132 %-Cresol, 04 Cryoscopic method, 32 Crystallisation, 52 Cuprous chloride, 166

D

Cyclohexanol, r81

Depressimeter, 37 Determination of boiling-point, 58 freezing-point, 33 melting-point, 72 rotatory power, 116 specific gravity, 56 Dextrose, :33 Diazoacetic ester, 94 Diazoaminobenzene, 171 Diazobenzene perhromide, 162 Diazobenzene sulphate, 161 Diazobeuzolimide, 232 Dichlorhydrin, 112 Diethyl malonate, 96 Diethyl tartrate, 115 Dihydroxysuccinic acid, 114 Dimethylaniline, 156 Dimethyl oxalate, 101 Dimethyl øphenylenediamine, 177 Dinaphthol, 220 m. Dinitrobenzene, 154 Diphenylhydrazine, 146 Diphenylmethane, 213 Diphenylthiourea, 159 Distillation in steam, 107 in vacuo, 84, 94 Drying apparatus, 4

E

F bullioscopic method, 37 Electrolytic reduction, oxalic acid, 102 nitrobenzene, r44, 145 Eosin, 187 Epichlorhydrin, 17 Estimation of carbon and hydrogen, 4 halogens, 22 nitrogen, 13 sulphur, 28 Ether, 59 commercial, 61 Ethyl acetate, 87 Ethyl acetate, 87 Ethyl alcohol, 49 Ethyl benzoate, 209 Ftilyl benzide, 54 Ethyl benzide, 54 Ethyl ether, 59 Ethyl ether, 59 Ethyl malonate, 96 Ethyl malonate, 96 Ethyl malonate, 96 Ethyl malonate, 96 Ethyl tartrate, 115 rotatiou of, 120 *Erkonan* depressimeter, 37

F

Filter-pump. 44 Filtration through cloth, 131 under reduced pressure, 43 with flued filter, 53 *Fischer's* ester method, 133 Fluerescein, 183 Formic acid, 106 Fractional distillation, 136 Fractional distillation, 137 Freezing-point method, 32 *Frieddi-Crafts'* reaction, 270 Furnace, combustion, 4 (ube, 23) Fusel oil, 69

G

Gattermann's furnace, 24 diazo-reaction, 167 Gelatine, hydrolysis of, 93 Głucose, 135 Głyceric acid, 100 Głycerol, 106 Głycine, 90 Głycocoli, 90 ester hydrochloride, 92 Głycolic acid, 102 Głycolic acid, 102 Grape-sugar, 135

н

Halogeus, qualitative determination, 3 quantitative Heating under pressure, 78 32 Hexahydrophenol, 184 Helianthin, 151 Hempel fractionating column, 137 Hofmann's bottles. 30 Hot-water funuel, 53 Hydrazobenzene, 146 Hydriodic acid, 113 Hydrobenzamide, 596 Hydrobromic acid, 140 Hydrochloric acid gas, 93 Hydrocinnamic acid, 204 Hydrogen, qualitative determination, r quantitative 1.

35

354

I

todobeuzane, 163 2adeforut reaction, 50 1pdoszaducen, 164 A-ludotolucue, 168 Isatiu, 229 Ixopropyl iodide, 110

К

Kjeldahl's method, 2)

ι.

Laurent's columnetr, 166 Lenging, 131 Liebernand's uitraso reaction, 159

М

Malachios grosu sus Malie acid, 112 Madonic ester, 9) Mauleli, will, 205 Melting-point determination, 72 Missiconic and, 125 Mempartaria mol, 124 Methoxyl usethoal (Zeised), 220 Methyl actao, 31 Methyl alcohol, 47 Methyl alcoholic potash, 57 Methylaudue hydrochloride, 80 Methylan el spirit, purilication of, 48 Methyl yanule, 70 Mentryleneaution-accetonitrile, ya Methyl iodide, 68 Methyl orauge, 176 Methyl oxalate, tou Medryl phenate, Oh Methyl pulassium sulphans, 5-Molecular rotation, ray Mulecular weight vapour density, 29 freezing-point,) (boiling-point, 14 organie avids 41 organic bases, 40 Molisch's relation, 1 16 Monobromazeth: avid, 69 Mnaochlaracetic sold, 37 Monschladystrin, r.t Momentale, Eag

Ν

Naphthaleue, 216 Naplulialeue picrale, 217 Naplithalene sulphonaye of softium, 218 B.Nephthul, 219 Naphthol yellow, 224 B-N aphiliy! acetate, 222 B-Naphthyl methyl ether, 220 p-Nuracetauilide, 153 m.Nuravilie, 154 Mitrauiline, 153 Nitric acid (fuming), 22 Nitroheuzene, 142 W-Nitrobenzoic acid, 200 Nitrogen, qualitative estimation, 2 qualuitative estimation, 13 Nitrophenol, 183 Nitrosohenzene, 146 p-Nitrosodimethylaniline, 157 Nitrosophenol, 159

0

Organic analysis, 1 Oxadic acid, 100 Oxadide, 102 Oxaddiradolate of sodium, 226

Р

Palmitic acid, 104 Palin vil, 104 Paraldehyde, 67 Pararosaulline, 215 Perkin's acetyl meylud 222 Perkin's pykuqueter, 57 Phenol, 179 Phenophithalein, 186 Phenylacetanide, 151 Phenylacrylic pell, 204 Phenyl branide, 140 #+Phenylenedinonine, 155 A-Plienyleuediamine, 173 Phenyl isonyauate, 160 Pheuylliyilraziue, 173 Phenylliydroxylamine, 148 Phenyl mustard oil, 160 Phenyl methyl carlinol, 206 Plienyl methyl ether, 181 Planyl methyl kerone, 210 Phenyl methyl pyrazolorte, 175 Phenyl methyl prinzolecarboxylic acid, 232 Phenylpropingic acid, 204 theuylducearbinide, 66 Plieuylthiogrethane, 160 Phosphorus, qualitative analysis, 3 Platialic acid, 117 Pierie acid, 135 Iticia & Schiff's neetlod, 27 Polariuseter, 116 Potash apparatus, 4

Potassium beitzene sulphonate, 177 Potassium ethyl sulphale, 50 Protassium methyl sulphale, 50 Preparations, general remarks, 47 Pressure (11be, glasz, 24, 78 metal, 337 Purification of ether, 60 methylated spirit, 43 Pykuometer, 57 Pyruvic acid, 134

Q

Quantitative estimation of carbon and hydrogeu, 4 halogeu, 22 nitrogeu, 13 sulphur, 28 Quinine sulphace 25r Quinol, 193 Quinolue, 230 Quinolue, 722 Quinouexime, 159

R

Racemic acid, 122 resolution of, 123 Ring-burner, 708 Rotation of ethyl tartrate, 120 tartaric acid, 120

s

Salicylaldehyde, 188 Salicylic acid, 190 Sandinger, 5 reaction, 165, 167 Saponficatiou of el hyl acetate, 82 palm oil, 104 Schiff's azotometer, 14 reaction, 67 Schotten-Baumanu's reaction, 209 Sealed tube furnace, 23 Sealed tubes, 24 Sodium bisulphite, 67 knife, 67 press, 61 Specific gravity determination, 56 Specific gravity determination, 55 Specific ortatiou, 139 Spirits of wine, purification of, 49 Sprengel', pykuomet, 57 Succinic acid, 175 Subphanilic acid, 175

Tartaric acid, 114 Terephthalic acid, 171 Tetrabroniocresol, 165 Thiocarbamide, 128 Thiocarbanilamide, 159 Thiocarbanilide, 159 Thiourea, 128 p-Tolyl bromide, 167 /- Tolyl chloride, 165 p-Tolyl cyanide, r69 Tolyliodochloride, 169 Toluene from toluidine, 163 ≁Toluic acid, 170 Tribromopheuol, 180 Trichloracetic acid, 99 Trimethylxauhiue, 13r Trinitrophenol, 185 Triphenylguanidine, 160 Triphenylmethane, 2.4 Tschugaeff's hydroxyl method, 223 Tube furnace, 23 Tyrosine, 133

U

Ulimann's reaction, 180 Urea, 126 Uric acid, 128

v

Vacuum-desiccator, 45 Vacuum distillation, 84, 94 Vapour density method. 29 *Victor-Meyer* Apparatus, 29 *Vigreux's* fractionatiug column, 137

١Ŵ

Water-jet aspirator, 44 Water turbine, 91

Y

Young and Thomas fractionating column 137 Z

THE END LIBRARY CLAY AND SONS, LTD., BREAD ST. HILL, E.C., AND BONGAY, SUFFOLN

3

356

Τ